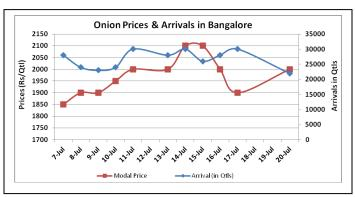
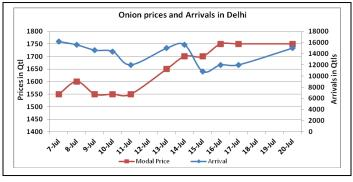
Onion Fundamentals:

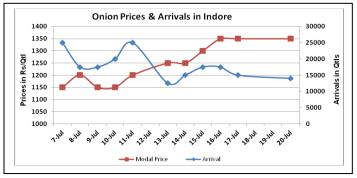
- In Delhi, modal onion prices are expected to be in the range of Rs 1300 to Rs 2200/ quintal due to slow release of onion in expectation of higher prices ahead.
- In Karnataka, kharif sowing is in progress. As on 6.07.2015 56249 hectares of area is sown from a targeted area of 120240 hectares. Maximum sowing is done in Dharwad district, so far 30083 hectares of area is sown.
- In Andhra Pradesh, Kurnool district contribute approximately 70% to total production in State. So far 4877 hectares of area is sown from targeted area of 18681 hectares.
- In Karnataka, onion is arriving in market from local region and Maharashtra region which are contributing approximately 30% and 70% respectively.

Onion wholesale Prices & Arrivals in Producing & Consumption Centers









(Source: AGRIWATCH)

Note: The above graph is made on data collected by Agriwatch through private sources because Agmarknet data are not consistent and lots of gaps in reporting.

Onion Prices & Arrivals in Major Mandis as on 20. July. 2015

Mandis	Nashik	Lasalgaon	Pimpalgaon	Niphad	Pune	Indore	Delhi	Bangalore
Price (Rs/Qtl)	2000-2400	2000-2400	2000-2500	1100-2500	2000-2500	500-2200	1300-2200	1600-2400
Arrivals (Qtl)	800	7000	10000	15600	7500	14000	15000	22000

Onion Prices & Arrivals in Major Mandis as on 17. July. 2015

	Mandis	Nashik	Lasalgaon	Pimpalgaon	Niphad	Pune	Indore	Delhi	Bangalore
Pri	ice (Rs/Qtl)	2000-2400	1700-2150	1400-2000	Closed	1800-2400	500-2200	1300-2200	1500-2300
Arı	rivals (Qtl)	500	8000	13750	Closed	8250	15000	12000	30000

(Source: AGRIWATCH)





(Source: Consumer Affairs)

Onion Prices in major markets - Wholesale vs. Retail as on 20 July 2015

ONION-Wholesale and Retail Prices					
Contro	Wholesale Prices (Rs./Qtl)	Retail Prices (Rs./Qtl) 20-July-15			
Centre	20-July-15				
DELHI	1525	3700			
LUCKNOW	NR	NR			
AHMEDABAD	NR	NR			
BHOPAL	2000	2200			
MUMBAI	1900	2700			
JAIPUR	1000	1700			
BHUBANESHWAR	2200	2600			
KOLKATA	2300	3000			
HYDERABAD	2400	2500			
BENGALURU	2600	2800			
TRIVANDRUM*	5300	5600			
CHENNAI#	2300	3000			

^{*}Small variety, # larger variety

Disclaimer

The information contained in this document has been compiled by Agriwatch from sources believed to be reliable, such as NHB, Agmarknet, etc. and directly from traders in mandis. However, users of this data are requested to use the information with due caution and crosscheck with other sources. This document is not, and should not be construed as an offer to sell or buy any commodities. This document may not be reproduced, distributed or published without the express consent of SFAC

