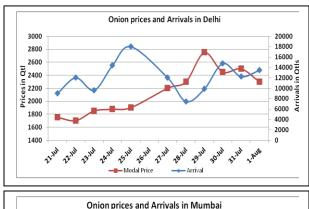
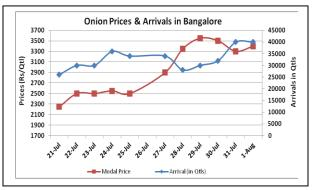
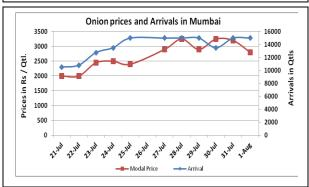
Onion Fundamentals:

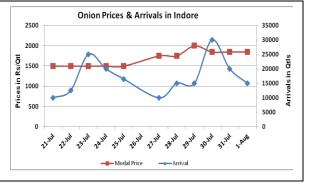
- NAFED has floated a tender to import approximately 10000 tons of onion to stabilize the rising onion prices in domestic market.
- In Lasalgaon market during the week period prices touched a level of Rs 3700/ quintal on higher side amid lower arrivals due to a festival occasion. Correction in prices was seen with increase in arrivals and modal prices are trading approximately Rs 2800/ quintal.
- In Bangalore, Onion is arriving in market from local region and Maharashtra region which are contributing approximately 50% each to the total arrival.
- Smaller quantity of fresh onion from Karnataka and A.P has already started arriving in market. Prices are expected to put a slight cap once arrivals starts full fledge.

Onion wholesale Prices & Arrivals in Producing & Consumption Centers









(Source: AGRIWATCH)

Note: The above graph is made on data collected by Agriwatch through private sources because Agmarknet data are not consistent and lots of gaps in reporting.

Onion Prices & Arrivals in Major Mandis as on 1.Aug.2015

Mandis	Nashik	Lasalgaon	Pimpalgaon	Niphad	Pune	Indore	Delhi	Bangalore
Price (Rs/Qtl)	3000-3500	Closed	Closed	1500-3200	Closed	500-3200	1500-3100	3000-3800
Arrivals (Qtl)	700	Closed	Closed	12000	Closed	15000	13440	40000

Onion Prices & Arrivals in Major Mandis as on 31.July.2015

Mandis	Nashik	Lasalgaon	Pimpalgaon	Niphad	Pune	Indore	Delhi	Bangalore
Price (Rs/Qtl)	3000-3500	3000-3500	2800-3500	Closed	3200-3700	500-3200	1700-3300	2800-3800
Arrivals (Qtl)	600	8000	5000	Closed	15000	20000	12240	40000

(Source: AGRIWATCH)





Market Intelligence System

Daily Onion Report 3 Aug 2015

Wholesale and Retail Prices in Major Markets:

Wholesale Prices											Retail Prices
Prices in Rs/Quintal	1.Aug.2015#			31.July.2015#			Agmarknet 31.July.2015*			Consumer Affairs 31 st July	Consu mer Affairs 31 st July
Market	Min. Price	Max. Price	Modal Price	Min. Price	Max. Price	Modal Price	Min. Price	Max. Price	Modal Price		-
Delhi	1500	3100	2300	1700	3300	2500	1125	3250	2478	2188	4500
Lasalgaon	Closed	Closed	Closed	3000	3500	3250	-	-	-	NA	NA
Pimpalgaon	Closed	Closed	Closed	2800	3500	3150	-	-	-	NA	NA
Pune	Closed	Closed	Closed	3200	3700	3450	1500	3700	3600	NA	NA
Mumbai	2000	3600	2800	2700	3700	3200	3100	3600	3400	3400	4000
Indore	500	3200	1850	500	3200	1850	1000	3000	2250	1500	1800
Bangalore	3000	3800	3400	2800	3800	3300	2600	2800	2700	3800	4000
Ahmednagar	3500	4000	3750	3500	3800	3650	-	-	-	NA	NA
Solapur	500	3500	2000	500	3500	2000	400	4050	2700	NA	NA

(Source: #Agriwatch,*Agmarknet)

Onion Arrivals in Major Markets:

Arrivals in Qtls	Ahmadabad	Pune	Mumbai	Delhi	Indore	Bangalore	Ahmednagar	Solapur
1st Aug *	2908	Closed	15000	13440	15000	40000	6000	4000
31st July*	3844	15000	15000	12240	20000	40000	7000	4500
31stJuly#	3844	9330	8400	14573	4157	21430	NR	4460

(Source: *Agriwatch, # Agmarkenet)

Disclaimer

The information contained in this document has been compiled by Agriwatch from sources believed to be reliable, such as NHB, Agmarknet, etc. and directly from traders in mandis. However, users of this data are requested to use the information with due caution and crosscheck with other sources. This document is not, and should not be construed as an offer to sell or buy any commodities. This document may not be reproduced, distributed or published without the express consent of SFAC



