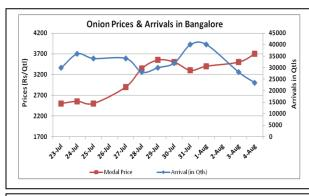
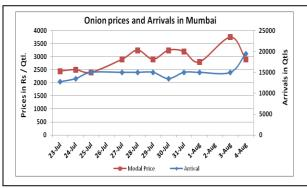
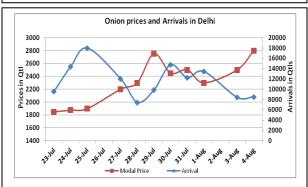
### **Onion Fundamentals:**

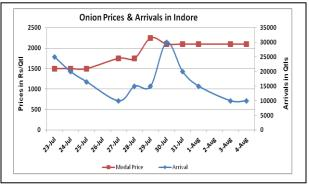
- In Delhi, modal prices are trading at Rs 2600/ quintal. Approximately 65% onion arrived in market from Rajasthan and rest from Maharashtra M.P and Gujarat.
- In Lasalgaon market, modal prices are hovering in the range of Rs 3250/ quintal amid lower arrivals.
- In Bangalore, Onion is arriving in market from local region and Maharashtra region which are contributing approximately 50% each to the total arrival.
- Fresh onion from Karnataka and A.P has already started arriving in market. Prices are expected to put a slight cap once arrivals starts full fledge.
- NAFED has floated a tender to import approximately 10000 tons of onion to stabilize the rising onion prices in domestic market.

## Onion wholesale Prices & Arrivals in Producing & Consumption Centers









(Source: AGRIWATCH)

Note: The above graph is made on data collected by Agriwatch through private sources because Agmarknet data are not consistent and lots of gaps in reporting.

### Onion Prices & Arrivals in Major Mandis as on 4.Aug.2015

Mandis	Nashik	Lasalgaon	Pimpalgaon	Niphad	Pune	Indore	Delhi	Bangalore
Price (Rs/Qtl)	3500-4200	3000-3900	3200-4000	1500-4000	3500-4000	1000-3500	1800-3800	3200-4200
Arrivals (Qtl)	600	5000	7500	13200	9000	15000	8520	23400

### Onion Prices & Arrivals in Major Mandis as on 3.Aug.2015

Mandis	Nashik	Lasalgaon	Pimpalgaon	Niphad	Pune	Indore	Delhi	Bangalore
Price (Rs/Qtl)	3000-3600	3000-3500	3000-3700	1600-3700	3600-4100	1000-3200	1700-3400	3000-4000
Arrivals (Qtl)	400	6000	10000	9600	8250	10000	8400	28000

(Source: AGRIWATCH)





# **Market Intelligence System**

# Daily Onion Report 5 Aug 2015

# Wholesale and Retail Prices in Major Markets:

Wholesale Prices										Retail Prices	
Prices in Rs/Quintal	4	.Aug.201	5#	3.Aug.2015#			Agmarknet 3 Aug.2015*			Consumer Affairs, 4th Aug	Consu mer Affairs, 4 <sup>th</sup> Aug
Market	Min. Price	Max. Price	Modal Price	Min. Price	Max. Price	Modal Price	Min. Price	Max. Price	Modal Price		
Delhi	1800	3800	2800	1700	3400	2500	1125	3250	2525	2438	4500
Lasalgaon	3000	3900	3450	3000	3500	3250	2001	3600	3250	NA	NA
Pimpalgaon	3200	4000	3600	3000	3700	3350	-	-	-	NA	NA
Pune	3500	4000	3750	3600	4100	3850	1500	4000	3700	NA	NA
Mumbai	2000	3800	2900	3500	4000	3750	3100	3700	3600	3400	4100
Indore	500	3500	2000	500	3200	1850	1000	3500	2500	2000	2300
Bangalore	3200	4200	3700	3000	4000	3500	1000	2400	1700	NR	NR
Ahmednagar	3500	4400	3950	3500	4000	3750	2500	3500	3100	NA	NA
Solapur	1500	4300	2900	500	3500	2000	800	4275	2700	NA	NA

(Source: #Agriwatch,\*Agmarknet)

# **Onion Arrivals in Major Markets:**

Arrivals in Qtls	Ahmadabad	Pune	Mumbai	Delhi	Indore	Bangalore	Ahmednagar	Solapur
4th Aug *	2843	9000	19500	8520	15000	23400	5000	3500
3rd Aug *	4638	8250	15000	8400	10000	28000	6000	2000
3rd Aug #	4638	5810	9000	2929	3200	20970	-	2210

(Source: \*Agriwatch, # Agmarknet)

#### Disclaime

The information contained in this document has been compiled by Agriwatch from sources believed to be reliable, such as NHB, Agmarknet, etc. and directly from traders in mandis. However, users of this data are requested to use the information with due caution and crosscheck with other sources. This document is not, and should not be construed as an offer to sell or buy any commodities. This document may not be reproduced, distributed or published without the express consent of SFAC



