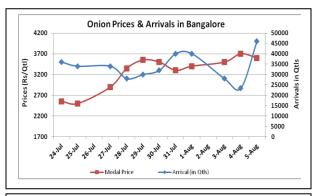
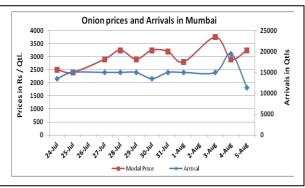
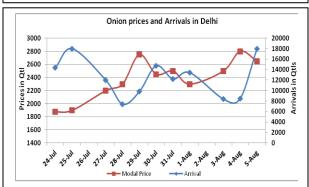
Onion Fundamentals:

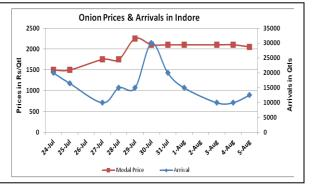
- In Delhi, modal prices are trading at Rs 2600/ quintal. Approximately 50% onion is arriving in market from Rajasthan and rest from Maharashtra M.P and Gujarat.
- In Lasalgaon market, modal prices are hovering in the range of Rs 3250/ quintal amid lower arrivals.
- In Bangalore, Onion is arriving in market from local region and Maharashtra region which are contributing approximately 50% each to the total arrival.
- Fresh onion from Karnataka and A.P has already started arriving in market. Prices are expected to put a slight cap once arrivals starts full fledge.
- NAFED has floated a tender to import approximately 10000 tons of onion to stabilize the rising onion prices in domestic market.

Onion wholesale Prices & Arrivals in Producing & Consumption Centers









(Source: AGRIWATCH)

Note: The above graph is made on data collected by Agriwatch through private sources because Agmarknet data are not consistent and lots of gaps in reporting.

Onion Prices & Arrivals in Major Mandis as on 5.Aug.2015

Mandis	Nashik	Lasalgaon	Pimpalgaon	Niphad	Pune	Indore	Delhi	Bangalore
Price (Rs/Qtl)	3500-4200	3200-3700	3800-4250	1600-3800	3500-4000	500-3600	1800-3500	3000-4200
Arrivals (Qtl)	700	5000	6250	8640	12000	12500	18000	46000

Onion Prices & Arrivals in Major Mandis as on 4.Aug.2015

Mandis	Nashik	Lasalgaon	Pimpalgaon	Niphad	Pune	Indore	Delhi	Bangalore
Price (Rs/Qtl)	3500-4200	3000-3900	3200-4000	1500-4000	3500-4000	500-3500	1800-3800	3200-4200
Arrivals (Qtl)	600	5000	7500	13200	9000	15000	8520	23400

(Source: AGRIWATCH)





Market Intelligence System

Daily Onion Report 6 Aug 2015

Wholesale and Retail Prices in Major Markets:

Wholesale Prices										Retail Prices	
Prices in Rs/Quintal	5.Aug.2015#			4.Aug.2015#			Agmarknet 4Aug.2015*			Consumer Affairs 5th Aug	Consu mer Affairs 5 th Aug
Market	Min. Price	Max. Price	Modal Price	Min. Price	Max. Price	Modal Price	Min. Price	Max. Price	Modal Price		
Delhi	1800	3500	2650	1800	3800	2800	-	-	-	2188	4500
Lasalgaon	3200	3700	3450	3000	3900	3450	-	-	ı	-	-
Pimpalgaon	3800	4250	4025	3200	4000	3600	-	-	1	-	ı
Pune	3500	4000	3750	3500	4000	3750	1800	4000	4000	-	-
Mumbai	2500	4000	3250	2000	3800	2900	-	-	1	3500	4200
Indore	500	3600	2050	500	3500	2000	1250	3750	2500	2000	2300
Bangalore	3000	4200	3600	3200	4200	3700	2800	3200	3000	4200	4600
Ahmednagar	3500	4400	3950	3500	4400	3950	-	-		-	-
Solapur	500	4400	2450	1500	4300	2900	1000	4400	3250	-	-

(Source: #Agriwatch,*Agmarknet)

Onion Arrivals in Major Markets:

Arrivals in Qtls	Ahmadabad	Pune	Mumbai	Delhi	Indore	Bangalore	Ahmednagar	Solapur
5th Aug *	4655	12000	11400	18000	12500	46000	5000	2500
4th Aug *	2843	9000	19500	8520	15000	23400	5000	3500
4th Aug #	2843	7530	NR	NR	3617	22550	NR	3250

(Source: *Agriwatch, # Agmarknet)

Disclaimer

The information contained in this document has been compiled by Agriwatch from sources believed to be reliable, such as NHB, Agmarknet, etc. and directly from traders in mandis. However, users of this data are requested to use the information with due caution and crosscheck with other sources. This document is not, and should not be construed as an offer to sell or buy any commodities. This document may not be reproduced, distributed or published without the express consent of SFAC



