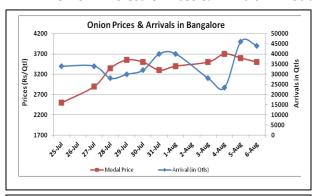
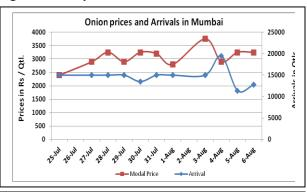
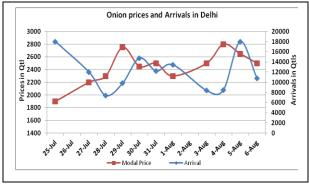
Onion Fundamentals:

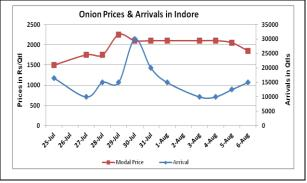
- NAFED has floated a tender to import approximately 10000 tons of onion to stabilize the rising onion prices in domestic market.
- In Lasalgaon market during the week period prices touched a level of Rs 3700/ quintal on higher side but modal prices are trading at Rs 3400/ quintal compared to last year Price of Rs 1650/ quintal during same time.
- In Bangalore, Onion is arriving in market from local region and Maharashtra region which are contributing approximately 50% each to the total arrival.
- Fresh onion from Karnataka and A.P has already started arriving in market. Prices are expected to put a slight cap once arrivals starts full fledge.

Onion wholesale Prices & Arrivals in Producing & Consumption Centers









(Source: AGRIWATCH)

Note: The above graph is made on data collected by Agriwatch through private sources because Agmarknet data are not consistent and lots of gaps in reporting.

Onion Prices & Arrivals in Major Mandis as on 6.Aug.2015

Mandis	Nashik	Lasalgaon	Pimpalgaon	Niphad	Pune	Indore	Delhi	Bangalore
Price (Rs/Qtl)	3500-4000	3200-3700	3700-4000	1700-3600	3300-4000	500-3200	1800-3600	3000-4000
Arrivals (Qtl)	500	5000	5000	12600	9000	15000	10800	44000

Onion Prices & Arrivals in Major Mandis as on 5.Aug.2015

Mandis	Nashik	Lasalgaon	Pimpalgaon	Niphad	Pune	Indore	Delhi	Bangalore
Price (Rs/Qtl)	3500-4200	3200-3700	3800-4250	1600-3800	3500-4000	500-3600	1800-3500	3000-4200
Arrivals (Qtl)	700	5000	6250	8640	12000	12500	18000	46000

(Source: AGRIWATCH)





Market Intelligence System

Daily Onion Report 7 Aug 2015

Wholesale and Retail Prices in Major Markets:

Wholesale Prices										Retail Prices	
Prices in Rs/Quintal	6.Aug.2015#			5.Aug.2015#			Agmarknet 5Aug.2015*			Consumer Affairs 6th Aug	Consu mer Affairs 6 th Aug
Market	Min. Price	Max. Price	Modal Price	Min. Price	Max. Price	Modal Price	Min. Price	Max. Price	Modal Price		
Delhi	1800	3600	2700	1800	3500	2650	1250	3750	2865	2438	4600
Lasalgaon	3200	3700	3450	3200	3700	3450	-	-	ı	-	-
Pimpalgaon	3700	4000	3850	3800	4250	4025	-	-	1	-	1
Pune	3300	4000	3650	3500	4000	3750	1500	4000	3500	-	-
Mumbai	2500	4000	3250	2500	4000	3250	3300	3900	3800	3600	4300
Indore	500	3200	1850	500	3600	2050	-	-	-	2000	2300
Bangalore	3000	4000	3500	3000	4200	3600	2800	3200	3000	4200	4600
Ahmednagar	3500	4000	3750	3500	4400	3950	-	-	-	-	-
Solapur	500	4200	2350	500	4400	2450	500	4310	2700	-	-

(Source: #Agriwatch,*Agmarknet)

Onion Arrivals in Major Markets:

Arrivals in Qtls	Ahmadabad	Pune	Mumbai	Delhi	Indore	Bangalore	Ahmednagar	Solapur
6th Aug *	3460	9000	12750	10800	15000	44000	5000	1500
5rd Aug *	4655	12000	11400	18000	12500	46000	5000	2500
5st Aug #	4655	8950	8070	8581	NR	24460	NR	2640

(Source: *Agriwatch, # Agmarknet)

Disclaimer

The information contained in this document has been compiled by Agriwatch from sources believed to be reliable, such as NHB, Agmarknet, etc. and directly from traders in mandis. However, users of this data are requested to use the information with due caution and crosscheck with other sources. This document is not, and should not be construed as an offer to sell or buy any commodities. This document may not be reproduced, distributed or published without the express consent of SFAC



