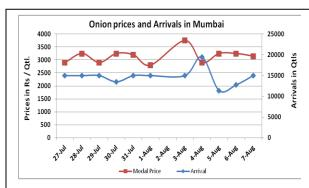
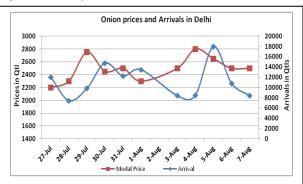
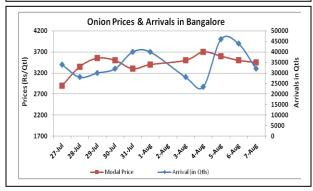
#### **Onion Fundamentals:**

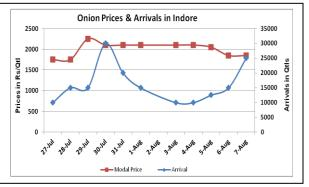
- In Bangalore market approximately 65% onion is arriving from local region and rest from Maharashtra. Local crop is expected to continue for coming months with same pace.
- In Hyderabad, 75% onion arriving in market is from local region and 25% is from Maharashtra region.
- NAFED has floated a tender to import approximately 10000 tons of onion to stabilize the rising onion prices in domestic market.
- In Lasalgaon market during the week period prices touched a level of Rs 3700/ quintal on higher side but modal prices are trading at Rs 3400/ quintal compared to last year Price of Rs 1650/ quintal during same time.

### Onion wholesale Prices & Arrivals in Producing & Consumption Centers









(Source: AGRIWATCH)

Note: The above graph is made on data collected by Agriwatch through private sources because Agmarknet data are not consistent and lots of gaps in reporting.

### Onion Prices & Arrivals in Major Mandis as on 7.Aug.2015

Mandis	Nashik	Lasalgaon	Pimpalgaon	Niphad	Pune	Indore	Delhi	Bangalore
Price (Rs/Qtl)	3500-3700	3200-3700	3400-3600	Closed	3300-3800	500-3200	1800-3700	3000-3900
Arrivals (Qtl)	700	5000	6250	Closed	10500	25000	8400	32000

### Onion Prices & Arrivals in Major Mandis as on 6.Aug.2015

Mandis Nashik		Lasalgaon	Pimpalgaon	Niphad	Pune	Indore	Delhi Bangalor	
Price (Rs/Qtl)	3500-4000	3200-3700	3700-4000	1700-3600	3300-4000	500-3200	1800-3600	3000-4000
Arrivals (Qtl)	500	5000	5000	12600	9000	15000	10800	44000

(Source: AGRIWATCH)





# **Market Intelligence System**

# Daily Onion Report 8 Aug 2015

### Wholesale and Retail Prices in Major Markets:

Wholesale Prices											Retail Prices
Prices in Rs/Quintal	7.Aug.2015#			6.Aug.2015#			Agmarknet 6.Aug.2015*			Consumer Affairs 7th Aug	Consu mer Affairs 7 <sup>th</sup> Aug
Market	Min. Price	Max. Price	Modal Price	Min. Price	Max. Price	Modal Price	Min. Price	Max. Price	Modal Price		
Delhi	1800	3700	2500	1800	3600	2700	1250	3625	2794	2250	4600
Lasalgaon	3200	3700	3450	3200	3700	3450	2100	3787	3550	-	-
Pimpalgaon	3400	3600	3500	3700	4000	3850	-	-	1	-	-
Pune	3300	3800	3550	3300	4000	3650	-	-	-	-	-
Mumbai	2500	3800	3150	2500	4000	3250	3400	3900	3850	3650	4300
Indore	500	3200	1850	500	3200	1850	750	3250	2500	2000	2300
Bangalore	3000	3900	3450	3000	4000	3500	2800	3200	3000	4400	5000
Ahmednagar	3500	4000	3750	3500	4000	3750	-	-		-	-
Solapur	500	4000	2250	500	4200	2350	500	4200	2600	-	-

(Source: #Agriwatch,\*Agmarknet)

## **Onion Arrivals in Major Markets:**

Arrivals in Qtls	Ahmadabad	Pune	Mumbai	Delhi	Indore	Bangalore	Ahmednagar	Solapur
7th Aug *	3060	10500	15000	8400	25000	32000	5000	2500
6rd Aug *	3460	9000	12750	10800	15000	44000	5000	1500
6st Aug #	3460	NR	8600	11865	2650	24550	NR	2070

(Source: \*Agriwatch, # Agmarknet)

### Disclaimer

The information contained in this document has been compiled by Agriwatch from sources believed to be reliable, such as NHB, Agmarknet, etc. and directly from traders in mandis. However, users of this data are requested to use the information with due caution and crosscheck with other sources. This document is not, and should not be construed as an offer to sell or buy any commodities. This document may not be reproduced, distributed or published without the express consent of SFAC



