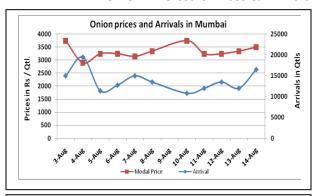
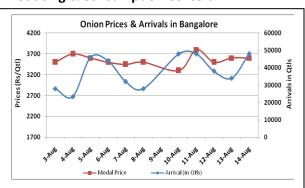
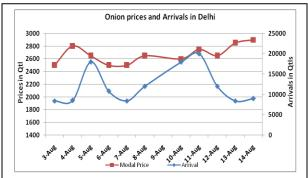
Onion Fundamentals:

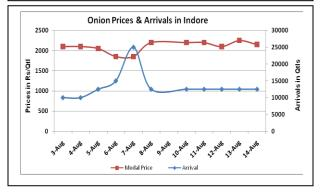
- In Delhi, onion is selling at a fixed price of Rs 40/kg and Rs35/kg through retail outlets of Safal and DMS kiosks respectively. Also, Delhi Govt. has started retailing onion at Rs 30/kg through FPS in Delhi from 13th August 2015.
- In Delhi, approximately 75-80 % onion is arriving in market from Rajasthan and rest onion is coming from M.P, Gujarat and Maharashtra.
- In Bangalore market approximately 65% onion is arriving from local region and rest from Maharashtra. Local crop is expected to continue for coming months with same pace.
- In Hyderabad, 75% onion arriving in market is from local region and 25% is from Maharashtra region.

Onion wholesale Prices & Arrivals in Producing & Consumption Centers









(Source: AGRIWATCH)

Note: The above graph is made on data collected by Agriwatch through private sources because Agmarknet data are not consistent and lots of gaps in reporting.

Onion Prices & Arrivals in Major Mandis as on 14. Aug. 2015

Mandis	Nashik	Lasalgaon	Pimpalgaon	Niphad	Pune	Indore	Delhi	Bangalore
Price (Rs/Qtl)	Closed	Closed	Closed	Closed	3700-4200	800-3500	2000-3800	3000-4200
Arrivals (Qtl)	Closed	Closed	Closed	Closed	7500	12500	9000	48000

Onion Prices & Arrivals in Major Mandis as on 13.Aug.2015

	• • • • • • • • • • • • • • • • • • • •	11000 007 111110							
Mandis		Nashik	Lasalgaon	Pimpalgaon	Niphad	Pune	Indore	Delhi	Bangalore
	Price (Rs/Qtl)	3500-3700	3200-3800	3400-3900	2500-3900	3200-4000	1000-3500	1700-4000	3000-4200
	Arrivals (Qtl)	300	7000	7500	3750	5250	12500	8400	34000

(Source: AGRIWATCH)





Wholesale and Retail Prices in Major Markets:

Wholesale Prices										Retail Prices	
Prices in Rs/Quintal	14.Aug.2015#			13.Aug.2015#			Agmarknet 13 th .Aug.2015*			Consum er Affairs 14th Aug	Consum er Affairs 14 th Aug
Market	Min. Price	Max. Price	Modal Price	Min. Price	Max. Price	Modal Price	Min. Price	Max. Price	Modal Price	Modal Price	Modal Price
Delhi	2000	3800	2900	1700	4000	3000	1250	3750	2980	2750	4700
Lasalgaon	Closed	Closed	Closed	3200	3800	3500	-	-	-	-	-
Pimpalgaon	Closed	Closed	Closed	3400	3900	3650	-	-	-	-	-
Pune	Closed	Closed	Closed	3200	4000	3700	1500	4000	3900	-	-
Mumbai	2500	4500	3500	2500	4200	3350	3500	3900	3700	3700	4500
Indore	800	3500	2150	1000	3500	2250	750	3500	2500	2000	2300
Bangalore	3000	4200	3600	3000	4200	3600	2800	3200	3000	4000	4400
Ahmednagar	3800	4200	4000	3800	4200	4000	-	-	-	-	-
Solapur	2000	4600	3300	2000	4200	3100	1000	4370	3330	-	-

(Source: #Agriwatch, *Agmarknet)

Onion Arrivals in Major Markets:

Arrivals in Qtls	Ahmadabad	Pune	Mumbai	Delhi	Indore	Bangalore	Ahmednagar	Solapur
14th Aug *	3184	7500	16500	9000	12500	48000	4000	4000
13th Aug *	2929	5250	12000	8400	12500	34000	4000	4000
13th Aug #	2929	6400	8520	7888	2700	26620	-	3330

(Source: *Agriwatch, # Agmarknet)

Disclaime

The information contained in this document has been compiled by Agriwatch from sources believed to be reliable, such as NHB, Agmarknet, etc. and directly from traders in mandis. However, users of this data are requested to use the information with due caution and crosscheck with other sources. This document is not, and should not be construed as an offer to sell or buy any commodities. This document may not be reproduced, distributed or published without the express consent of SFAC



