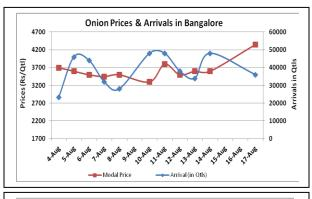
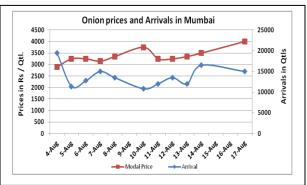
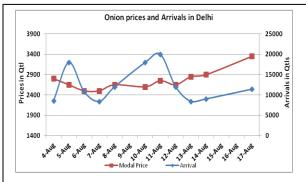
Onion Fundamentals:

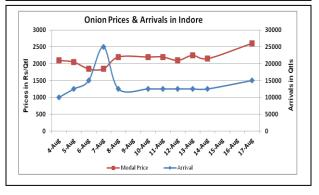
- In Delhi, onion is selling at a fixed price of Rs 40/kg and Rs35/kg through retail outlets of Safal and DMS kiosks respectively. Also, Delhi Govt. has started retailing onion at Rs 30/kg through FPS in Delhi from 13th August 2015.
- In Delhi, approximately 75% onion is arriving in market from Rajasthan and rest onion is coming from M.P, Gujarat and Maharashtra.
- In different parts of the country prices are continuously rising with decrease in arrivals. Prices are expected to remain firm until kharif crop from Karnataka and Maharashtra starts arriving in market full fledge.
- In Hyderabad, 75% onion arriving in market is from local region and 25% is from Maharashtra region.

Onion wholesale Prices & Arrivals in Producing & Consumption Centers









(Source: AGRIWATCH)

Note: The above graph is made on data collected by Agriwatch through private sources because Agmarknet data are not consistent and lots of gaps in reporting.

Onion Prices & Arrivals in Major Mandis as on 17. Aug. 2015

	Mandis	ndis Nashik Lasalga		Pimpalgaon	Niphad	Pune	Indore	Delhi	Bangalore	
	Price (Rs/Qtl)	4000-5000	4000-4800	3500-4500	2300- 4400	4000-5000	1000-4200	2500-4200	3500-5200	
ĺ	Arrivals (Qtl)	1600	3000	5000	3000	15000	15000	11400	36000	

Onion Prices & Arrivals in Major Mandis as on 14.Aug.2015

Mandis	Mandis Nashik Lasalgaon		Pimpalgaon	Niphad	Pune	Indore	Delhi	Bangalore	
Price (Rs/Qtl)	Closed	Closed	Closed	Closed	3700-4200	800-3500	2000-3800	3000-4200	
Arrivals (Qtl)	Closed	Closed	Closed	Closed	7500	12500	9000	48000	

(Source: AGRIWATCH)





Wholesale and Retail Prices in Major Markets:

Wholesale Prices										Retail Prices	
Prices in Rs/Quintal	17.Aug.2015#			14.Aug.2015#			Agmarknet 14 th .Aug.2015*			Consum er Affairs 17th Aug	Consum er Affairs 17 th Aug
Market	Min. Price	Max. Price	Modal Price	Min. Price	Max. Price	Modal Price	Min. Price	Max. Price	Modal Price	Modal Price	Modal Price
Delhi	2500	4200	3350	2000	3800	2900	1250	4250	3060	3250	4900
Lasalgaon	4000	4800	4400	Closed	Closed	Closed	-	-	-	-	-
Pimpalgaon	3500	4500	4000	Closed	Closed	Closed	-	-	-	-	-
Pune	4000	5000	4500	Closed	Closed	Closed	2000	4000	3900	-	-
Mumbai	3000	5000	4000	2500	4500	3500	-	-	-	3750	4500
Indore	1000	4200	2600	800	3500	2150	1000	4000	2750	2000	2300
Bangalore	3500	5200	4350	3000	4200	3600	2800	3400	3100	4000	4400
Ahmednagar	4000	4800	4400	3800	4200	4000	-	-	-	-	-
Solapur	2500	5300	3900	2000	4600	3300	1125	4600	3300	-	-

(Source: #Agriwatch,*Agmarknet)

Onion Arrivals in Major Markets:

Arrivals in Qtls	Ahmadabad	Pune	Mumbai	Delhi	Indore	Bangalore	Ahmednagar	Solapur
17th Aug *	3485	7500	15000	11400	15000	36000	10000	3000
14th Aug *	3184	7500	16500	9000	12500	48000	4000	4000
14th Aug #	3184	6640	NR	7342	1870	30140	NR	2810

(Source: *Agriwatch, # Agmarknet)

Disclaime

The information contained in this document has been compiled by Agriwatch from sources believed to be reliable, such as NHB, Agmarknet, etc. and directly from traders in mandis. However, users of this data are requested to use the information with due caution and crosscheck with other sources. This document is not, and should not be construed as an offer to sell or buy any commodities. This document may not be reproduced, distributed or published without the express consent of SFAC



