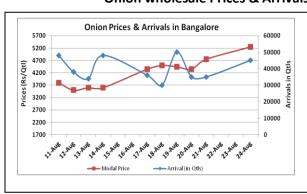
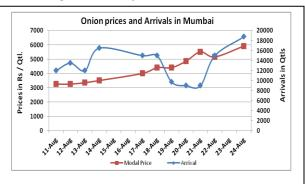
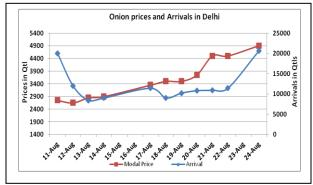
Onion Fundamentals:

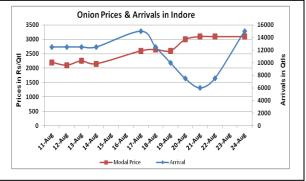
- Lasalgaon market reported closed on 24th August which may put an impact on arrivals and may result into higher prices in next auction.
- In Delhi, approximately 25% fresh onion is arriving in market and rest stored onion is arriving from Maharashtra.
- To curb down the rising prices and to discourage exports, government has increased the MEP to \$ 700/ ton from \$ 425/ton.
- In Bangalore market approximately 90% onion is arriving from local region and rest from Maharashtra. Local crop is expected to continue for coming months with same pace.

Onion wholesale Prices & Arrivals in Producing & Consumption Centers









(Source: AGRIWATCH)

Note: The above graph is made on data collected by Agriwatch through private sources because Agmarknet data are not consistent and lots of gaps in reporting.

Onion Prices & Arrivals in Major Mandis as on 24. Aug. 2015

Mandis	andis Nashik Lasalgac		Pimpalgaon	Niphad	Pune	Indore	Delhi	Bangalore	
Price (Rs/Qtl)	5500-6000	Closed	Closed	Closed	5200-6000	1000-5200	4500-6000	4000-6500	
Arrivals (Qtl)	400	Closed	Closed	Closed	8000	15000	20600	45000	

Onion Prices & Arrivals in Major Mandis as on 22.Aug.2015

• • • • • • • • • • • • • • • • • • • •								
Mandis	Nashik	Lasalgaon	Pimpalgaon	Niphad	Pune	Indore	Delhi	Bangalore
Price (Rs/Qtl)	5000-6000	Closed	Closed	3000-6000	Closed	1000-5200	4000-5000	Closed
Arrivals (Qtl)	300	Closed	Closed	1250	Closed	7500	11400	Closed

(Source: AGRIWATCH)





Wholesale and Retail Prices in Major Markets:

Wholesale Prices										Retail Prices	
Prices in Rs/Quintal	24.Aug.2015#			22.Aug.2015#			Agmarknet 22 th .Aug.2015*			Consum er Affairs 24th Aug	Consum er Affairs 24 th Aug
Market	Min. Price	Max. Price	Modal Price	Min. Price	Max. Price	Modal Price	Min. Price	Max. Price	Modal Price	Modal Price	Modal Price
Delhi	4500	6000	4900	4000	5000	4500	2125	5500	4334	3813	6700
Lasalgaon	Closed	Closed	Closed	Closed	Closed	Closed	-	-	-	-	-
Pimpalgaon	Closed	Closed	Closed	Closed	Closed	Closed	3000	6318	5701	-	-
Pune	5200	6000	5600	Closed	Closed	Closed	-	-	-	-	-
Mumbai	5000	6800	5900	4000	6300	5150	-	-	-	4000	5000
Indore	1000	5200	3100	1000	5200	3100	-	-	-	3200	3500
Bangalore	4000	6500	5250	Closed	Closed	Closed				5400	6000
Ahmednagar	4500	5500	5000	5800	6500	6150	1500	8500	5000	-	-
Solapur	2000	6000	4000	3000	5700	4350	1000	6900	4800	-	-

(Source: #Agriwatch, *Agmarknet)

Onion Arrivals in Major Markets:

Arrivals in Qtls	Ahmadabad	Pune	Mumbai	Delhi	Indore	Bangalore	Ahmednagar	Solapur
24th Aug *	6527	8000	18750	20600	15000	45000	7000	4500
22th Aug *	3446	Closed	15000	11400	7500	Closed	2000	4000
22th Aug #	-	-	-	11574	-	-	4270	5210

(Source: *Agriwatch, # Agmarknet)

Disclaime

The information contained in this document has been compiled by Agriwatch from sources believed to be reliable, such as NHB, Agmarknet, etc. and directly from traders in mandis. However, users of this data are requested to use the information with due caution and crosscheck with other sources. This document is not, and should not be construed as an offer to sell or buy any commodities. This document may not be reproduced, distributed or published without the express consent of SFAC



