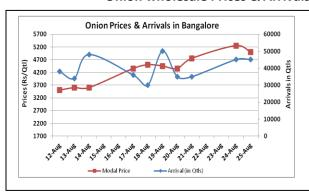
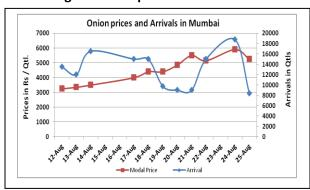
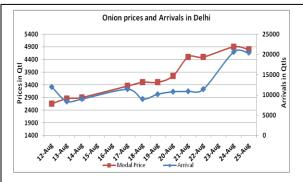
Onion Fundamentals:

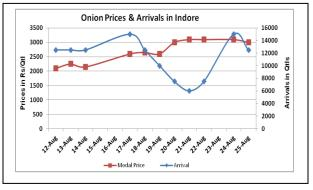
- Prices declined in yesterday's market because of the decision taken by Government against exports, hoarders and import of onion. Secondly fresh crop from A.P and Karnataka is reaching in different parts of the country.
- In Delhi, approximately 25% fresh onion is arriving in market and rest stored onion is arriving from Maharashtra.
- To curb down the rising prices and to discourage exports, government has increased the MEP to \$ 700/ ton from \$ 425/ton.
- In Bangalore market approximately 90% onion is arriving from local region and rest from Maharashtra. Local crop is expected to continue for coming months with same pace.

Onion wholesale Prices & Arrivals in Producing & Consumption Centers









(Source: AGRIWATCH)

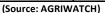
Note: The above graph is made on data collected by Agriwatch through private sources because Agmarknet data are not consistent and lots of gaps in reporting.

Onion Prices & Arrivals in Major Mandis as on 25. Aug. 2015

Mandis	Nashik	Lasalgaon	Pimpalgaon	Niphad	Pune	Indore	Delhi	Bangalore
Price (Rs/Qtl)	5000-5500	4900-5500	4700-5000	2600- 5000	5000-6000	1000-5000	3800-5000	4000-6000
Arrivals (Qtl)	200	4000	12500	3750	5250	12500	20400	45000

Onion Prices & Arrivals in Major Mandis as on 24.Aug.2015

Mandis	Nashik	Lasalgaon	Pimpalgaon	Niphad	Pune	Indore	Delhi	Bangalore
Price (Rs/Qtl)	5500-6000	Closed	Closed	Closed	5200-6000	1000-5200	4500-6000	4000-6500
Arrivals (Qtl)	400	Closed	Closed	Closed	8000	15000	20600	45000







Wholesale and Retail Prices in Major Markets:

Wholesale Prices										Retail Prices	
Prices in Rs/Quintal	25.Aug.2015#			24.Aug.2015#			Agmarknet 24 th .Aug.2015*			Consum er Affairs 25th Aug	Consum er Affairs 25 th Aug
Market	Min. Price	Max. Price	Modal Price	Min. Price	Max. Price	Modal Price	Min. Price	Max. Price	Modal Price	Modal Price	Modal Price
Delhi	3800	5000	4800	4500	6000	4900	2125	5500	4537	3500	6700
Lasalgaon	4900	5500	5200	Closed	Closed	Closed	-	-	-	-	-
Pimpalgaon	4700	5000	4850	Closed	Closed	Closed	-	-	ı	-	•
Pune	5000	6000	5500	5200	6000	5600	2000	6200	5800	-	-
Mumbai	4500	6000	5250	5000	6800	5900	5100	6100	6000	5200	6000
Indore	1000	5000	3000	1000	5200	3100	1500	5500	4000	3200	3500
Bangalore	4000	6000	5000	4000	6500	5250	3000	6000	4500	5600	6000
Ahmednagar	4500	5500	5000	4500	5500	5000	3675	6500	4050	-	-
Solapur	4000	5500	4750	2000	6000	4000	1050	6600	4500	-	-

(Source: #Agriwatch, *Agmarknet)

Onion Arrivals in Major Markets:

Arrivals in Qtls	Ahmadabad	Pune	Mumbai	Delhi	Indore	Bangalore	Ahmednagar	Solapur
25th Aug *	-	5250	8400	20400	12500	45000	7000	7000
24th Aug *	6527	8000	18750	20600	15000	45000	7000	4500
24th Aug #	6527	9860	14450	3897	3440	96030	8430	5480

(Source: *Agriwatch, # Agmarknet)

Disclaime

The information contained in this document has been compiled by Agriwatch from sources believed to be reliable, such as NHB, Agmarknet, etc. and directly from traders in mandis. However, users of this data are requested to use the information with due caution and crosscheck with other sources. This document is not, and should not be construed as an offer to sell or buy any commodities. This document may not be reproduced, distributed or published without the express consent of SFAC



