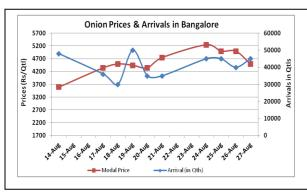
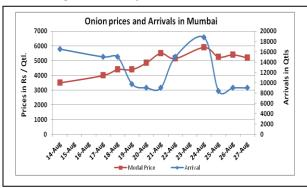
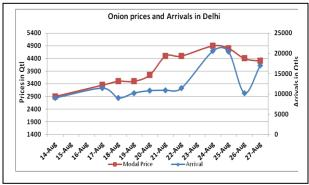
Onion Fundamentals:

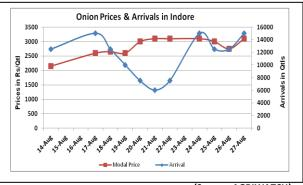
- Wholesale prices are expected to stabilize in coming days because of the decision taken by Government against exports, hoarders and import of onion. Secondly fresh crop from A.P and Karnataka is reaching in different parts of the country.
- In Delhi, approximately 25% fresh onion is arriving in market and rest stored onion is arriving from Maharashtra. Fresh crop is arriving in market from Karnataka and Kolhapur.
- To curb down the rising prices and to discourage exports, government has increased the MEP to \$ 700/ ton from \$ 425/ton.
- In Bangalore, approximately 90% onion is arriving from local region and rest from Maharashtra. Local crop is expected to continue for coming months with same pace.

Onion wholesale Prices & Arrivals in Producing & Consumption Centers









(Source: AGRIWATCH)

Note: The above graph is made on data collected by Agriwatch through private sources because Agmarknet data are not consistent and lots of gaps in reporting.

Onion Prices & Arrivals in Major Mandis as on 27.Aug.2015

Mandis	Nashik	Lasalgaon	Pimpalgaon	Niphad	Pune	Indore	Delhi	Bangalore
Price (Rs/Qtl)	4500-5000	5000-5500	-	4000-5600	5400-6000	1000-5200	3500-4800	3000-4800
Arrivals (Qtl)	200	2500	-	1500	3750	15000	17000	45000

Onion Prices & Arrivals in Major Mandis as on 26.Aug.2015

Mandis Nashik		Lasalgaon Pimpalgaon		Niphad	Pune	Indore	Delhi	Bangalore
Price (Rs/Qtl)	4500-5200	5000-5500	4500-5500	4500-5500	5000-5800	1000-4500	4000-5000	4000-5500
Arrivals (Qtl)	200	3000	8750	2500	3750	12500	10200	40000

(Source: AGRIWATCH)





Wholesale and Retail Prices in Major Markets:

Wholesale Prices										Retail Prices	
Prices in Rs/Quintal	7/ Alia 2015#			26.Aug.2015#			Agmarknet 26 th .Aug.2015*			Consum er Affairs 27th Aug	Consum er Affairs 27 th Aug
Market	Min. Price	Max. Price	Modal Price	Min. Price	Max. Price	Modal Price	Min. Price	Max. Price	Modal Price	Modal Price	Modal Price
Delhi	3500	4800	4300	4000	5000	4400	-	-	-	3413	6700
Lasalgaon	5000	5500	5250	5000	5500	5250	2500	5599	4850	-	-
Pimpalgaon	-	-	-	4500	5500	5000	2500	5875	5251	-	-
Pune	5400	6000	5700	5000	5800	5400	2000	5700	5300	-	-
Mumbai	4500	5800	5200	4500	5800	5400	3900	6000	4650	5500	6200
Indore	1000	5200	3100	1000	4500	2750	-	-	-	3450	3800
Bangalore	3000	4800	4500	4000	5500	5000	3000	4600	3800	5600	NR
Ahmednagar	3000	6300	4650	4500	5500	5000	-	-	-	-	-
Solapur	2000	5000	4000	2000	5500	4250	1000	6000	3800	-	-

(Source: #Agriwatch,*Agmarknet)

Onion Arrivals in Major Markets:

Arrivals in Qtls	Ahmadabad	Pune	Mumbai	Delhi	Indore	Bangalore	Ahmednagar	Solapur
27th Aug *	-	3750	9000	17000	15000	45000	3500	3500
26th Aug *	Closed	3750	9000	10200	12500	40000	7000	4000
26th Aug #	-	2560	6290	-	-	39280	-	280

(Source: *Agriwatch, # Agmarknet)

Disclaime

The information contained in this document has been compiled by Agriwatch from sources believed to be reliable, such as NHB, Agmarknet, etc. and directly from traders in mandis. However, users of this data are requested to use the information with due caution and crosscheck with other sources. This document is not, and should not be construed as an offer to sell or buy any commodities. This document may not be reproduced, distributed or published without the express consent of SFAC



