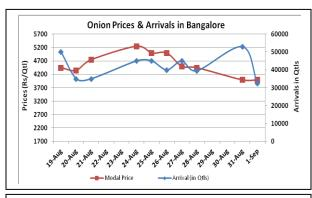
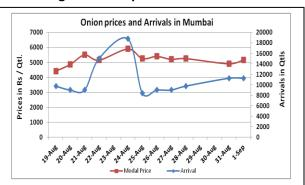
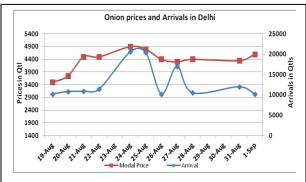
### **Onion Fundamentals:**

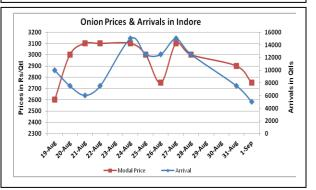
- According to news sources, MMTC has floated a tender to import 10000 tons onion from which one bid
  of 1000 tons has been approved. It is expected to arrive at JNPT and Chennai port by September 10.
- In Bangalore, approximately 90% onion is arriving from local region and rest from Maharashtra. Local crop is expected to continue for coming months with same pace.
- Wholesale prices are expected to stabilize in coming days because of the decision taken by Government against exports, hoarders and import of onion. Secondly fresh crop from A.P and Karnataka is reaching in different parts of the country.
- In Delhi, approximately 25% fresh onion is arriving in market and rest stored onion is arriving from Maharashtra. Fresh crop is arriving in market from Karnataka and Kolhapur.

### Onion wholesale Prices & Arrivals in Producing & Consumption Centers









(Source: AGRIWATCH)

Note: The above graph is made on data collected by Agriwatch through private sources because Agmarknet data are not consistent and lots of gaps in reporting.

### Onion Prices & Arrivals in Major Mandis as on 01. Sept. 2015

Mandis	Nashik	Lasalgaon	Pimpalgaon	mpalgaon Niphad		Indore	Delhi	Bangalore
Price (Rs/Qtl)	4500-5000	4500-5500	4500-6000	1500-4200	4000-5300	1000-4500	4000-5000	3000-5000
Arrivals (Qtl)	100	2000	5000	1250	7500	5000	10200	32500

### Onion Prices & Arrivals in Major Mandis as on 31.Aug.2015

Mandis	Nashik	Lasalgaon	Pimpalgaon	Niphad	Niphad Pune		Delhi	Bangalore
Price (Rs/Qtl)	4000-5000	4500-5200	4500-5000	2500-4800	4500-5500	1000-4800	4000-4500	3000-5000
Arrivals (Qtl)	100	1400	6875	1000	6750	7500	12000	53000

(Source: AGRIWATCH)





# **Market Intelligence System**

# Daily Onion Report 02 September 2015

### Wholesale and Retail Prices in Major Markets:

Wholesale Prices										Retail Prices	
Prices in Rs/Quintal	01.Sept.2015#			31.Aug.2015#			Agmarknet 31 <sup>th</sup> .Aug.2015*			Consum er Affairs 1 <sup>st</sup> Sept.	Consum er Affairs 1 <sup>st</sup> Sept.
Market	Min. Price	Max. Price	Modal Price	Min. Price	Max. Price	Modal Price	Min. Price	Max. Price	Modal Price	Modal Price	Modal Price
Delhi	4000	5000	4600	4000	4500	4350	-	-	-	3250	NR
Lasalgaon	4500	5500	5000	4500	5200	4850	3100	5201	4500	-	-
Pimpalgaon	4500	6000	5000	4500	5000	4900	2600	5460	4701	-	-
Pune	4000	5300	4650	4500	5500	5000	1500	5500	5100	-	-
Mumbai	4500	5800	5150	4000	5800	4900	3500	5250	4375	4900	5900
Indore	1000	4500	2750	1000	4800	2900	-	-	-	3500	4000
Bangalore	3000	5000	4000	3000	5000	4000	3000	4000	3500	5600	6000
Ahmednagar	2000	6000	4000	2000	6000	4000	-	-	-	-	-
Solapur	3500	5000	4250	3000	4800	4500	1000	5600	3400	-	-

(Source: #Agriwatch, \*Agmarknet)

## **Onion Arrivals in Major Markets:**

Arrivals in Qtls	Ahmadabad	Pune	Mumbai	Delhi	Indore	Bangalore	Ahmednagar	Solapur
01th Sept *	2775	7500	11250	10200	5000	32500	3250	4500
31th Aug *	5692	6750	11250	12000	7500	53000	3250	3000
31th Aug #	5692	3840	8610	-	-	53420	-	410

(Source: \*Agriwatch, # Agmarknet)

#### Disclaime

The information contained in this document has been compiled by Agriwatch from sources believed to be reliable, such as NHB, Agmarknet, etc. and directly from traders in mandis. However, users of this data are requested to use the information with due caution and crosscheck with other sources. This document is not, and should not be construed as an offer to sell or buy any commodities. This document may not be reproduced, distributed or published without the express consent of SFAC



