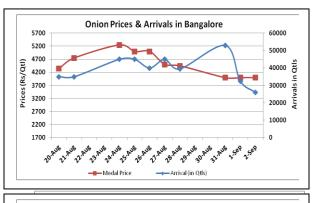
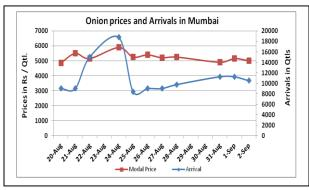
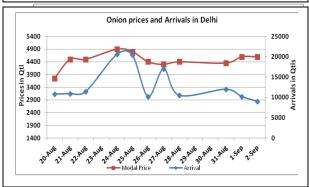
Onion Fundamentals:

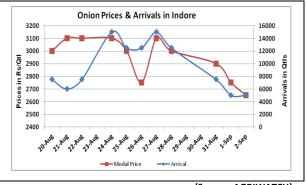
- According to news sources, MMTC has floated a tender to import 10000 tons onion from which one bid
 of 1000 tons has been approved. It is expected to arrive at JNPT and Chennai port by September 10.
- In Bangalore, approximately 90% onion is arriving from local region and rest from Maharashtra. Local crop is expected to continue for coming months with same pace.
- In wholesale market prices have declined in last one week and expected to remain stable for next few
 days and may start declining further because of the decision taken by Government against exports,
 hoarders and import of onion. Secondly fresh crop from A.P and Karnataka is reaching in different parts
 of the country.
- In Delhi, onion is arriving in market from Rajasthan, Maharashtra, M.P, Karnataka and smaller quantity from Haryana.

Onion wholesale Prices & Arrivals in Producing & Consumption Centers









(Source: AGRIWATCH)

Note: The above graph is made on data collected by Agriwatch through private sources because Agmarknet data are not consistent and lots of gaps in reporting.

Onion Prices & Arrivals in Major Mandis as on 02. Sept. 2015

| Mandis | Nashik | Lasalgaon | Pimpalgaon | Niphad | Pune | Indore | Delhi | Bangalore |
|----------------|-----------|-----------|------------|-----------|-----------|-----------|-----------|-----------|
| Price (Rs/Qtl) | 4000-4500 | 4500-4900 | 4200-5500 | 2500-4900 | 4000-5500 | 1000-4300 | 4000-5000 | 3000-5000 |
| Arrivals (Qtl) | 100 | 2600 | 5925 | 1000 | 4500 | 5000 | 9000 | 26000 |

Onion Prices & Arrivals in Major Mandis as on 01.Sept.2015

| Mandis | Nashik | Lasalgaon | Pimpalgaon | Niphad | Niphad Pune | | Delhi | Bangalore |
|----------------|-----------|-----------|------------|-----------|-------------|-----------|-----------|-----------|
| Price (Rs/Qtl) | 4500-5000 | 4500-5500 | 4500-6000 | 1500-4200 | 4000-5300 | 1000-4500 | 4000-5000 | 3000-5000 |
| Arrivals (Qtl) | 100 | 2000 | 5000 | 1250 | 7500 | 5000 | 10200 | 32500 |

(Source: AGRIWATCH)





Market Intelligence System

Daily Onion Report 03 September 2015

Wholesale and Retail Prices in Major Markets:

| Wholesale Prices | | | | | | | | | | Retail Prices | | |
|-------------------------|---------------|---------------|----------------|---------------|---------------|----------------|---|---------------|----------------|--|--|--|
| Prices in Rs/Quintal | 02.Sept.2015# | | | 01.Sept.2015# | | | Agmarknet 1 st Sept.2015* | | | Consum er Affairs 2 _{nd} Sept. | Consum er Affairs 2 _{nd} Sept. | |
| Market | Min. Price | Max. Price | Modal Price | Min. Price | Max. Price | Modal Price | Min. Price | Max. Price | Modal Price | Modal Price | Modal Price | |
| Delhi | 4000 | 5000 | 4600 | 4000 | 5000 | 4600 | 1250 | 5250 | 3892 | 3250 | 5900 | |
| Lasalgaon | 4500 | 4900 | 4700 | 4500 | 5500 | 5000 | - | - | - | - | - | |
| Pimpalgaon | 4200 | 5500 | 4700 | 4500 | 6000 | 5000 | 2000 | 4800 | 4351 | - | - | |
| Pune | 4000 | 5500 | 4750 | 4000 | 5300 | 4650 | 1500 | 5400 | 5100 | - | - | |
| Mumbai | 4500 | 5500 | 5000 | 4500 | 5800 | 5150 | 4500 | 5200 | 5000 | 4850 | 5900 | |
| Indore | 1000 | 4300 | 2650 | 1000 | 4500 | 2750 | 2000 | 4750 | 3750 | 3500 | 4000 | |
| Bangalore | 3000 | 5000 | 4000 | 3000 | 5000 | 4000 | 3000 | 4000 | 3500 | 5600 | 6000 | |
| Ahmednagar | 2000 | 6000 | 4000 | 2000 | 6000 | 4000 | - | - | - | - | - | |
| Solapur | 3500 | 5200 | 4350 | 3500 | 5000 | 4250 | 1000 | 5600 | 3300 | - | - | |

(Source: #Agriwatch,*Agmarknet)

Onion Arrivals in Major Markets:

| Arrivals in Qtls | Ahmadabad | Pune | Mumbai | Delhi | Indore | Bangalore | Ahmednagar | Solapur |
|-------------------------|-----------|------|--------|-------|--------|-----------|------------|---------|
| 02nd Sept * | 4656 | 4500 | 10500 | 9000 | 5000 | 26000 | 3250 | 4000 |
| 01th Sept * | 2775 | 7500 | 11250 | 10200 | 5000 | 32500 | 3250 | 4500 |
| 01 st Sept # | 2775 | 3550 | 7380 | 8611 | 1055 | 34240 | - | 650 |

(Source: *Agriwatch, # Agmarknet)

Disclaime

The information contained in this document has been compiled by Agriwatch from sources believed to be reliable, such as NHB, Agmarknet, etc. and directly from traders in mandis. However, users of this data are requested to use the information with due caution and crosscheck with other sources. This document is not, and should not be construed as an offer to sell or buy any commodities. This document may not be reproduced, distributed or published without the express consent of SFAC



