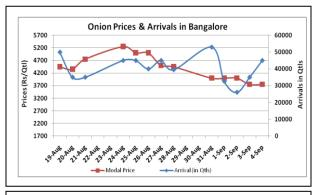
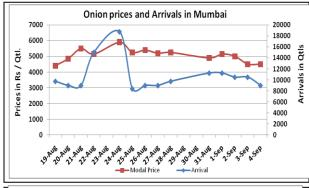
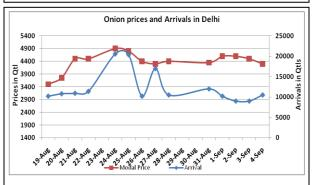
Onion Fundamentals:

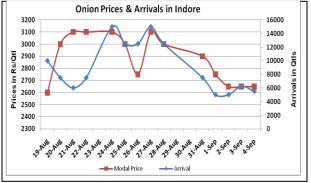
- In Delhi, onion is arriving in market from Pakistan, Maharashtra, Karnataka, M.P and Rajasthan. Approximately 50% onion is arriving in market from Rajasthan.
- In Delhi market approximately 35% fresh onion is arriving in market from Karnataka and smaller quantity from Maharashtra.
- In Lasalgaon, during the week period modal prices were trading at Rs 4700/ quintal compared to last year price of Rs 1600/ quintal during same time.
- Across the country prices of onion are coming down from last one week due to strict decision taken by Government against exports, hoarders and import of onion. Secondly fresh crop from A.P and Karnataka and availability of imported onion.

Onion wholesale Prices & Arrivals in Producing & Consumption Centers









(Source: AGRIWATCH)

Note: The above graph is made on data collected by Agriwatch through private sources because Agmarknet data are not consistent and lots of gaps in reporting.

Onion Prices & Arrivals in Major Mandis as on 04. Sept. 2015

Mandis	Nashik	Lasalgaon	Pimpalgaon	Niphad	Pune	Indore	Delhi	Bangalore
Price (Rs/Qtl)	4000-4500	4500-5500	4000-4500	Closed	4200-5200	1000-4300	3000-5000	3000-4500
Arrivals (Qtl)	200	3820	5625	Closed	6000	5500	10500	45000

Onion Prices & Arrivals in Major Mandis as on 03. Sept. 2015

Mandis		Nashik Lasalgaon		Pimpalgaon	Niphad	Pune	Indore	Delhi	Bangalore
	Price (Rs/Qtl)	4000-4500	4200-5000	4200-4500	2000-4500	4300-5200	1000-4300	4000-4900	3000-4500
	Arrivals (Qtl)	200	2000	7500	1000	4500	6250	9000	35000

(Source: AGRIWATCH)





Wholesale and Retail Prices in Major Markets:

	Wholesale Prices										Retail Prices
Prices in Rs/Quintal 04.Sept.2015#				0:	03.Sept.2015#			Agmarknet 3 rd Sept.2015*			Consum er Affairs 4 th Sept.
Market	Min. Price	Max. Price	Modal Price	Min. Price	Max. Price	Modal Price	Min. Price	Max. Price	Modal Price	Modal Price	Modal Price
Delhi	3000	5000	4300	4000	4900	4500	1250	5000	3754	3063	5900
Lasalgaon	4500	5500	4500	4200	5000	4600	-	-	-	-	-
Pimpalgaon	4000	4500	4200	4200	4500	4350	-	-	-	-	•
Pune	4200	5200	4700	4300	5200	4750	1500	5200	4900	-	•
Mumbai	3500	5500	4500	3500	5500	4500	4500	5200	5000	5000	5900
Indore	1000	4300	2650	1000	4300	2650	1500	4500	3500	3500	4000
Bangalore	3000	4500	3750	3000	4500	3750	3000	4000	3500	5400	5800
Ahmednagar	4000	4800	4400	4000	4800	4400	2500	5100	4500	-	-
Solapur	2000	4500	3250	2000	5000	3500	1000	5300	3000	-	-

(Source: #Agriwatch, *Agmarknet)

Onion Arrivals in Major Markets:

Arrivals in Qtls	Ahmadabad	Pune	Mumbai	Delhi	Indore	Bangalore	Ahmednagar	Solapur
04th Sept *	Closed	6000	9000	10500	5500	45000	2500	3000
03rd Sept *	3410	4500	10500	9000	6250	35000	2500	3500
03rd Sept #	3600	3510	6870	10485	1752	39890	3520	340

(Source: *Agriwatch, #Agmarknet)

Dis cla ime

The information contained in this document has been compiled by Agriwatch from sources believed to be reliable, such as NHB, Agmarknet, etc. and directly from traders in mandis. However, users of this data are requested to use the information with due caution and crosscheck with other sources. This document is not, and should not be construed as an offer to sell or buy any commodities. This document may not be reproduced, distributed or published without the express consent of SFAC



