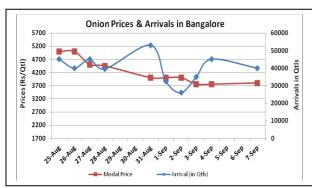
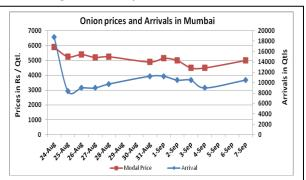
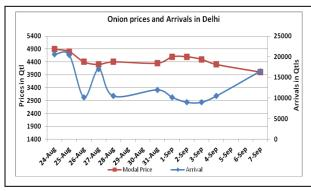
Onion Fundamentals:

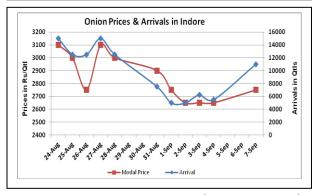
- In Delhi, modal prices of onion have come down to Rs 4000/ quintal from Rs 4600/ quintal in last one week.
- In Delhi market approximately 35% fresh onion is arriving in market from Karnataka and smaller quantity from Maharashtra.
- In Lasalgaon, during the week period modal prices were trading at Rs 4700/ quintal compared to last year price of Rs 1600/ quintal during same time.
- Across the country prices of onion are coming down from last one week due to strict decision taken by Government against exports, hoarders and import of onion. Secondly fresh crop from A.P and Karnataka and availability of imported onion.

Onion wholesale Prices & Arrivals in Producing & Consumption Centers









(Source: AGRIWATCH)

Note: The above graph is made on data collected by Agriwatch through private sources because Agmarknet data are not consistent and lots of gaps in reporting.

Onion Prices & Arrivals in Major Mandis as on 07. Sept. 2015

Mandis	Nashik	Lasalgaon	Pimpalgaon	Niphad	Pune	Indore	Delhi	Bangalore
Price (Rs/Qtl)	3500-4500	4500-5100	-	2200-4500	4300-5300	1000-4500	2500-4500	3000-4600
Arrivals (Qtl)	200	2600	-	500	3750	11000	16500	15000

Onion Prices & Arrivals in Major Mandis as on 04.Sept.2015

Mandis	Nashik	Lasalgaon	Pimpalgaon	Niphad	Pune	Indore	Delhi	Bangalore	
Price (Rs/Qtl)	4000-4500	4500-5500	4000-4500	Closed	4200-5200	1000-4300	3000-5000	3000-4500	
Arrivals (Qtl)	200	3820	5625	Closed	6000	5500	10500	45000	

(Source: AGRIWATCH)





Market Intelligence System

Daily Onion Report 08 September 2015

Wholesale and Retail Prices in Major Markets:

	Wholesale Prices											
Prices in Rs/Quintal	07.Sept.2015#			04.Sept.2015#			Agmarknet 4 th Sept.2015*			Consum er Affairs 7 th Sept.	Consum er Affairs 7 th Sept.	
Market	Min. Price	Max. Price	Modal Price	Min. Price	Max. Price	Modal Price	Min. Price	Max. Price	Modal Price	Modal Price	Modal Price	
Delhi	2500	4500	4000	3000	5000	4300	1250	4875	3633	3063	6000	
Lasalgaon	4500	5100	4800	4500	5500	4500	2500	4749	4400	-	-	
Pimpalgaon	-	-	-	4000	4500	4200	2400	4701	4351	-	-	
Pune	4300	5300	4800	4200	5200	4700	-	-	-	-	-	
Mumbai	4500	5500	5000	3500	5500	4500	3300	5000	4150	5000	5900	
Indore	1000	4500	2750	1000	4300	2650	-	-	-	3500	4000	
Bangalore	3000	4600	3800	3000	4500	3750	3000	4000	3500	NR	NR	
Ahmednagar	4500	5200	4850	4000	4800	4400	-	-	-	-	-	
Solapur	2000	5600	3800	2000	4500	3250	700	5350	3100	-	-	

(Source: #Agriwatch, *Agmarknet)

Onion Arrivals in Major Markets:

Arrivals in Qtls	Ahmadabad	Pune	Mumbai	Delhi	Indore	Bangalore	Ahmednagar	Solapur
07th Sept *	2526	3750	10500	16500	11000	40000	1500	4000
04th Sept *	Closed	6000	9000	10500	5500	45000	2500	3000
04th Sept #	1380	-	8800	8197	-	49630	-	960

(Source: *Agriwatch, # Agmarknet)

Disclaime

The information contained in this document has been compiled by Agriwatch from sources believed to be reliable, such as NHB, Agmarknet, etc. and directly from traders in mandis. However, users of this data are requested to use the information with due caution and crosscheck with other sources. This document is not, and should not be construed as an offer to sell or buy any commodities. This document may not be reproduced, distributed or published without the express consent of SFAC



