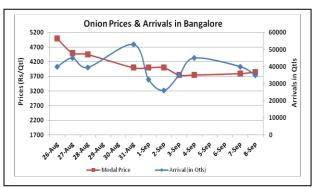
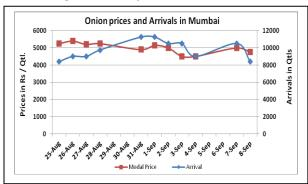
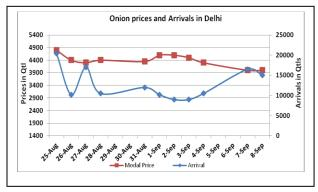
#### **Onion Fundamentals:**

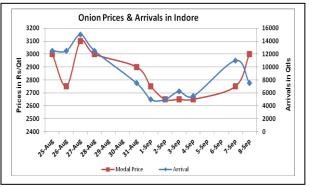
- In Delhi, modal prices of onion have come down to Rs 4000/ quintal from Rs 4600/ quintal in last one week.
- In Delhi market approximately 35% fresh onion is arriving in market from Karnataka and smaller quantity from Maharashtra.
- In Lasalgaon, during the week period modal prices were trading at Rs 4700/ quintal compared to last year price of Rs 1600/ quintal during same time.
- Across the country prices of onion are coming down from last one week due to strict decision taken by Government against exports, hoarders and import of onion. Secondly fresh crop from A.P and Karnataka and availability of imported onion.

### Onion wholesale Prices & Arrivals in Producing & Consumption Centers









(Source: AGRIWATCH)

Note: The above graph is made on data collected by Agriwatch through private sources because Agmarknet data are not consistent and lots of gaps in reporting.

### Onion Prices & Arrivals in Major Mandis as on 08. Sept. 2015

Mandis	Nashik	Lasalgaon	Pimpalgaon	Niphad	Pune	Indore	Delhi	Bangalore
Price (Rs/Qtl)	3500-4500	4500-5000	4300-5100	2800-5200	4500-5500	1000-5000	2200-4800	3000-4700
Arrivals (Qtl)	150	2000	5000	725	6000	7500	15000	35000

Onion Prices & Arrivals in Major Mandis as on 07. Sept. 2015

I	Mandis	Nashik	Lasalgaon	Pimpalgaon	Niphad	Pune	Indore	Delhi	Bangalore
	Price (Rs/Qtl)	3500-4500	4500-5100	-	2200-4500	4300-5300	1000-4500	2500-4500	3000-4600
	Arrivals (Qtl)	200	2600	-	500	3750	11000	16500	15000

(Source: AGRIWATCH)





# **Market Intelligence System**

# Daily Onion Report 09 September 2015

### Wholesale and Retail Prices in Major Markets:

Wholesale Prices										Retail Prices	
Prices in Rs/Quintal 08.Sept.2015#			07.Sept.2015#			Agmarknet 7 <sup>th</sup> Sept.2015*			Consum er Affairs 8 <sup>th</sup> Sept.	Consum er Affairs 8 <sup>th</sup> Sept.	
Market	Min. Price	Max. Price	Modal Price	Min. Price	Max. Price	Modal Price	Min. Price	Max. Price	Modal Price	Modal Price	Modal Price
Delhi	2200	4800	4000	2500	4500	4000	1375	4750	3596	3125	NR
Lasalgaon	4500	5000	4750	4500	5100	4800	2600	5051	4500	-	-
Pimpalgaon	4300	5100	4200	-	-	-	2000	5144	4551	-	-
Pune	4500	5500	5000	4300	5300	4800	1500	5100	4800	-	-
Mumbai	4000	5500	4750	4500	5500	5000	4100	5000	4800	4550	5600
Indore	1000	5000	3000	1000	4500	2750	1500	4500	3500	3500	4000
Bangalore	3000	4700	3850	3000	4600	3800	3000	4400	3700	NR	NR
Ahmednagar	4500	5200	4850	4500	5200	4850	1000	6000	4500	-	-
Solapur	1000	6000	3500	2000	5600	3800	1000	5650	3200	-	-

(Source: #Agriwatch, \*Agmarknet)

## **Onion Arrivals in Major Markets:**

Arrivals in Qtls	Ahmadabad	Pune	Mumbai	Delhi	Indore	Bangalore	Ahmednagar	Solapur
08th Sept *	1820	6000	8400	15000	7500	35000	1500	4000
07th Sept *	2526	3750	10500	16500	11000	40000	1500	4000
07th Sept #	2526	3420	5250	4876	3270	40680	1320	1120

(Source: \*Agriwatch, # Agmarknet)

### Disclaimer

The information contained in this document has been compiled by Agriwatch from sources believed to be reliable, such as NHB, Agmarknet, etc. and directly from traders in mandis. However, users of this data are requested to use the information with due caution and crosscheck with other sources. This document is not, and should not be construed as an offer to sell or buy any commodities. This document may not be reproduced, distributed or published without the express consent of SFAC



