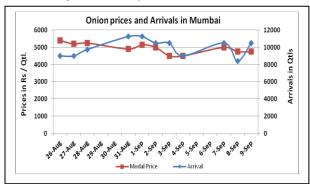
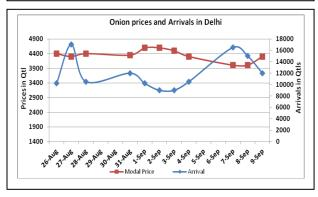
Onion Fundamentals:

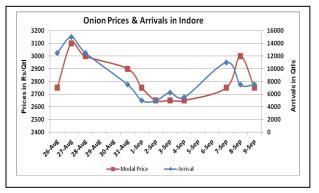
- In Delhi, modal prices of onion have increased on Wednesday and trading at Rs 4400/ quintal because of lower arrivals in market.
- In Delhi market approximately 35% fresh onion is arriving in market from Karnataka and smaller quantity from Maharashtra.
- In Lasalgaon, during the week period modal prices were trading at Rs 4700/ quintal compared to last year price of Rs 1600/ quintal during same time.
- Across the country prices of onion are coming down from last one week due to strict decision taken by Government against exports, hoarders and import of onion. Secondly fresh crop from A.P and Karnataka and availability of imported onion.

Onion wholesale Prices & Arrivals in Producing & Consumption Centers









(Source: AGRIWATCH)

Note: The above graph is made on data collected by Agriwatch through private sources because Agmarknet data are not consistent and lots of gaps in reporting.

Onion Prices & Arrivals in Major Mandis as on 09. Sept. 2015

	Mandis	Nashik	Lasalgaon	Pimpalgaon	Niphad	Pune	Indore	Delhi	Bangalore
	Price (Rs/Qtl)	4500-5000	4500-5500	3500-5400	2800-5450	4500-5500	500-5000	3000-5200	3500-5000
ĺ	Arrivals (Qtl)	150	1600	3300	875	6000	7500	12000	37500

Onion Prices & Arrivals in Major Mandis as on 08.Sept.2015

Mandis	Nashik	Nashik Lasalgaon		Niphad	Niphad Pune		Delhi	Bangalore
Price (Rs/Qtl)	3500-4500	4500-5000	4300-5100	2800-5200	4500-5500	1000-5000	2200-4800	3000-4700
Arrivals (Qtl)	150	2000	5000	725	6000	7500	15000	35000

(Source: AGRIWATCH)





Market Intelligence System

Daily Onion Report 10 September 2015

Wholesale and Retail Prices in Major Markets:

	Wholesale Prices										
Prices in Rs/Quintal	09.Sept.2015#			08.Sept.2015#			Agmarknet 8 th Sept.2015*			Consum er Affairs 9 th Sept.	Consum er Affairs 9 th Sept.
Market	Min. Price	Max. Price	Modal Price	Min. Price	Max. Price	Modal Price	Min. Price	Max. Price	Modal Price	Modal Price	Modal Price
Delhi	3000	5200	4300	2200	4800	4000	1500	4750	3591	3500	6000
Lasalgaon	4500	5500	5000	4500	5000	4750	2500	5226	4500	-	-
Pimpalgaon	3500	5400	4500	4300	5100	4200	-	-	-	-	-
Pune	4500	5500	5000	4500	5500	5000	2000	5300	5000	-	-
Mumbai	4000	5500	4750	4000	5500	4750	4300	5200	4900	4900	5800
Indore	500	5000	2750	1000	5000	3000	2000	5000	4000	4000	4400
Bangalore	3500	5000	4250	3000	4700	3850	3000	4600	3800	5000	5500
Ahmednagar	4500	5200	4850	4500	5200	4850	-	-	-	-	-
Solapur	1000	6000	3500	1000	6000	3500	1000	6100	3300	-	-

(Source: #Agriwatch,*Agmarknet)

Onion Arrivals in Major Markets:

Arrivals in Qtls	Ahmadabad	Pune	Mumbai	Delhi	Indore	Bangalore	Ahmednagar	Solapur
09th Sept *	1911	6000	10500	12000	7500	37500	1500	3000
08th Sept *	1820	6000	8400	15000	7500	35000	1500	4000
08th Sept #	1820	5000	4810	12496	1950	37260	NR	660

(Source: *Agriwatch, # Agmarknet)

Disclaime

The information contained in this document has been compiled by Agriwatch from sources believed to be reliable, such as NHB, Agmarknet, etc. and directly from traders in mandis. However, users of this data are requested to use the information with due caution and crosscheck with other sources. This document is not, and should not be construed as an offer to sell or buy any commodities. This document may not be reproduced, distributed or published without the express consent of SFAC



