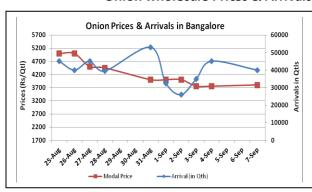
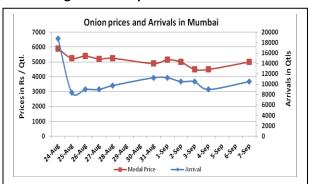
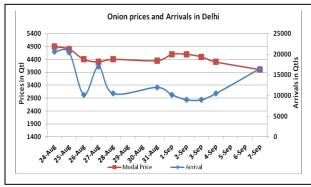
Onion Fundamentals:

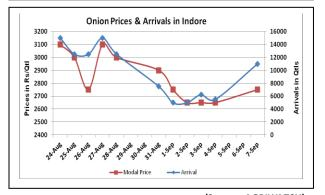
- In Delhi, modal prices of onion have come down to Rs 4000/ quintal from Rs 4600/ quintal in last one week
- In Delhi market approximately 35% fresh onion is arriving in market from Karnataka and smaller quantity from Maharashtra.
- In Lasalgaon, during the week period modal prices were trading at Rs 4700/ quintal compared to last year price of Rs 1600/ quintal during same time.
- Across the country prices of onion are coming down from last one week due to strict decision taken by Government against exports, hoarders and import of onion. Secondly fresh crop from A.P and Karnataka and availability of imported onion.

Onion wholesale Prices & Arrivals in Producing & Consumption Centers









(Source: AGRIWATCH)

Note: The above graph is made on data collected by Agriwatch through private sources because Agmarknet data are not consistent and lots of gaps in reporting.

Onion Prices & Arrivals in Major Mandis as on 10. Sept. 2015

Mandis	Nashik	Lasalgaon	Pimpalgaon	Niphad	Pune	Indore	Delhi	Bangalore
Price (Rs/Qtl)	4500-5000	5000-5400	Closed	2500-5200	4800-6000	1000-5000	3500-5000	3500-4800
Arrivals (Qtl)	200	1600	Closed	1000	4500	7500	7500	47500

Onion Prices & Arrivals in Major Mandis as on 09. Sept. 2015

Mandis	Nashik	Lasalgaon	Pimpalgaon	Niphad	Pune	Indore	Delhi	Bangalore
Price (Rs/Qtl)	4500-5000	4500-5500	3500-5400	2800-5450	4500-5500	500-5000	3000-5200	3500-5000
Arrivals (Qtl)	150	1600	3300	875	6000	7500	12000	37500

(Source: AGRIWATCH)





Wholesale and Retail Prices in Major Markets:

	Wholesale Prices										Retail Prices Consum er Affairs 9 th Sept.
Prices in Rs/Quintal 10.Sept.2015#				09	09.Sept.2015#			Agmarknet 9 th Sept.2015*			
Market	Min. Price	Max. Price	Modal Price	Min. Price	Max. Price	Modal Price	Min. Price	Max. Price	Modal Price	Modal Price	Modal Price
Delhi	3500	5000	4500	3000	5200	4300	1750	5250	3910	3500	1900
Lasalgaon	5000	5400	5200	4500	5500	5000	3100	5426	4850	-	-
Pimpalgaon	Closed	Closed	Closed	3500	5400	4500	-	-	-	-	•
Pune	4800	6000	5400	4500	5500	5000	-	-	-	-	•
Mumbai	4000	5500	4750	4000	5500	4750	4400	6500	5500	4600	2000
Indore	1000	5000	3000	500	5000	2750	1500	4750	3750	4000	1000
Bangalore	3500	4800	4150	3500	5000	4250	3000	4600	3800	NR	NR
Ahmednagar	5500	6200	5850	4500	5200	4850	-	-	-	-	-
Solapur	500	6500	3500	1000	6000	3500	1000	6500	3400	-	-

(Source: #Agriwatch, *Agmarknet)

Onion Arrivals in Major Markets:

Arrivals in Qtls	Ahmadabad	Pune	Mumbai	Delhi	Indore	Bangalore	Ahmednagar	Solapur
10th Sept *	2928	4500	9900	7500	7500	47500	1000	3500
09th Sept *	1911	6000	10500	12000	7500	37500	1500	3000
09th Sept #	2775	4420	1610	7670	2257	38490	NR	1400

(Source: *Agriwatch, #Agmarknet)

Dis cla ime

The information contained in this document has been compiled by Agriwatch from sources believed to be reliable, such as NHB, Agmarknet, etc. and directly from traders in mandis. However, users of this data are requested to use the information with due caution and crosscheck with other sources. This document is not, and should not be construed as an offer to sell or buy any commodities. This document may not be reproduced, distributed or published without the express consent of SFAC



