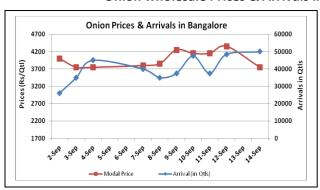
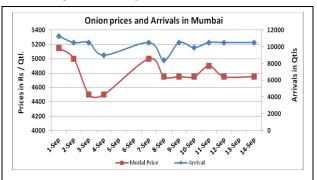
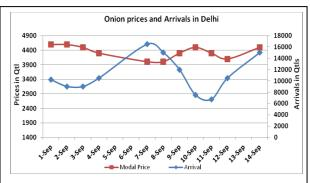
Onion Fundamentals:

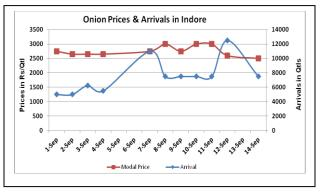
- Fresh arrivals are arriving in market from Karnataka, A.P and smaller quantity from few parts of Maharashtra. In coming weeks kharif arrivals from Maharashtra is expected to pick up pace.
- In Delhi, modal prices during the week period were trading around Rs 3910/ quintal compared to last year's Rs 1775/ quintal during same time.
- In Delhi market approximately 35% fresh onion is arriving in market from Karnataka and smaller quantity from Maharashtra.
- In Lasalgaon, during the week period modal prices were trading at Rs 4600/ quintal compared to last year price of Rs 1600/ quintal during same time.

Onion wholesale Prices & Arrivals in Producing & Consumption Centers









(Source: AGRIWATCH)

Note: The above graph is made on data collected by Agriwatch through private sources because Agmarknet data are not consistent and lots of gaps in reporting.

Onion Prices & Arrivals in Major Mandis as on 14. Sept. 2015

Mandis	Nashik	Lasalgaon	Pimpalgaon	Niphad	Pune	Indore	Delhi	Bangalore
Price (Rs/Qtl)	4500-5000	3000-4700	4100-4500	2700-4600	4000-5500	500-4500	3500-5000	2500-5000
Arrivals (Qtl)	100	2500	8750	1000	4500	7500	15000	50000

Onion Prices & Arrivals in Major Mandis as on 12.Sept.2015

Mandis	Nashik	Lasalgaon	Pimpalgaon	Niphad	Pune	Indore	Delhi	Bangalore
Price (Rs/Qtl)	Closed	Closed	Closed	Closed	Closed	500-4700	3200-4500	3500-5200
Arrivals (Qtl)	Closed	Closed	Closed	Closed	Closed	12500	10500	48500

(Source: AGRIWATCH)





Market Intelligence System

Daily Onion Report 15 September 2015

Wholesale and Retail Prices in Major Markets:

Wholesale Prices										Retail Prices	
Prices in Rs/Quintal	14.Sept.2015#			12.Sept.2015#			Agmarknet 12 th Sept.2015*			Consume r Affairs 14 th Sept.	Consumer Affairs 14 th Sept.
Market	Min.	Max.	Modal	Min.	Max.	Modal	Min.	Max.	Modal	Modal	Modal
a.r.o.	Price	Price	Price	Price	Price	Price	Price	Price	Price	Price	Price
Delhi	3500	5000	4500	3200	4500	4100	-	-	-	4000	6000
Lasalgaon	3000	4700	3850	Closed	Closed	Closed	-	-	-	-	-
Pimpalgaon	4100	4500	4300	Closed	Closed	Closed	-	-	-	-	-
Pune	4000	5500	4750	Closed	Closed	Closed	-	-	-	-	-
Mumbai	4000	5500	4750	4000	5500	4750	-	-	-	5100	5800
Indore	500	4500	2500	500	4700	2600	1500	4750	4000	4000	4400
Bangalore	2500	5000	3750	3500	5200	4350	-	-	-	5400	6000
Ahmednagar	4500	5500	5000	1000	6300	3650	-	-	-	-	-
Solapur	1000	6000	3500	900	5800	3350	-	-	-	-	-

(Source: #Agriwatch,*Agmarknet)

Onion Arrivals in Major Markets:

Arrivals in Qtls	Ahmadabad	Pune	Mumbai	Delhi	Indore	Bangalore	Ahmednagar	Solapur
14th Sept *	NR	4500	10500	15000	7500	50000	1300	8000
12th Sept *	3503	Closed	10500	10500	12500	48500	2850	4000
12th Sept #	3503	NR	8860	NR	2657	NR	NR	NR

(Source: *Agriwatch, # Agmarknet)

Disclaimer

The information contained in this document has been compiled by Agriwatch from sources believed to be reliable, such as NHB, Agmarknet, etc. and directly from traders in mandis. However, users of this data are requested to use the information with due caution and crosscheck with other sources. This document is not, and should not be construed as an offer to sell or buy any commodities. This document may not be reproduced, distributed or published without the express consent of SFAC



