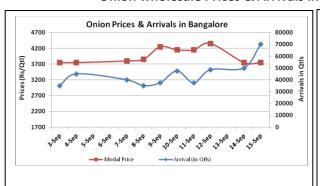
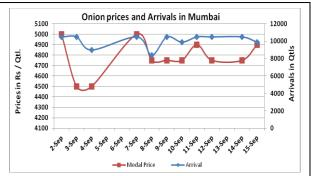
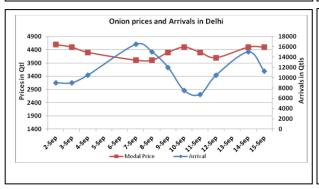
#### **Onion Fundamentals:**

- Fresh arrivals are arriving in market from Karnataka, A.P and smaller quantity from few parts of Maharashtra. In coming weeks kharif arrivals from Maharashtra is expected to pick up pace.
- According to trade sources kharif onion acreage is expected to be lesser than last year due to lesser rains but expected that area may be covered up in late kharif area.
- In Delhi, modal prices during the week period were trading around Rs 3910/ quintal compared to last year's Rs 1775/ quintal during same time.
- In Delhi market approximately 45% fresh onion is arriving in market from Karnataka and smaller quantity from Maharashtra.

### Onion wholesale Prices & Arrivals in Producing & Consumption Centers









(Source: AGRIWATCH)

Note: The above graph is made on data collected by Agriwatch through private sources because Agmarknet data are not consistent and lots of gaps in reporting.

#### Onion Prices & Arrivals in Major Mandis as on 15. Sept. 2015

Mandis	Nashik	Lasalgaon	Pimpalgaon	Niphad	Pune	Indore	Delhi	Bangalore
Price (Rs/Qtl)	4500-4700	3000-5000	4100-5500	2300-4500	4500-5500	1000-4300	3500-5000	2500-5000
Arrivals (Qtl)	150	2000	5000	625	6000	7500	11250	70000

## Onion Prices & Arrivals in Major Mandis as on 14.Sept.2015

Mandis	Nashik	Lasalgaon	Pimpalgaon	Niphad	Pune	Indore	Delhi	Bangalore
Price (Rs/Qtl)	4500-5000	3000-4700	4100-4500	2700-4600	4000-5500	500-4500	3500-5000	2500-5000
Arrivals (Qtl)	100	2500	8750	1000	4500	7500	15000	50000

(Source: AGRIWATCH)





## **Market Intelligence System**

# **Daily Onion Report**

16 September 2015

## Wholesale and Retail Prices in Major Markets:

Wholesale Prices									Retail Prices		
Prices in Rs/Quintal	15.Sept.2015#			14.Sept.2015#			Agmarknet 14 <sup>th</sup> Sept.2015*			Consume r Affairs 15 <sup>th</sup> Sept.	Consumer Affairs 15 <sup>th</sup> Sept.
Market	Min.	Max.	Modal	Min.	Max.	Modal	Min.	Max.	Modal	Modal	Modal
Warket	Price	Price	Price	Price	Price	Price	Price	Price	Price	Price	Price
Delhi	3500	5000	4500	3500	5000	4500	-	-	-	4125	6000
Lasalgaon	3000	5000	4000	3000	4700	3850	2860	4599	4240	-	-
Pimpalgaon	4100	5500	4800	4100	4500	4300	-	-	-	-	-
Pune	4500	5500	5000	4000	5500	4750	1500	5500	5300	-	-
Mumbai	4000	5800	4900	4000	5500	4750	4400	5300	5100	5100	5800
Indore	1000	4300	2650	500	4500	2500	1500	4500	3750	4000	4400
Bangalore	2500	5000	3750	2500	5000	3750	3000	4600	3800	5200	5500
Ahmednagar	4500	5500	5000	4500	5500	5000	-	-	-	-	-
Solapur	1000	5500	3250	1000	6000	3500	-	-	-	-	-

(Source: #Agriwatch,\*Agmarknet)

## **Onion Arrivals in Major Markets:**

Arrivals in Qtls	Ahmadabad	Pune	Mumbai	Delhi	Indore	Bangalore	Ahmednagar	Solapur
15th Sept *	2062	6000	9900	11250	7500	70000	1300	8000
14th Sept *	-	4500	10500	15000	7500	50000	1300	8000
14th Sept #	-	4960	7500	-	2130	102450	-	-

(Source: \*Agriwatch, # Agmarknet)

### Disclaimer

The information contained in this document has been compiled by Agriwatch from sources believed to be reliable, such as NHB, Agmarknet, etc. and directly from traders in mandis. However, users of this data are requested to use the information with due caution and crosscheck with other sources. This document is not, and should not be construed as an offer to sell or buy any commodities. This document may not be reproduced, distributed or published without the express consent of SFAC



