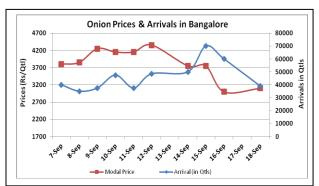
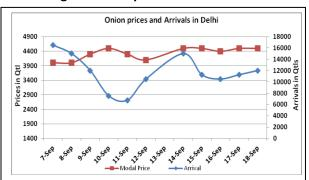
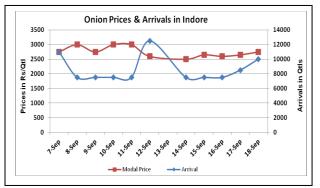
### **Onion Fundamentals:**

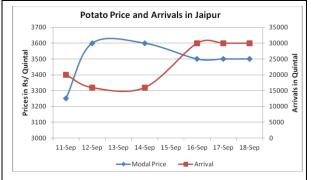
- In Delhi, modal prices during the week period were trading around Rs 4209/ quintal compared to last year's Rs 1713/ quintal during same time.
- According to trade sources kharif onion acreage is expected to be lesser than last year due to lesser rains but expected that area may be covered up in late kharif area.
- In Maharashtra as per state government late kharif targeted area is 95688 hectares. As on 14.9.2015 approximately 32860 hectares of area is sown.
- In Bangalore, lower arrivals reported in market due to festival season. Arrivals are expected to be similar in coming days.

### **Onion wholesale Prices & Arrivals in Producing & Consumption Centers**









(Source: AGRIWATCH)

Note: The above graph is made on data collected by Agriwatch through private sources because Agmarknet data are not consistent and lots of gaps in reporting.

### Onion Prices & Arrivals in Major Mandis as on 18. Sept. 2015

Mandis	Nashik	Lasalgaon	Pimpalgaon	Niphad	Pune	Indore	Delhi	Bangalore
Price (Rs/Qtl)	Closed	Closed	Closed	Closed	3500-4800	1000-4500	2800-4800	2000-4200
Arrivals (Qtl)	Closed	Closed	Closed	Closed	7500	10000	12000	39000

Onion Prices & Arrivals in Major Mandis as on 17.Sept.2015

			•					
Mandis	Nashik	Lasalgaon	Pimpalgaon	Niphad	Pune	Indore	Delhi	Bangalore
Price (Rs/Qtl)	4000-4500	Closed	Closed	Closed	4000-5000	1000-4300	3500-5000	Closed
Arrivals (Qtl)	50	Closed	Closed	Closed	7500	8500	11250	Closed

(Source: AGRIWATCH)





# **Market Intelligence System**

## Daily Onion Report 19 September 2015

### Wholesale and Retail Prices in Major Markets:

Wholesale Prices										Retail Prices	
Prices in Rs/Quintal	18.Sept.2015#			17.Sept.2015#			Agmarknet 17 <sup>th</sup> Sept.2015*			Consumer Affairs 18 <sup>th</sup> Sept.	Consumer Affairs 18 <sup>th</sup> Sept.
Market	Min. Price	Max. Price	Modal Price	Min. Price	Max. Price	Modal Price	Min. Price	Max. Price	Modal Price	Modal Price	Modal Price
Delhi	2800	4800	4500	3500	5000	4500	3250	5000	4320	4125	5900
Lasalgaon	Closed	Closed	Closed	Closed	Closed	Closed	-	-	-	-	-
Pimpalgaon	Closed	Closed	Closed	Closed	Closed	Closed	-	-	-	-	-
Pune	Closed	Closed	Closed	Closed	Closed	Closed	-	-	-	-	-
Mumbai	Closed	Closed	Closed	4000	5500	4750	-	-	-	5100	5900
Indore	1000	4500	2750	1000	4300	2650	1500	4500	4000	4000	4400
Bangalore	2000	4200	3100	Closed	Closed	Closed	-	-	-	5200	5500
Ahmednagar	3800	4500	4150	3800	4500	4150	-	-	-	-	-
Solapur	500	4000	2250	500	4000	2250	-	-	-	-	-

(Source: #Agriwatch, \*Agmarknet)

### **Onion Arrivals in Major Markets:**

Arrivals in Qtls	Ahmadabad	Pune	Mumbai	Delhi	Indore	Bangalore	Ahmednagar	Solapur
18th Sept *	4733	7500	Closed	12000	10000	39000	2500	8000
17th Sept *	1454	7500	13500	11250	8500	Closed	2500	6000
17th Sept #	4569	-	-	6432	2587	-	-	-

(Source: \*Agriwatch, # Agmarknet)

#### Disclaime

The information contained in this document has been compiled by Agriwatch from sources believed to be reliable, such as NHB, Agmarknet, etc. and directly from traders in mandis. However, users of this data are requested to use the information with due caution and crosscheck with other sources. This document is not, and should not be construed as an offer to sell or buy any commodities. This document may not be reproduced, distributed or published without the express consent of SFAC



