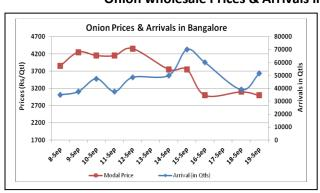
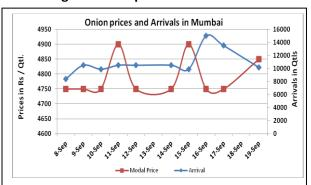
Onion Fundamentals:

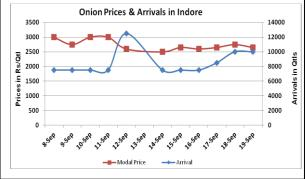
- In Delhi, modal prices during the week period were trading around Rs 4000/ quintal compared to last year's Rs 1800/ quintal during same time.
- According to trade sources kharif onion acreage is expected to be lesser than last year due to lesser rains but expected that area may be covered up in late kharif area.
- In Maharashtra as per state government, late kharif targeted area is 95688 hectares. As on 14.9.2015 approximately 32860 hectares of area is sown.
- In Bangalore, modal prices are hovering around Rs 3000/ quintal compared to last year's Rs 1800/ quintal during same time.

Onion wholesale Prices & Arrivals in Producing & Consumption Centers









(Source: AGRIWATCH)

Note: The above graph is made on data collected by Agriwatch through private sources because Agmarknet data are not consistent and lots of gaps in reporting.

Onion Prices & Arrivals in Major Mandis as on 19. Sept. 2015

Mandis	Nashik	Lasalgaon	Pimpalgaon	Niphad Pune		Indore	Delhi Bangalore	
Price (Rs/Qtl)	4000-4500	Closed	Closed	Closed	Closed	1000-4300	3000-4500	2000-4000
Arrivals (Qtl)	50	Closed	Closed	Closed	Closed	10000	15000	51500

Onion Prices & Arrivals in Major Mandis as on 18.Sept.2015

Mandis	Nashik	Lasalgaon	Pimpalgaon	Niphad	Pune	Indore	Delhi	Bangalore
Price (Rs/Qtl)	Closed	Closed	Closed	Closed	3500-4800	1000-4500	2800-4800	2000-4200
Arrivals (Qtl)	Closed	Closed	Closed	Closed	7500	10000	12000	39000

(Source: AGRIWATCH)





Market Intelligence System

Daily Onion Report 21 September 2015

Wholesale and Retail Prices in Major Markets:

Wholesale Prices									Retail Prices		
Prices in Rs/Quintal	19.Sept.2015#			18.Sept.2015#			Agmarknet 18 th Sept.2015*			Consumer Affairs 18 th Sept.	Consumer Affairs 18 th Sept.
Market	Min. Max. Modal Price Price Price			Min. Price	Max. Price	Modal Price	Min. Price	Max. Price	Modal Price	Modal Price	Modal Price
Delhi	3000	4500	4000	2800	4800	4500	3250	5000	4317	4125	5900
Lasalgaon	Closed	Closed	Closed	Closed	Closed	Closed	-	-	-	-	-
Pimpalgaon	Closed	Closed	Closed	Closed	Closed	Closed	-	-	-	-	-
Pune	Closed	Closed	Closed	Closed	Closed	Closed	1000	5100	4800	-	-
Mumbai	4400	5300	4850	Closed	Closed	Closed	225	5400	2500	5100	5900
Indore	1000	4300	2650	1000	4500	2750	1000	4000	3500	4000	4400
Bangalore	2000	4000	3000	2000	4200	3100	3000	4400	3700	5200	5500
Ahmednagar	4000	4500	4250	3800	4500	4150	-	-	-	-	-
Solapur	500	4000	2250	500	4000	2250	225	5400	2500	-	-

(Source: #Agriwatch,*Agmarknet)

Onion Arrivals in Major Markets:

omon / arrado in major marketo.									
Arrivals in Qtls	Ahmadabad	Pune	Mumbai	Delhi	Indore	Bangalore	Ahmednagar	Solapur	
19th Sept *	3480	Closed	10173	15000	10000	51500	700	8000	
18th Sept *	4733	7500	Closed	12000	10000	39000	2500	8000	
18th Sept #	4733	6730	-	7443	2555	44720	-	6700	

(Source: *Agriwatch, # Agmarknet)

Disclaimer

The information contained in this document has been compiled by Agriwatch from sources believed to be reliable, such as NHB, Agmarknet, etc. and directly from traders in mandis. However, users of this data are requested to use the information with due caution and crosscheck with other sources. This document is not, and should not be construed as an offer to sell or buy any commodities. This document may not be reproduced, distributed or published without the express consent of SFAC



