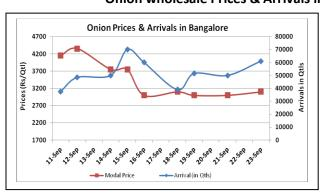
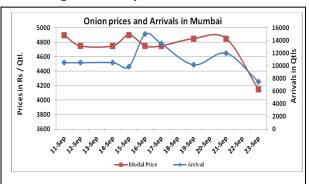
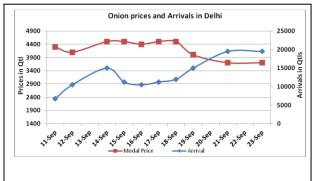
Onion Fundamentals:

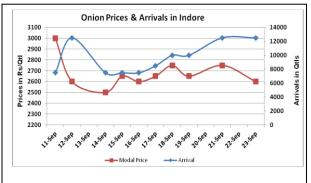
- In Delhi, onion is arriving in market from Maharashtra, Karnataka, A.P, M.P, Gujarat and Pakistan/Afghanistan.
- According to trade sources kharif onion acreage is expected to be lesser than last year due to lesser rains but expected that area may be covered up in late kharif area.
- In Bangalore, modal prices are hovering around Rs 3000/ quintal compared to last year's Rs 1800/ quintal during same time.
- In Bangalore, 95% onion is arriving from local region only and rest 5% is arriving in market from Maharashtra. Local small onion is fetching lowest price of Rs 1500-Rs 2000/ quintal.

Onion wholesale Prices & Arrivals in Producing & Consumption Centers









(Source: AGRIWATCH)

Note: The above graph is made on data collected by Agriwatch through private sources because Agmarknet data are not consistent and lots of gaps in reporting.

Onion Prices & Arrivals in Major Mandis as on 22. Sept. 2015

Mandis	Nashik	Lasalgaon	Pimpalgaon	Niphad Pune		Indore	Delhi	Bangalore
Price (Rs/Qtl)	3000-3500	4000-4200	4500-5000	1700-4500	3000-4000	1000-4200	2200-4700	2000-4200
Arrivals (Qtl)	200	2400	6250	625	9000	12500	21450	61000

Onion Prices & Arrivals in Major Mandis as on 21.Sept.2015

Mandis	Nashik	Lasalgaon	Pimpalgaon	Niphad	Pune	Indore	Delhi	Bangalore
Price (Rs/Qtl)	3000-3600	3500-4500	4000-5000	1700-4000	3000-4700	1000-4500	3000-4500	2000-4000
Arrivals (Qtl)	200	1000	-4875	1000	10500	12500	19500	50000
							/6	

(Source: AGRIWATCH)





Market Intelligence System

Daily Onion Report 23 September 2015

Wholesale and Retail Prices in Major Markets:

	Wholesale Prices										Retail Prices
Prices in Rs/Quintal	22.Sept.2015#			21.Sept.2015#			Agmarknet 21 th Sept.2015*			Consumer Affairs 22 nd Sept.	Consumer Affairs 22 nd Sept.
Market			Modal Price	Min. Price	Max. Price	Modal Price	Min. Price	Max. Price	Modal Price	Modal Price	Modal Price
Delhi	2200	4700	3500	3000	4500	3700	2500	4625	3826	3575	5900
Lasalgaon	4000	4200	4100	3500	4500	4000	-	-	-	-	-
Pimpalgaon	4500	5000	4750	4000	5000	4500	3000	4399	3851	-	-
Pune	3000	4000	3500	3000	4700	3850	-	-	-	-	-
Mumbai	3500	4800	4150	4500	5200	4850	-	-	-	5000	5900
Indore	1000	4200	2600	1000	4500	2750	1500	4250	3250	4000	4400
Bangalore	2000	4200	3100	2000	4000	3000	3000	4200	3600	5200	5600
Ahmednagar	4000	4700	4350	4000	4700	4350	-	-	-	-	-
Solapur	1000	4000	2500	1000	3500	2250	400	5500	2950	-	-

(Source: #Agriwatch,*Agmarknet)

Onion Arrivals in Major Markets:

Official Artifacts in Major Markets.									
Arrivals in Qtls	Ahmadabad	Pune	Mumbai	Delhi	Indore	Bangalore	Ahmednagar	Solapur	
22nd Sept *	3487	9000	7500	21450	12500	61000	700	22500	
21th Sept *	4242	10500	12000	19500	12500	50000	700	14000	
21th Sept #	4242	-	-	7683	2704	51190	-	9980	

(Source: *Agriwatch, # Agmarknet)

Disclaimer

The information contained in this document has been compiled by Agriwatch from sources believed to be reliable, such as NHB, Agmarknet, etc. and directly from traders in mandis. However, users of this data are requested to use the information with due caution and crosscheck with other sources. This document is not, and should not be construed as an offer to sell or buy any commodities. This document may not be reproduced, distributed or published without the express consent of SFAC



