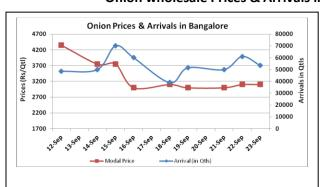
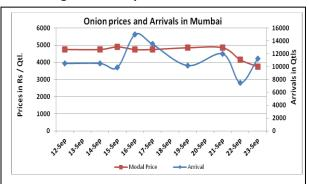
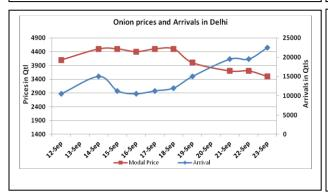
Onion Fundamentals:

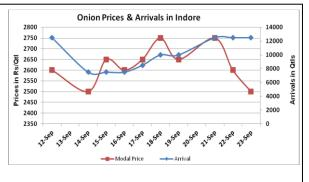
- In Delhi, onion is arriving in market from Maharashtra, Karnataka, A.P, M.P, Gujarat and Pakistan/Afghanistan.
- According to trade sources kharif onion acreage is expected to be lesser than last year due to lesser rains but expected that area may be covered up in late kharif area.
- In Bangalore, modal prices are hovering around Rs 3000/ quintal compared to last year's Rs 1800/ quintal during same time.
- In Bangalore, 95% onion is arriving from local region only and rest 5% is arriving in market from Maharashtra. Local small onion is fetching lowest price of Rs 1500-Rs 2000/ quintal.

Onion wholesale Prices & Arrivals in Producing & Consumption Centers









(Source: AGRIWATCH)

Note: The above graph is made on data collected by Agriwatch through private sources because Agmarknet data are not consistent and lots of gaps in reporting.

Onion Prices & Arrivals in Major Mandis as on 23. Sept. 2015

Mandis	Nashik	Lasalgaon	Pimpalgaon Niphad		Pune	Indore	Delhi	Bangalore
Price (Rs/Qtl)	3000-3500	3500-4000	4000-4500	1700-3200	3000-4500	500-4000	2500-4500	2000-4200
Arrivals (Qtl)	150	2500	4500	1000	12000	12500	22500	53500

Onion Prices & Arrivals in Major Mandis as on 22.Sept.2015

Mandis	Nashik	Lasalgaon	Pimpalgaon	Niphad	Pune	Indore	Delhi	Bangalore
Price (Rs/Qtl)	3000-3500	4000-4200	4500-5000	1700-4500	3000-4000	1000-4200	2200-4700	2000-4200
Arrivals (Qtl)	200	2400	6250	625	9000	12500	21450	61000

(Source: AGRIWATCH)





Market Intelligence System

Daily Onion Report 24 September 2015

Wholesale and Retail Prices in Major Markets:

Wholesale Prices									Retail Prices			
Prices in Rs/Quintal	23.Sept.2015#			22.Sept.2015#			Agmarknet 22 th Sept.2015*			Consumer Affairs 23 nd Sept.	Consumer Affairs 23 nd Sept.	
Market	Market Min.		Modal	Min.	Max.	Modal	Min.	Max.	Modal	Modal	Modal Price	
IVIGIRE	Price	Price	Price	Price	Price	Price	Price	Price	Price	Price	Wiodai Frice	
Delhi	2500	4500	3500	2200	4700	3500	2500	4563	3790	3250	5900	
Lasalgaon	3500	4000	2500	4000	4200	4100	2200	4300	3900	-	-	
Pimpalgaon	4000	4500	4250	4500	5000	4750	-	-	-	-	-	
Pune	3000	4500	3750	3000	4000	3500	1000	4500	4200	-	-	
Mumbai	3000	4500	3750	3500	4800	4150	4000	5000	4800	4800	5700	
Indore	500	4000	2250	1000	4200	2600	1500	4000	3250	4000	4400	
Bangalore	2000	4200	3100	2000	4200	3100	3000	4200	3600	5200	5600	
Ahmednagar	4000	4700	4350	4000	4700	4350	-	-	-	-	-	
Solapur	500	4000	2250	1000	4000	2500	200	5400	2200	-	-	

(Source: #Agriwatch, *Agmarknet)

Onion Arrivals in Major Markets:

Arrivals in Qtls	Ahmadabad	Pune	Mumbai	Delhi	Indore	Bangalore	Ahmednagar	Solapur
23nd Sept *	4752	12000	11250	22500	12500	53500	700	28000
22th Sept *	3487	9000	7500	21450	12500	61000	700	22500
22th Sept #	3487	11470	6800	17752	1530	61240	-	11960

(Source: *Agriwatch, # Agmarknet)

Disclaime

The information contained in this document has been compiled by Agriwatch from sources believed to be reliable, such as NHB, Agmarknet, etc. and directly from traders in mandis. However, users of this data are requested to use the information with due caution and crosscheck with other sources. This document is not, and should not be construed as an offer to sell or buy any commodities. This document may not be reproduced, distributed or published without the express consent of SFAC



