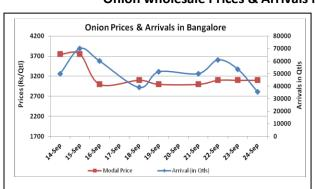
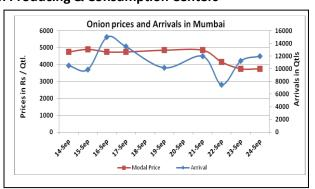
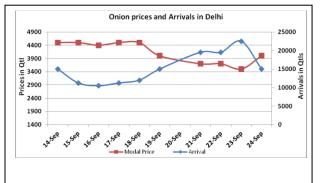
Onion Fundamentals:

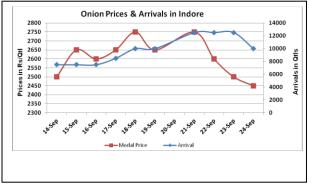
- In Delhi, onion is arriving in market from Maharashtra, Karnataka, A.P, M.P, Gujarat and Pakistan/Afghanistan.
- According to trade sources kharif onion acreage is expected to be lesser than last year due to lesser rains but expected that area may be covered up in late kharif area.
- In Bangalore, modal prices are hovering around Rs 3000/ quintal compared to last year's Rs 1800/ quintal during same time.
- In Bangalore, 95% onion is arriving from local region only and rest 5% is arriving in market from Maharashtra. Local small onion is fetching lowest price of Rs 1500-Rs 2000/ quintal.

Onion wholesale Prices & Arrivals in Producing & Consumption Centers









(Source: AGRIWATCH)

Note: The above graph is made on data collected by Agriwatch through private sources because Agmarknet data are not consistent and lots of gaps in reporting.

Onion Prices & Arrivals in Major Mandis as on 24. Sept. 2015

	Mandis	Nashik	Lasalgaon	Pimpalgaon	Niphad	Pune	Indore	Delhi	Bangalore
	Price (Rs/Qtl)	2500-3500	3000-3700	4000-4500	1700-3900	2500-4400	700-4200	2500-4500	2000-4200
ĺ	Arrivals (Qtl)	300	2000	2500	625	12000	10000	15000	35500

Onion Prices & Arrivals in Major Mandis as on 23.Sept.2015

Mandis	Nashik	Lasalgaon	Pimpalgaon	Niphad	Pune	Indore	Delhi	Bangalore
Price (Rs/Qtl)	3000-3500	3500-4000	4000-4500	1700-3200	3000-4500	500-4000	2500-4500	2000-4200
Arrivals (Qtl)	150	2500	4500	1000	12000	12500	22500	53500
							/6	

(Source: AGRIWATCH)





Market Intelligence System

Daily Onion Report 25 September 2015

Wholesale and Retail Prices in Major Markets:

	Wholesale Prices									Retail Prices	
Prices in Rs/Quintal	24.Sept.2015#			23.Sept.2015#			Agmarknet 23 th Sept.2015*			Consumer Affairs 24 nd Sept.	Consumer Affairs 24 nd Sept.
Market	Min.	Max.	Modal	Min.	Max.	Modal	Min.	Max.	Modal	Modal	Modal Price
	Price	Price	Price	Price	Price	Price	Price	Price	Price	Price	
Delhi	2500	4500	4000	2500	4500	3500	-	-	-	3063	5900
Lasalgaon	3000	3700	3350	3500	4000	2500	-	-	-	-	-
Pimpalgaon	4000	4500	4250	4000	4500	4250	-	-	-	-	-
Pune	2500	4400	3450	3000	4500	3750	1000	4500	4300	-	-
Mumbai	3000	4500	3750	3000	4500	3750	3900	4900	4700	4700	5600
Indore	2500	5200	3850	500	4000	2250	1250	4000	3000	4000	4400
Bangalore	2000	4200	3100	2000	4200	3100	3000	4000	3500	5200	5600
Ahmednagar	3300	4500	3900	4000	4700	4350	-	-	-	-	-
Solapur	500	3500	2000	500	4000	2250	200	5100	2000	-	-

(Source: #Agriwatch, *Agmarknet)

Onion Arrivals in Major Markets:

omon Arrivas in Major Markets.										
Arrivals in Qtls	Ahmadabad	Pune	Mumbai	Delhi	Indore	Bangalore	Ahmednagar	Solapur		
24nd Sept *	3979	12000	12000	15000	10000	35500	2500	28000		
23th Sept *	4752	12000	11250	22500	12500	53500	700	28000		
23th Sept #	4752	6600	8570	-	3450	53480	-	4710		

(Source: *Agriwatch, # Agmarknet)

Disclaime

The information contained in this document has been compiled by Agriwatch from sources believed to be reliable, such as NHB, Agmarknet, etc. and directly from traders in mandis. However, users of this data are requested to use the information with due caution and crosscheck with other sources. This document is not, and should not be construed as an offer to sell or buy any commodities. This document may not be reproduced, distributed or published without the express consent of SFAC



