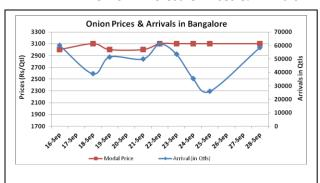
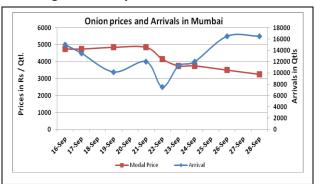
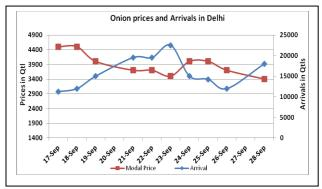
#### **Onion Fundamentals:**

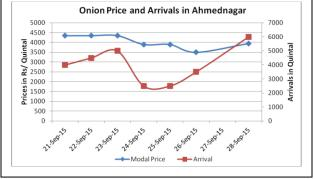
- In Delhi, approximately 60 trucks of fresh crops are arriving in market in which 12-14 trucks are from Rajasthan, 5-6 trucks from Gujarat and rest from Maharashtra and M.P. Also 35-40 trucks are arriving in market from Afghanistan/Pakistan.
- In Delhi, retail prices during the week period were trading around Rs 5900/ quintal compared to last year's Rs 3000/ quintal during same time.
- Total kharif acreage of onion in Maharashtra is estimated to be 43044 hectares, down by 29.88% compared to previous year. Last year kharif acreage estimation by "Agriwatch" was 59964 hectares.
- In Maharashtra, farmers in late kharif season are expecting higher area as prospect of rains may improve and kharif area may be covered up during late kharif season.

### **Onion wholesale Prices & Arrivals in Producing & Consumption Centers**









(Source: AGRIWATCH)

Note: The above graph is made on data collected by Agriwatch through private sources because Agmarknet data are not consistent and lots of gaps in reporting.

### Onion Prices & Arrivals in Major Mandis as on 28. Sept. 2015

Mandis	Nashik Lasalgaon		Pimpalgaon	Niphad	Pune	Indore	Delhi	Bangalore	
Price (Rs/Qtl)	2500-3500	3000-3600	2500-4000	1700-3600	Closed	Closed	2500-4000	2000-4200	
Arrivals (Qtl)	100	2000	5000	250	Closed	Closed	18000	58500	

Onion Prices & Arrivals in Major Mandis as on 26.Sept.2015

Mandis	Nashik	Lasalgaon	Pimpalgaon	Niphad	Pune	Indore	Delhi	Bangalore		
Price (Rs/Qtl)	NR	Closed	Closed	1500-3500	Closed	1000-4200	2400-4300	Closed		
Arrivals (Qtl)	NR	Closed	Closed	875	Closed	15000	12000	Closed		

(Source: AGRIWATCH)





# **Market Intelligence System**

# Daily Onion Report 29 September 2015

Wholesale and Retail Prices in Major Markets:

	Wholesale Prices										Retail Prices
Prices in Rs/Quintal	28.Sept.2015#			26.Sept.2015#			Agmarknet 26 <sup>th</sup> Sept.2015*			Consumer Affairs 28 <sup>nd</sup> Sept.	Consumer Affairs 28 <sup>nd</sup> Sept.
Market	Min.	Max.	Modal	Min.	Max.	Modal	Min.	Max.	Modal	Modal	Modal Price
	Price	Price	Price	Price	Price	Price	Price	Price	Price	Price	
Delhi	2500	4000	3400	2400	4300	3700	1500	4250	3294	NR	NR
Lasalgaon	3000	3600	3300	Closed	Closed	Closed	-	-	-	-	-
Pimpalgaon	2500	4000	3250	Closed	Closed	Closed	2000	4111	3551	-	-
Pune	Closed	Closed	Closed	Closed	Closed	Closed	-	-	-	-	-
Mumbai	2000	4500	3250	3000	4000	3500	-	-	-	4500	5400
Indore	Closed	Closed	Closed	1000	4200	2600	500	3000	2000	4000	4400
Bangalore	2000	4200	3100	Closed	Closed	Closed	3000	4000	3500	5200	5600
Ahmednagar	3500	4400	3950	3000	4000	3500	-	-	-	-	-
Solapur	500	4000	2250	Closed	Closed	Closed	-	-	-	-	-

(Source: #Agriwatch,\*Agmarknet)

# **Onion Arrivals in Major Markets:**

Officit Afficials in Major Markets.									
Arrivals in Qtls	Ahmadabad	Pune	Mumbai	Delhi	Indore	Bangalore	Ahmednagar	Solapur	
28th Sept *	6080	Closed	16500	18000	Closed	58500	6000	28000	
26th Sept *	9698	Closed	16500	12000	15000	Closed	3500	Closed	
26th Sept #	9698	Closed	-	8930	8737	31610	-	-	

(Source: \*Agriwatch, # Agmarknet)

# Disclaimer

The information contained in this document has been compiled by Agriwatch from sources believed to be reliable, such as NHB, Agmarknet, etc. and directly from traders in mandis. However, users of this data are requested to use the information with due caution and crosscheck with other sources. This document is not, and should not be construed as an offer to sell or buy any commodities. This document may not be reproduced, distributed or published without the express consent of SFAC



