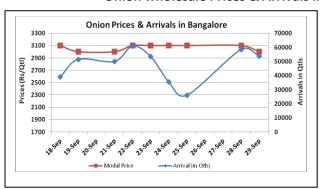
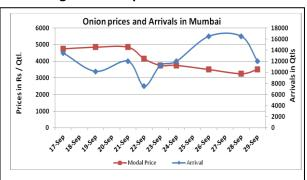
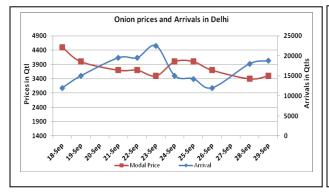
### **Onion Fundamentals:**

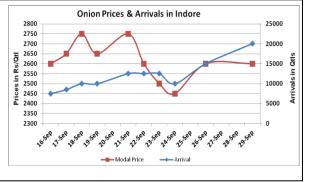
- In Delhi, approximately 60 trucks of fresh crops are arriving in market in which 12-14 trucks are from Rajasthan, 5-6 trucks from Gujarat and rest from Maharashtra and M.P. Also 35-40 trucks are arriving in market from Afghanistan/Pakistan.
- In Delhi, retail prices during the week period were trading around Rs 5900/ quintal compared to last year's Rs 3000/ quintal during same time.
- Total kharif acreage of onion in Maharashtra is estimated to be 43044 hectares, down by 29.88% compared to previous year. Last year kharif acreage estimation by "Agriwatch" was 59964 hectares.
- In Maharashtra, farmers in late kharif season are expecting higher area as prospect of rains may improve and kharif area may be covered up during late kharif season.

# **Onion wholesale Prices & Arrivals in Producing & Consumption Centers**









(Source: AGRIWATCH)

Note: The above graph is made on data collected by Agriwatch through private sources because Agmarknet data are not consistent and lots of gaps in reporting.

## Onion Prices & Arrivals in Major Mandis as on 29. Sept. 2015

Mandis	Nashik	Lasalgaon	Pimpalgaon	Niphad	Pune	Indore	Delhi	Bangalore
Price (Rs/Qtl)	3000-3500	3300-3900	3000-4000	2200-3500	3000-4800	700-4500	2000-4000	2000-4000
Arrivals (Qtl)	100	2500	5000	375	7500	20000	18750	53810

### Onion Prices & Arrivals in Major Mandis as on 28.Sept.2015

Mandis	Nashik	Lasalgaon	Pimpalgaon	Niphad	Pune	Indore	Delhi	Bangalore
Price (Rs/Qtl)	2500-3500	3000-3600	2500-4000	1700-3600	Closed	Closed	2500-4000	2000-4200
Arrivals (Qtl)	100	2000	5000	250	Closed	Closed	18000	58500

(Source: AGRIWATCH)





# **Market Intelligence System**

# Daily Onion Report 30 September 2015

Wholesale and Retail Prices in Major Markets:

				Whole	sale Prices						Retail Prices
Prices in Rs/Quintal	29.Sept.2015#			28.Sept.2015#			Agmarknet 28 <sup>th</sup> Sept.2015*			Consumer Affairs 29 <sup>th</sup> Sept.	Consumer Affairs 29 <sup>th</sup> Sept.
Market	Min. Price	Max. Price	Modal Price	Min. Price	Max. Price	Modal Price	Min. Price	Max. Price	Modal Price	Modal Price	Modal Price
Delhi	2000	4000	3500	2500	4000	3400	-	-	-	NR	5700
Lasalgaon	3300	3900	3600	3000	3600	3300	-	-	-	-	-
Pimpalgaon	3000	4000	3500	2500	4000	3250	-	-	-	-	-
Pune	3000	4800	3900	Closed	Closed	Closed	-	-	-	-	-
Mumbai	2500	4500	3500	2000	4500	3250	3700	4600	4400	4300	5300
Indore	700	4500	2600	Closed	Closed	Closed	-	-	-	4000	4400
Bangalore	2000	4000	3000	2000	4200	3100	3000	3800	3400	5200	5600
Ahmednagar	3500	4400	3950	3500	4400	3950	-	-	-	-	-
Solapur	500	3500	2000	500	4000	2250	200	4500	1800	-	-

(Source: #Agriwatch,\*Agmarknet)

### **Onion Arrivals in Major Markets:**

Arrivals in Qtls	Ahmadabad	Pune	Mumbai	Delhi	Indore	Bangalore	Ahmednagar	Solapur	
29th Sept *	3365	7500	12000	18750	20000	53810	6000	25000	
28th Sept *	6080	Closed	16500	18000	Closed	58500	6000	28000	
28th Sept #	6080	-	2150	-	-	84310	-	20550	

(Source: \*Agriwatch, # Agmarknet)

### Disclaime

The information contained in this document has been compiled by Agriwatch from sources believed to be reliable, such as NHB, Agmarknet, etc. and directly from traders in mandis. However, users of this data are requested to use the information with due caution and crosscheck with other sources. This document is not, and should not be construed as an offer to sell or buy any commodities. This document may not be reproduced, distributed or published without the express consent of SFAC



