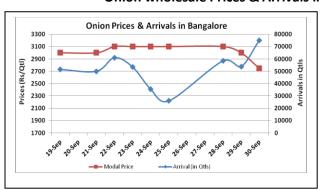
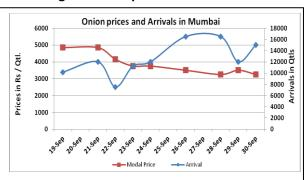
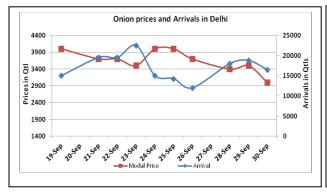
Onion Fundamentals:

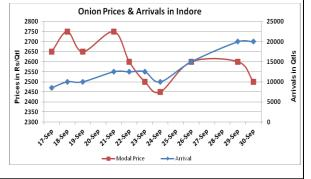
- In Delhi, approximately 60 trucks of fresh crops are arriving in market in which 12-14 trucks are from Rajasthan, 5-6 trucks from Gujarat and rest from Maharashtra and M.P. Also 35-40 trucks are arriving in market from Afghanistan/Pakistan.
- In Delhi, retail prices during the week period were trading around Rs 5900/ quintal compared to last year's Rs 3000/ quintal during same time.
- Kharif season yield in this year is expected to be 12.75 tons/ Ha compared to last year's yield of 13.30 Ton/Ha. This is because of lower rains required during growth stage.
- In Maharashtra, farmers in late kharif season are expecting higher area as prospect of rains may improve and kharif area may be covered up during late kharif season.

Onion wholesale Prices & Arrivals in Producing & Consumption Centers









(Source: AGRIWATCH)

Note: The above graph is made on data collected by Agriwatch through private sources because Agmarknet data are not consistent and lots of gaps in reporting.

Onion Prices & Arrivals in Major Mandis as on 30. Sept. 2015

Mandis	Nashik Lasalgaon		Pimpalgaon	Niphad	Pune	Indore	Delhi	Bangalore	
Price (Rs/QtI)	2500-3500	3000-3700	3000-4000	1700-3500	3000-5000	1000-4000	1500-3500	2000-3500	
Arrivals (Qtl)	50	1600	2500	375	7500	20000	16500	75000	

Onion Prices & Arrivals in Major Mandis as on 29.Sept.2015

Mandis	Nashik	Lasalgaon	Pimpalgaon	Niphad	Pune	Indore	Delhi	Bangalore
Price (Rs/Qtl)	3000-3500	3300-3900	3000-4000	2200-3500	3000-4800	700-4500	2000-4000	2000-4000
Arrivals (Qtl)	100	2500	5000	375	7500	20000	18750	53810

(Source: AGRIWATCH)





Market Intelligence System

Wholesale and Retail Prices in Major Markets:

	Wholesale Prices										Retail Prices
Prices in Rs/Quintal 30.Sept.2015#			2:	29.Sept.2015#			Agmarknet 29 th Sept.2015*			Consumer Affairs 30 th Sept.	
Market	Min. Price	Max. Price	Modal Price	Min. Price	Max. Price	Modal Price	Min. Price	Max. Price	Modal Price	Modal Price	Modal Price
Delhi	1500	3500	3000	2000	4000	3500	-	-	-	NR	5700
Lasalgaon	3000	3700	3500	3300	3900	3600	2100	4000	3600	-	-
Pimpalgaon	3000	4000	3500	3000	4000	3500	-	-	-	-	-
Pune	3000	5000	4000	3000	4800	3900	1000	4500	4200	-	-
Mumbai	2000	4500	3250	2500	4500	3500	3800	4700	4500	4250	5300
Indore	1000	4000	2500	700	4500	2600	750	3500	2000	4000	4400
Bangalore	2000	3500	2750	2000	4000	3000	3000	3800	3400	4600	5000
Ahmednagar	3500	4400	3950	3500	4400	3950	-	-	-	-	-
Solapur	1000	3500	2250	500	3500	2000	200	4800	1900	-	-

(Source: #Agriwatch,*Agmarknet)

Onion Arrivals in Major Markets:

Arrivals in Qtls Ahmadabad		Pune	Mumbai	Delhi	Indore	Bangalore	Ahmednagar	Solapur
30th Sept *	3831	7500	15000	16500	20000	75000	6000	30000
29th Sept *	3365	7500	12000	18750	20000	53810	6000	25000
29th Sept #	3365	10620	11910	-	8560	69320	-	1939

(Source: *Agriwatch, # Agmarknet)

Disclaimer

The information contained in this document has been compiled by Agriwatch from sources believed to be reliable, such as NHB, Agmarknet, etc. and directly from traders in mandis. However, users of this data are requested to use the information with due caution and crosscheck with other sources. This document is not, and should not be construed as an offer to sell or buy any commodities. This document may not be reproduced, distributed or published without the express consent of SFAC



