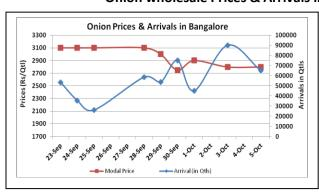
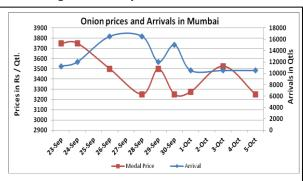
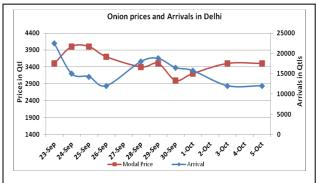
Onion Fundamentals:

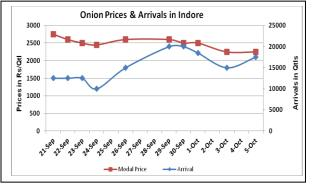
- In Maharashtra harvesting of kharif onion has started in Kolhapur, Ahmednagar and Nasik but peak harvest will be during month of November.
- In Maharashtra kharif season yield this year is expected to be 12.75 tons/ Ha compared to last year's yield of 13.30 Ton/Ha. This is because of lower rains required during growth stage.
- In Delhi, onion is arriving in market from Rajasthan, Gujarat, Maharashtra and M.P. Also onion from Afghanistan/Pakistan is arriving in Azadpur mandi.
- Across the country, prices of onion are coming down because of fresh kharif crop is arriving in market from Maharashtra and Southern States.

Onion wholesale Prices & Arrivals in Producing & Consumption Centers









(Source: AGRIWATCH)

Note: The above graph is made on data collected by Agriwatch through private sources because Agmarknet data are not consistent and lots of gaps in reporting.

Onion Prices & Arrivals in Major Mandis as on 5.Oct.2015

Mandis	Nashik	Lasalgaon	Pimpalgaon	Niphad	Pune	Indore	Delhi	Bangalore
Price (Rs/Qtl)	2000-3600	3200-3800	3000-4000	1270-2560	3500-4200	500-4000	3000-4000	2000-3600
Arrivals (Qtl)	400	2000	5000	900	10500	17500	12000	65000

Onion Prices & Arrivals in Major Mandis as on 3.Oct.2015

Mandis	Nashik	Lasalgaon	Pimpalgaon	Niphad	Pune	Indore	Delhi	Bangalore
Price (Rs/Qtl)	3000-3700	Closed	Closed	Closed	Closed	500-4000	1500-4000	2000-3600
Arrivals (Qtl)	150	Closed	Closed	Closed	Closed	15000	12000	90000

(Source: AGRIWATCH)





Market Intelligence System

Daily Onion Report

6 Oct, 2015

Wholesale and Retail Prices in Major Markets:

	Wholesale Prices										Retail Prices
Prices in Rs/Quintal	5.Oct.2015#			3.Oct.2015#			Agmarknet 03 th Oct.2015*			Consumer Affairs 05 nd Oct.	Consumer Affairs 05 nd Oct.
Market	Min. Max. Modal Price Price Price			Min. Price	Max. Price	Modal Price	Min. Price	Max. Price	Modal Price	Modal Price	Modal Price
Delhi	3000	4000	3500	1500	4000	3500	750	3950	2940	3125	5700
Lasalgaon	3200	3800	3500	Closed	Closed	Closed	-	-	-	-	-
Pimpalgaon	3000	4000	3500	Closed	Closed	Closed	2500	3990	3551	-	-
Pune	3500	4200	3850	Closed	Closed	Closed	-	-	-	-	-
Mumbai	2000	4500	3250	2500	4550	3525	3600	4500	4100	4050	5100
Indore	500	4000	2250	500	4000	2250	750	3500	2250	4000	4400
Bangalore	2000	3600	2800	2000	3600	2800	3000	3800	3400	4600	5000
Ahmednagar	3500	4500	4000	3500	4200	3850	1500	4200	3800	-	-
Solapur	1000	4000	2500	500	4000	2250	-	-	-	-	-

(Source: #Agriwatch,*Agmarknet)

Onion Arrivals in Major Markets:

Arrivals in Qtls	Ahmadabad	Pune	Mumbai	Delhi	Indore	Bangalore	Ahmednagar	Solapur
5th Oct *	1432	10500	10500	12000	17500	65000	9000	26000
3th Oct *	6229	Closed	10500	12000	15000	90000	9000	10000
3th Oct #	1432	10500	10500	12000	17500	65000	9000	26000

(Source: *Agriwatch, # Agmarknet)

Disclaime

The information contained in this document has been compiled by Agriwatch from sources believed to be reliable, such as NHB, Agmarknet, etc. and directly from traders in mandis. However, users of this data are requested to use the information with due caution and crosscheck with other sources. This document is not, and should not be construed as an offer to sell or buy any commodities. This document may not be reproduced, distributed or published without the express consent of SFAC



