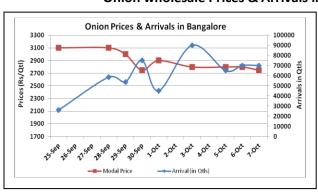
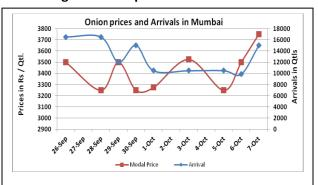
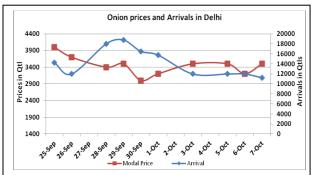
### **Onion Fundamentals:**

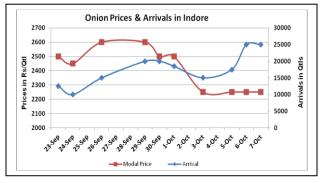
- In Delhi, onion is arriving in market from Rajasthan, Maharashtra and M.P. Also onion from Afghanistan/Pakistan is arriving in Azadpur mandi.
- In Maharashtra harvesting of kharif onion has started in Kolhapur, Ahmednagar and Nasik but peak harvest will be during month of November.
- In Maharashtra kharif season yield this year is expected to be 12.75 tons/ Ha compared to last year's yield of 13.30 Ton/Ha. This is because of lower rains required during growth stage.
- Across the country, prices of onion are coming down because of fresh kharif crop is arriving in market from Maharashtra and Southern States.

# **Onion wholesale Prices & Arrivals in Producing & Consumption Centers**









(Source: AGRIWATCH)

Note: The above graph is made on data collected by Agriwatch through private sources because Agmarknet data are not consistent and lots of gaps in reporting.

### Onion Prices & Arrivals in Major Mandis as on 7.Oct.2015

Mandis	Nashik	Lasalgaon	Pimpalgaon	Niphad	Pune	Indore	Delhi	Bangalore
Price (Rs/Qtl)	2000-3600	3500-3600	3000-4000	2000-3800	3000-4200	500-4000	2500-4500	2000-3500
Arrivals (Qtl)	680	1600	5000	975	12000	25000	11250	70000

### Onion Prices & Arrivals in Major Mandis as on 6.Oct.2015

Mandis	Nashik	Lasalgaon	Pimpalgaon	Niphad	Pune	Indore	Delhi	Bangalore
Price (Rs/QtI)	2000-3500	3200-3800	2800-4000	2630-3650	3500-4200	500-4000	2500-4000	2000-3600
Arrivals (Qtl)	300	2500	5000	300	10500	25000	12000	70000

(Source: AGRIWATCH)





# **Market Intelligence System**

# Daily Onion Report 8 Oct, 2015

Wholesale and Retail Prices in Major Markets:

Wholesale Prices									Retail Prices			
Prices in Rs/Quintal	7.Oct.2015#			6.Oct.2015#			Agmarknet 6 <sup>th</sup> Oct.2015*			Consumer Affairs 7 <sup>th</sup> Oct.	Consumer Affairs 7 <sup>th</sup> Oct.	
Market	Min.	Max.	Modal	Min.	Max.	Modal	Min.	Max.	Modal	Modal	Modal Price	
IVIAIREL	Price	Price	Price	Price	Price	Price	Price	Price	Price	Price	IVIOGAL FILLE	
Delhi	2500	4500	3500	2500	4000	3200	2250	4100	3484	3175	5700	
Lasalgaon	3500	3600	3550	3200	3800	3500	-	-	-	-	-	
Pimpalgaon	3000	4000	3500	2800	4000	3400	-	-	-	-	-	
Pune	3000	4200	3600	3500	4200	3850	1500	4300	4200	-	-	
Mumbai	3000	4500	3750	2500	4500	3500	3600	4500	4200	4050	5000	
Indore	500	4000	2250	500	4000	2250	-	-	-	4000	4400	
Bangalore	2000	3500	2750	2000	3600	2800	3000	3800	3400	3500	4000	
Ahmednagar	3500	4500	4000	3500	4500	4000	-	-	-	-	-	
Solapur	500	4000	2250	500	4000	2250	200	4600	1950	-	-	

(Source: #Agriwatch,\*Agmarknet)

## **Onion Arrivals in Major Markets:**

Arrivals in Qtls	Ahmadabad	Pune	Mumbai	Delhi	Indore	Bangalore	Ahmednagar	Solapur
7th Oct *	5758	12000	15000	11250	25000	70000	9000	20000
6th Oct *	229	10500	9900	12000	25000	70000	9000	30000
6th Oct #	3337	8440	9300	9272	-	71250	-	2680

(Source: \*Agriwatch, # Agmarknet)

#### Disclaime

The information contained in this document has been compiled by Agriwatch from sources believed to be reliable, such as NHB, Agmarknet, etc. and directly from traders in mandis. However, users of this data are requested to use the information with due caution and crosscheck with other sources. This document is not, and should not be construed as an offer to sell or buy any commodities. This document may not be reproduced, distributed or published without the express consent of SFAC



