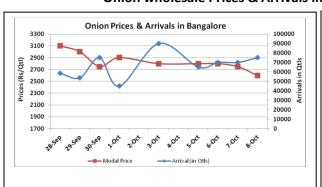
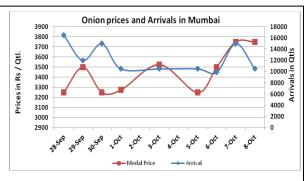
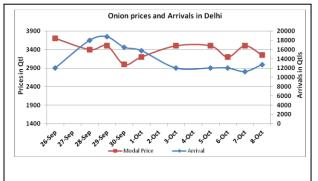
Onion Fundamentals:

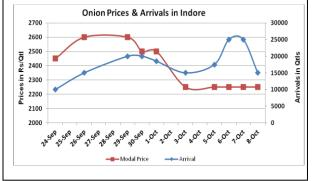
- In Delhi, onion is arriving in market from Rajasthan, Maharashtra and M.P. Also onion from Afghanistan/Pakistan is arriving in Azadpur mandi.
- In Maharashtra harvesting of kharif onion has started in Kolhapur, Ahmednagar and Nasik but peak harvest will be during month of November.
- In Maharashtra kharif season yield this year is expected to be 12.75 tons/ Ha compared to last year's yield of 13.30 Ton/Ha. This is because of lower rains required during growth stage.
- Across the country, prices of onion are coming down because of fresh kharif crop is arriving in market from Maharashtra and Southern States.

Onion wholesale Prices & Arrivals in Producing & Consumption Centers









(Source: AGRIWATCH)

Note: The above graph is made on data collected by Agriwatch through private sources because Agmarknet data are not consistent and lots of gaps in reporting.

Onion Prices & Arrivals in Major Mandis as on 8.Oct.2015

Mandis	Nashik	Lasalgaon	Pimpalgaon	Niphad	Pune	Indore	Delhi	Bangalore
Price (Rs/Qtl)	2000-3600	3200-3800	2800-3800	2100-3699	3200-4300	500-4000	2500-4000	2000-3200
Arrivals (Qtl)	260	2000	3750	450	12000	15000	12750	75000

Onion Prices & Arrivals in Major Mandis as on 7.Oct.2015

Mandis	Nashik	Lasalgaon	Pimpalgaon	Niphad	Pune	Indore	Delhi	Bangalore
Price (Rs/Qtl)	2000-3600	3500-3600	3000-4000	2000-3800	3000-4200	500-4000	2500-4500	2000-3500
Arrivals (Qtl)	680	1600	5000	975	12000	25000	11250	70000

(Source: AGRIWATCH)





Market Intelligence System

Daily Onion Report 9 Oct, 2015

Wholesale and Retail Prices in Major Markets:

Wholesale Prices									Retail Prices				
Prices in Rs/Quintal	8.Oct.2015#			7.Oct.2015#			Agmarknet 07 th Oct.2015*			Consumer Affairs 08 th	Consumer Affairs 08 th		
	N 43	N.4	N 4l - l	N 41:	NA	N 4 = -l = l	N 4:	N.4	NAI - I	Oct.	Oct.		
Market	Min.	Max.	Modal	Min.	Max.	Modal	Min.	Max.	Modal	Modal	Modal Price		
	Price	Price	Price	Price	Price	Price	Price	Price	Price	Price			
Delhi	2500	4000	3250	2500	4500	3500	2250	4100	3375	3175	1800		
Lasalgaon	3200	3800	3500	3500	3600	3550	-	-	-	-	-		
Pimpalgaon	2800	3800	3300	3000	4000	3500	-	-	-	-	-		
Pune	3200	4300	3750	3000	4200	3600	1500	4300	4000	-	-		
Mumbai	3000	4500	3750	3000	4500	3750	3500	4400	4100	3950	2200		
Indore	500	4000	2250	500	4000	2250	1000	3500	2500	4000	1400		
Bangalore	2000	3200	2600	2000	3500	2750	3000	3800	3400	3500	1800		
Ahmednagar	3500	4500	8000	3500	4500	9000	-	-	-	-	-		
Solapur	500	4200	2350	500	4000	2250	300	4100	1800	-	-		

(Source: #Agriwatch,*Agmarknet)

Onion Arrivals in Major Markets:

Arrivals in Qtls	Ahmadabad	Pune	Mumbai	Delhi	Indore	Bangalore	Ahmednagar	Solapur
8th Oct *	4422	12000	10500	12750	15000	75000	8000	23000
7th Oct *	5758	12000	15000	11250	25000	70000	9000	20000
7th Oct #	5758	8930	12680	14376	8115	71700	-	16330

(Source: *Agriwatch, # Agmarknet)

Disclaime

The information contained in this document has been compiled by Agriwatch from sources believed to be reliable, such as NHB, Agmarknet, etc. and directly from traders in mandis. However, users of this data are requested to use the information with due caution and crosscheck with other sources. This document is not, and should not be construed as an offer to sell or buy any commodities. This document may not be reproduced, distributed or published without the express consent of SFAC



