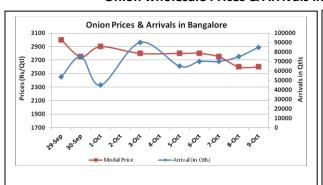
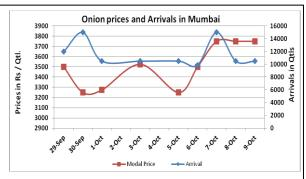
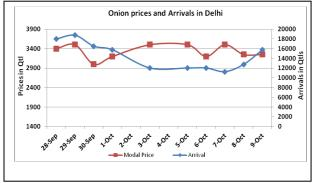
Onion Fundamentals:

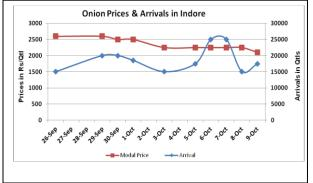
- In Delhi, onion is arriving in market from Rajasthan, Maharashtra and M.P. Also onion from Afghanistan/Pakistan is arriving in Azadpur mandi.
- In Maharashtra harvesting of kharif onion has started in Kolhapur, Ahmednagar and Nasik but peak harvest will be during month of November.
- In Maharashtra kharif season yield this year is expected to be 12.75 tons/ Ha compared to last year's yield of 13.30 Ton/Ha. This is because of lower rains required during growth stage.
- Across the country, prices of onion are coming down because of fresh kharif crop is arriving in market from Maharashtra and Southern States.

Onion wholesale Prices & Arrivals in Producing & Consumption Centers









(Source: AGRIWATCH)

Note: The above graph is made on data collected by Agriwatch through private sources because Agmarknet data are not consistent and lots of gaps in reporting.

Onion Prices & Arrivals in Major Mandis as on 9.Oct.2015

Mandis	Nashik	Lasalgaon	Pimpalgaon	Niphad	Pune	Indore	Delhi	Bangalore
Price (Rs/Qtl)	2000-3700	3000-3700	3000-4000	Closed	3200-4200	500-3700	2500-4000	2000-3200
Arrivals (Qtl)	200	2500	3750	Closed	13500	17500	15750	85000

Onion Prices & Arrivals in Major Mandis as on 8.Oct.2015

Mandis	Nashik	Lasalgaon	Pimpalgaon	Niphad	Pune	Indore	Delhi	Bangalore
Price (Rs/Qtl)	2000-3600	3200-3800	2800-3800	2100-3699	3200-4300	500-4000	2500-4000	2000-3200
Arrivals (Qtl)	260	2000	3750	450	12000	15000	12750	75000

(Source: AGRIWATCH)





Market Intelligence System

Daily Onion Report 10 Oct, 2015

Wholesale and Retail Prices in Major Markets:

Wholesale Prices									Retail Prices			
Prices in Rs/Quintal	9.Oct.2015#			8.Oct.2015#			Agmarknet 08 th Oct.2015*			Consumer Affairs 09 th Oct.	Consumer Affairs 09 th Oct.	
	Min.	Max.	Modal	Min.	Max.	Modal	Min.	Max.	Modal	Modal		
Market	Price	Price	Price	Price	Price	Price	Price	Price	Price	Price	Modal Price	
Delhi	2500	4000	3250	2500	4000	3250	2250	4100	3364	3000	5700	
Lasalgaon	3000	3700	3350	3200	3800	3500	-	-	-	-	-	
Pimpalgaon	3000	4000	3500	2800	3800	3300	-	-	-	-	-	
Pune	3200	4200	3700	3200	4300	3750	1000	4300	3900	-	-	
Mumbai	3000	4500	3750	3000	4500	3750	3600	4500	4200	4050	5000	
Indore	500	3700	2100	500	4000	2250	-	-	-	4000	4400	
Bangalore	2000	3200	2600	2000	3200	2600	2800	3500	3150	3500	4000	
Ahmednagar	3500	4500	8000	3500	4500	8000	-	-	-	-	-	
Solapur	700	4200	2450	500	4200	2350	200	4500	1800	-	-	

(Source: #Agriwatch,*Agmarknet)

Onion Arrivals in Major Markets:

Arrivals in Qtls	Ahmadabad	Pune	Mumbai	Delhi	Indore	Bangalore	Ahmednagar	Solapur
9th Oct *	6833	13500	10500	15750	17500	85000	8000	18000
8th Oct *	4422	12000	10500	12750	15000	75000	8000	23000
8th Oct#	4422	10140	8490	11692	-	75510	-	15750

(Source: *Agriwatch, # Agmarknet)

Disclaime

The information contained in this document has been compiled by Agriwatch from sources believed to be reliable, such as NHB, Agmarknet, etc. and directly from traders in mandis. However, users of this data are requested to use the information with due caution and crosscheck with other sources. This document is not, and should not be construed as an offer to sell or buy any commodities. This document may not be reproduced, distributed or published without the express consent of SFAC



