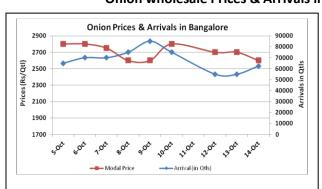
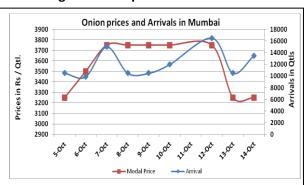
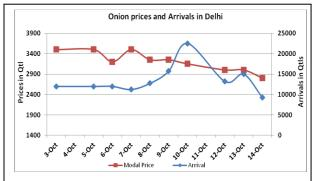
### **Onion Fundamentals:**

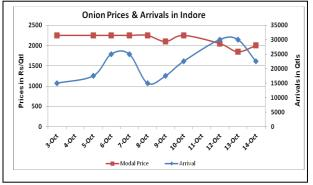
- In onion producing markets prices have declined due to lower demand because of "Navaratri" Festivals and secondly availability of fresh crop.
- In Delhi, onion is arriving in market from Rajasthan, Maharashtra and M.P. Also onion from Afghanistan/Pakistan is arriving in Azadpur mandi.
- In Maharashtra harvesting of kharif onion has started in Kolhapur, Ahmednagar and Nasik but peak harvest will be during month of November.
- Kharif area in Karnataka and A.P has reported higher than last year but in Maharashtra area is approximately 30% lower than last year.

### **Onion wholesale Prices & Arrivals in Producing & Consumption Centers**









(Source: AGRIWATCH)

Note: The above graph is made on data collected by Agriwatch through private sources because Agmarknet data are not consistent and lots of gaps in reporting.

### Onion Prices & Arrivals in Major Mandis as on 14.Oct.2015

Mandis	Nashik	Lasalgaon	Pimpalgaon	Niphad	Pune	Indore	Delhi	Bangalore
Price (Rs/Qtl)	2000-3700	2500-3000	2800-3800	1800-2500	3000-4000	800-3200	1200-3000	2000-3200
Arrivals (Qtl)	800	3000	2500	525	15000	22500	2800	62500

### Onion Prices & Arrivals in Major Mandis as on 13.Oct.2015

Mandis	Nashik	Lasalgaon	Pimpalgaon	Niphad	Pune	Indore	Delhi	Bangalore
Price (Rs/Qtl)	2000-3500	2500-3000	2000-3000	Closed	2000-3500	500-3200	1500-3200	2000-3400
Arrivals (Qtl)	2000	3000	6250	Closed	15000	30000	15000	55000

(Source: AGRIWATCH)





# **Market Intelligence System**

## Daily Onion Report 15 Oct, 2015

### Wholesale and Retail Prices in Major Markets:

Wholesale Prices											Retail Prices
Prices in Rs/Quintal	14.Oct.2015#			13.Oct.2015#			Agmarknet 13 <sup>th</sup> Oct.2015*			Consumer Affairs 14 <sup>th</sup> Oct.	Consumer Affairs 14 <sup>th</sup> Oct.
D.Co.ul.on	Min.	Max.	Modal	Min.	Max.	Modal	Min.	Max.	Modal	Modal	
iviarket	Market Price Price		Price	ce Price Price Pric		Price	Price Price		Price	Price	Modal Price
Delhi	1200	3000	2800	1500	3200	3000	1750	3375	2715	2413	5400
Lasalgaon	2500	3000	2750	2500	3000	2750	-	-	-	-	-
Pimpalgaon	2800	3800	3300	2600	3000	2800	-	-	-	-	-
Pune	3000	4000	3500	2000	3800	3400	800	4000	3800	-	-
Mumbai	3000	3500	3250	2000	4500	3250	3400	4400	4200	3900	4900
Indore	800	3200	2000	500	3200	1850	750	3000	2000	4000	4400
Bangalore	2000	3200	2600	2000	3400	2700	2500	3200	2850	3500	4000
Ahmednagar	2500	3200	2850	2500	3200	2850	-	-	-	-	-
Solapur	500	3000	1750	1000	3800	2400	200	4000	1500	-	-

(Source: #Agriwatch,\*Agmarknet)

### **Onion Arrivals in Major Markets:**

Arrivals in Qtls Ahmadabad		Pune	Mumbai	Delhi	Indore	Bangalore	Ahmednagar	Solapur
14th Oct *	4220	15000	13500	9300	22500	62500	12500	30000
13th Oct *	4815	15000	10500	15000	30000	55000	12500	23000
13th Oct #	4815	6390	21710	13533	6075	202700	-	18270

(Source: \*Agriwatch, # Agmarknet)

#### Disclaime

The information contained in this document has been compiled by Agriwatch from sources believed to be reliable, such as NHB, Agmarknet, etc. and directly from traders in mandis. However, users of this data are requested to use the information with due caution and crosscheck with other sources. This document is not, and should not be construed as an offer to sell or buy any commodities. This document may not be reproduced, distributed or published without the express consent of SFAC



