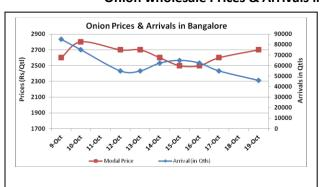
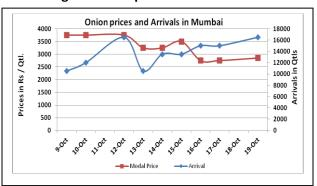
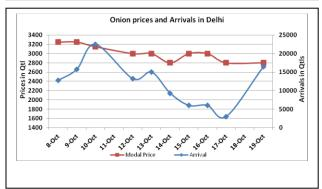
### **Onion Fundamentals:**

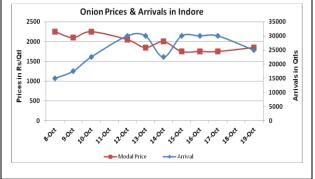
- Across the country prices of onion has come down with increase in kharif arrivals from Maharashtra,
  A.P and Karnataka.
- Kharif area in Karnataka and A.P has reported higher than last year but in Maharashtra area is approximately 30% lower than last year.
- In Delhi, onion is arriving in market from Rajasthan, Maharashtra, Gujarat and M.P. Also onion from Afghanistan/Pakistan is arriving in Azadpur mandi. Maharashtra fresh crop is fetching maximum prices.
- In Maharashtra harvesting of kharif onion has started in Kolhapur, Ahmednagar and Nasik but peak harvest will be during month of November.

### Onion wholesale Prices & Arrivals in Producing & Consumption Centers









(Source: AGRIWATCH)

Note: The above graph is made on data collected by Agriwatch through private sources because Agmarknet data are not consistent and lots of gaps in reporting.

### Onion Prices & Arrivals in Major Mandis as on 19.Oct.2015

Mandis	Nashik	Lasalgaon	Pimpalgaon	mpalgaon Niphad		Indore	Delhi	Bangalore
Price (Rs/Qtl)	2500-3500	1800-2500	1500-3000	1500-1500	3000-3500	500-3200	1500-3000	2000-3400
Arrivals (Qtl)	600	3000	3625	75	15000	25000	16500	46000

### Onion Prices & Arrivals in Major Mandis as on 17.Oct.2015

Mandis	Nashik	Lasalgaon	Pimpalgaon	Niphad	Pune	Indore	Delhi	Bangalore
Price (Rs/Qtl)	3000-3600	Closed	Closed	2000-2400	Closed	500-3000	1500-3000	2000-3200
Arrivals (Qtl)	1600	Closed	Closed	150	Closed	30000	3000	55000
							/C A CDUA	A T C







# **Market Intelligence System**

## Daily Onion Report 20 Oct, 2015

Wholesale and Retail Prices in Major Markets:

Wholesale Prices											Retail Prices
Prices in Rs/Quintal	19.Oct.2015#			17.Oct.2015#			Agmarknet 17 <sup>th</sup> Oct.2015*			Consumer Affairs 19 <sup>th</sup> Oct.	Consumer Affairs 19 <sup>th</sup> Oct.
Market	Min. Max. Modal Price Price Price		Min. Price	Max. Price	Modal Price	Min. Price	Max. Price	Modal Price	Modal Price	Modal Price	
Delhi	1500	3000	2800	1500	3000	2800	1750	3375	2728	2500	5200
Lasalgaon	1800	2500	2150	Closed	Closed	Closed	-	-	-	-	-
Pimpalgaon	1500	3000	2500	Closed	Closed	Closed	-	-	-	-	-
Pune	3000	3500	3250	Closed	Closed	Closed	-	-	-	-	-
Mumbai	2500	3200	2850	2500	3000	2750	3000	3900	3500	3450	4800
Indore	500	3200	1850	500	3000	1750	250	2250	1750	4000	4400
Bangalore	2000	3400	2700	2000	3200	2600	1600	3000	2300	3500	4000
Ahmednagar	2500	3200	11000	2000	2500	2250	-	-	-	-	-
Solapur	500	2200	25000	500	2600	1550	100	3300	1200	-	-

(Source: #Agriwatch, \*Agmarknet)

### **Onion Arrivals in Major Markets:**

Arrivals in Qtls Ahmadabad		Pune	Mumbai	Delhi	Indore	Bangalore	Ahmednagar	Solapur
19th Oct *	6498	15000	16500	16500	25000	46000	11000	25000
17th Oct *	6955	Closed	15000	3000	30000	55000	8000	25000
17th Oct #	6955	-	7740	4753	7230	55740	-	16670

(Source: \*Agriwatch, # Agmarknet)

#### Disclaime

The information contained in this document has been compiled by Agriwatch from sources believed to be reliable, such as NHB, Agmarknet, etc. and directly from traders in mandis. However, users of this data are requested to use the information with due caution and crosscheck with other sources. This document is not, and should not be construed as an offer to sell or buy any commodities. This document may not be reproduced, distributed or published without the express consent of SFAC



