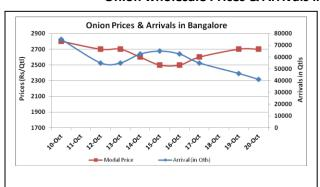
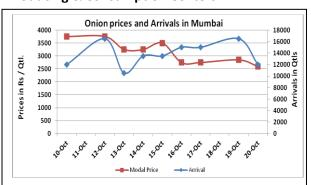
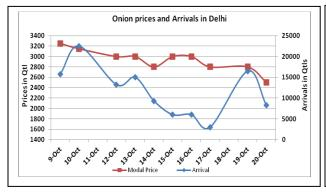
Onion Fundamentals:

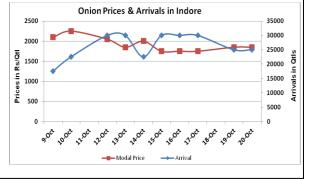
- In Delhi, modal onion prices are trading around Rs 2700/ quintal compared to last year price of Rs 1800/ quintal during same time.
- In Delhi, onion is arriving in market from Rajasthan, Maharashtra and M.P. Also onion from Afghanistan/Pakistan is arriving in Azadpur mandi.
- In Maharashtra harvesting of kharif onion has started in Kolhapur, Ahmednagar and Nasik but peak harvest will be during month of November.
- Across the country prices of onion has started coming down with increase in fresh arrivals from Southern India States and Maharashtra.

Onion wholesale Prices & Arrivals in Producing & Consumption Centers









(Source: AGRIWATCH)

Note: The above graph is made on data collected by Agriwatch through private sources because Agmarknet data are not consistent and lots of gaps in reporting.

Onion Prices & Arrivals in Major Mandis as on 20.Oct.2015

Mandis	Nashik	Lasalgaon	Pimpalgaon	Niphad	Pune	Indore	Delhi	Bangalore
Price (Rs/Qtl)	2000-2500	2000-2900	1700-2800	NA	3000-3600	500-3200	1500-2800	2000-3400
Arrivals (Qtl)	400	3000	3625	NA	12000	25000	8250	41000

Onion Prices & Arrivals in Major Mandis as on 19.Oct.2015

	Mandis	Nashik Lasalgaon		Pimpalgaon	Niphad	Pune	Indore	Delhi	Bangalore
	Price (Rs/Qtl)	2500-3500	1800-2500	1500-3000	1500-1500	3000-3500	500-3200	1500-3000	2000-3400
ĺ	Arrivals (Qtl)	600	3000	3625	75	15000	25000	16500	46000

(Source: AGRIWATCH)





Market Intelligence System

Daily Onion Report 21 Oct, 2015

Wholesale and Retail Prices in Major Markets:

	Wholesale Prices										Retail Prices
Prices in Rs/Quintal	20.Oct 2015#			1	9.Oct.2015	#	Agmark	net 19 th Oc	ct.2015*	Consumer Affairs 20 th Oct.	Consumer Affairs 20 th Oct.
Market	Min. Price	Max. Price	Modal Price	Min. Price	Max. Price	Modal Price	Min. Price	Max. Price	Modal Price	Modal Price	Modal Price
Delhi	1500	2800	2500	1500	3000	2800	-	-	-	2500	5200
Lasalgaon	2000	2900	2450	1800	2500	2150	1500	2789	2500	-	-
Pimpalgaon	1700	2800	2200	1500	3000	2500	1400	2421	2101	-	-
Pune	3000	3600	3300	3000	3500	3250	800	3400	3200	-	-
Mumbai	2000	3200	2600	2500	3200	2850	2900	3800	3400	3350	4700
Indore	500	3200	1850	500	3200	1850	375	2750	2000	NR	NR
Bangalore	2000	3400	2700	2000	3400	2700	1600	3000	2300	3500	4000
Ahmednagar	2500	3200	2850	2500	3200	11000	-	-	-	-	-
Solapur	1000	3200	2100	500	2200	25000	100	3750	1300	-	-

(Source: #Agriwatch, *Agmarknet)

Onion Arrivals in Major Markets:

Arrivals in Qtls	Ahmadabad	Pune	Mumbai	Delhi	Indore	Bangalore	Ahmednagar	Solapur
20th Oct *	-	12000	12000	8250	25000	41000	11000	19000
19th Oct *	6498	15000	16500	16500	25000	46000	11000	25000
19th Oct #	6498	9150	10190	-	7655	50500	-	17400

(Source: *Agriwatch, # Agmarknet)

Disclaime

The information contained in this document has been compiled by Agriwatch from sources believed to be reliable, such as NHB, Agmarknet, etc. and directly from traders in mandis. However, users of this data are requested to use the information with due caution and crosscheck with other sources. This document is not, and should not be construed as an offer to sell or buy any commodities. This document may not be reproduced, distributed or published without the express consent of SFAC



