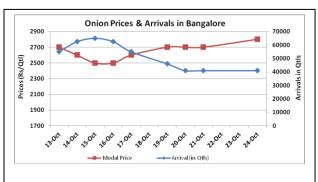
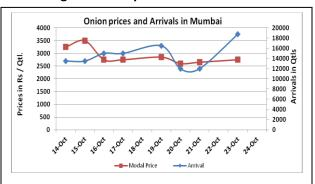
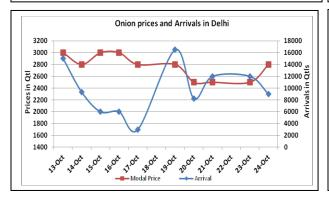
Onion Fundamentals:

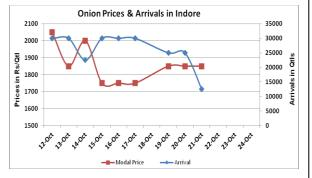
- Across the country prices of onion has come down with increase in kharif arrivals from Maharashtra,
 A.P and Karnataka.
- Kharif area in Karnataka and A.P has reported higher than last year but in Maharashtra area is approximately 30% lower than last year.
- In Delhi, onion is arriving in market from Rajasthan, Maharashtra and M.P. Also onion from Afghanistan/Pakistan is arriving in Azadpur mandi.
- In Maharashtra harvesting of kharif onion has started in Kolhapur, Ahmednagar and Nasik but peak harvest will be during month of November.

Onion wholesale Prices & Arrivals in Producing & Consumption Centers









(Source: AGRIWATCH)

Note: The above graph is made on data collected by Agriwatch through private sources because Agmarknet data are not consistent and lots of gaps in reporting.

Onion Prices & Arrivals in Major Mandis as on 24.Oct.2015

Mandis	Nashik	Lasalgaon	Pimpalgaon	Niphad	Pune	Indore	Delhi	Bangalore
Price (Rs/Qtl)	3000-4000	Closed	Closed	2800-3200	Closed	Closed	1500-3200	2000-3600
Arrivals (Qtl)	150	Closed	Closed	75	Closed	Closed	9000	41000

Onion Prices & Arrivals in Major Mandis as on 23.Oct.2015

Mandis	Nashik	Lasalgaon	Pimpalgaon	Niphad Pune		Indore	Delhi	Bangalore
Price (Rs/Qtl)	1500-2500	2500-3200	2500-3400	Closed	1500-3700	Closed	1500-3000	Closed
Arrivals (Qtl)	200	2000	3750	Closed	7500	Closed	12000	Closed

(Source: AGRIWATCH)





Market Intelligence System

Wholesale and Retail Prices in Major Markets:

Wholesale Prices									Retail Prices		
Prices in Rs/Quintal	24.Oct.2015#			23.Oct.2015#			Agmarknet 23 rd Oct.2015*			Consumer Affairs 23 rd Oct.	Consumer Affairs 23 rd Oct.
Market	Min. Price	Max. Price	Modal Price	Min. Price	Max. Price	Modal Price	Min. Price	Max. Price	Modal Price	Modal Price	Modal Price
Delhi	1500	3200	2800	1500	3000	2500	-	-	-	1150	5200
Lasalgaon	Closed	Closed	Closed	2500	3200	2850	-	-	-	-	-
Pimpalgaon	Closed	Closed	Closed	2500	3400	2800	-	-	-	-	-
Pune	Closed	Closed	Closed	1500	3700	2600	-	-	-	-	-
Mumbai	Closed	Closed	Closed	2000	3500	2750	2700	3400	9180	1200	4600
Indore	Closed	Closed	Closed	Closed	Closed	Closed	-	-	-	NR	NR
Bangalore	2000	3600	2800	Closed	Closed	Closed	-	-	-	NR	NR
Ahmednagar	2000	3800	2900	2500	3200	2850	-	-	-	-	-
Solapur	Closed	Closed	Closed	500	3500	2000	200	3700	14080	-	-

(Source: #Agriwatch, *Agmarknet)

Onion Arrivals in Major Markets:

Arrivals in Qtls	Ahmadabad	Pune	Mumbai	Delhi	Indore	Bangalore	Ahmednagar	Solapur
24th Oct *	5827	Closed	Closed	900	Closed	41000	8000	Closed
23th Oct *	4969	7500	18750	12000	Closed	Closed	11000	25000
23th Oct #	4969	-	9180	-	-	-	-	14080

(Source: *Agriwatch, # Agmarknet)

Disclaimer

The information contained in this document has been compiled by Agriwatch from sources believed to be reliable, such as NHB, Agmarknet, etc. and directly from traders in mandis. However, users of this data are requested to use the information with due caution and crosscheck with other sources. This document is not, and should not be construed as an offer to sell or buy any commodities. This document may not be reproduced, distributed or published without the express consent of SFAC



