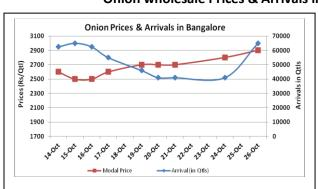
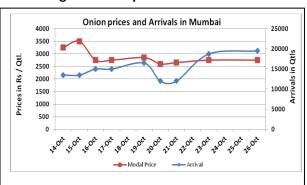
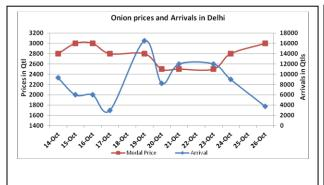
### **Onion Fundamentals:**

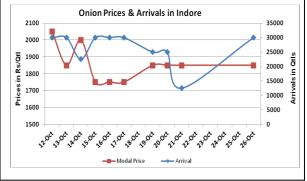
- In Maharashtra harvesting of kharif onion has started in Kolhapur, Ahmadnagar and Nasik but peak harvest will be during month of November.
- Kharif sown area in Karnataka is approximately 133574 hectares compared to last year's 122860 hectares. This year area is approximately 8.72% higher than last year.
- Across the country prices of onion has come down with increase in kharif arrivals from Maharashtra,
  A.P and Karnataka.
- In Delhi, onion is arriving in market from Rajasthan, Maharashtra and M.P. Also onion from Afghanistan/Pakistan is arriving in Azadpur mandi.

### **Onion wholesale Prices & Arrivals in Producing & Consumption Centers**









(Source: AGRIWATCH)

Note: The above graph is made on data collected by Agriwatch through private sources because Agmarknet data are not consistent and lots of gaps in reporting.

### Onion Prices & Arrivals in Major Mandis as on 26.Oct.2015

Mandis	Nashik	Lasalgaon	Pimpalgaon	Niphad	Pune	Indore	Delhi	Bangalore
Price (Rs/Qtl)	3000-3500	2500-3500	3300-3800	NA	1500-4300	500-3200	1500-3800	2000-3800
Arrivals (Qtl)	100	3000	7500	NA	9000	30000	3750	65000

### Onion Prices & Arrivals in Major Mandis as on 24.Oct.2015

	Official Frees & Artificial in Integer Methods as on 2-nocci2015										
Mandis	Nashik	Lasalgaon	Pimpalgaon	Niphad Pune		Indore	Delhi	Bangalore			
Price (Rs/Qtl)	3000-4000	Closed	Closed	2800-3200	Closed	Closed	1500-3200	2000-3600			
Arrivals (Qtl)	150	Closed	Closed	75	Closed	Closed	9000	41000			

(Source: AGRIWATCH)





# **Market Intelligence System**

# Daily Onion Report 27 Oct, 2015

## Wholesale and Retail Prices in Major Markets:

Wholesale Prices									Retail Prices					
Prices in Rs/Quintal	26.Oct.2015#			24.Oct.2015#			Agmarknet 24 <sup>th</sup> Oct.2015*			Consumer Affairs 26 <sup>th</sup>	Consumer Affairs 26 <sup>th</sup>			
										Oct.	Oct.			
Market	Min.	Max.	Modal	Min.	Max.	Modal	Min.	Max.	Modal	Modal	Modal Price			
IVIUI KCC	Price	Price	Price	Price	Price	Price	Price	Price	Price	Price				
Delhi	1500	3800	3000	1500	3200	2800	-	-	-	2688	5200			
Lasalgaon	2500	3500	3000	Closed	Closed	Closed	-	-	-	-	-			
Pimpalgaon	3300	3800	3200	Closed	Closed	Closed	-	-	-	-	-			
Pune	1500	4300	2900	Closed	Closed	Closed	-	-	-	-	-			
Mumbai	2000	3500	2750	Closed	Closed	Closed	-	-	-	3150	4600			
Indore	500	3200	1850	Closed	Closed	Closed	-	-	-	4000	4400			
Bangalore	2000	3800	2900	2000	3600	2800	-	-	-	NR	3500			
Ahmednagar	3500	4300	3900	2000	3800	2900	-	-	-	-	-			
Solapur	1000	4000	2500	Closed	Closed	Closed	-	-	-	-	-			

(Source: #Agriwatch,\*Agmarknet)

### **Onion Arrivals in Major Markets:**

Arrivals in Qtls	Ahmadabad	Pune	Mumbai	Delhi	Indore	Bangalore	Ahmednagar	Solapur
26th Oct *	7850	9000	19500	3750	30000	65000	12500	45000
24th Oct *	5827	Closed	Closed	900	Closed	41000	8000	Closed
24th Oct #	-	-	-	-	-	-	-	-

(Source: \*Agriwatch, # Agmarknet)

#### Disclaime

The information contained in this document has been compiled by Agriwatch from sources believed to be reliable, such as NHB, Agmarknet, etc. and directly from traders in mandis. However, users of this data are requested to use the information with due caution and crosscheck with other sources. This document is not, and should not be construed as an offer to sell or buy any commodities. This document may not be reproduced, distributed or published without the express consent of SFAC



