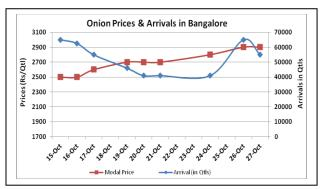
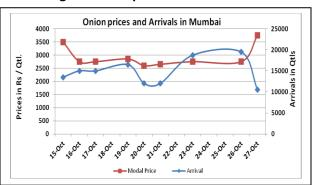
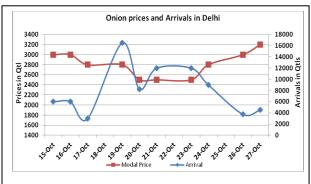
### **Onion Fundamentals:**

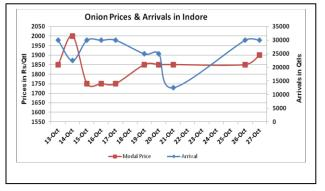
- In Delhi, modal onion prices are trading at Rs 2800/ quintal compared to last year prices of Rs 1790/ quintal during same time.
- In Bangalore, crop is arriving in market from local region and crop area is higher than last year in Karnataka. Prices are trading at Rs 2860/ quintal compared to last year price of Rs 1980/ quintal during same time.
- In Maharashtra harvesting of kharif onion has started in Kolhapur, Ahmadnagar and Nasik but peak harvest will be during month of November.
- Across the country prices of onion has come down with increase in kharif arrivals from Maharashtra,
  A.P and Karnataka.

### Onion wholesale Prices & Arrivals in Producing & Consumption Centers









(Source: AGRIWATCH)

Note: The above graph is made on data collected by Agriwatch through private sources because Agmarknet data are not consistent and lots of gaps in reporting.

### Onion Prices & Arrivals in Major Mandis as on 27.Oct.2015

Mandis	Nashik	Lasalgaon	Pimpalgaon	Niphad	Pune	Indore	Delhi	Bangalore
Price (Rs/Qtl)	2500-4000	3000-4000	3000-3800	NA	2000-4500	500-3300	2500-4000	2000-3800
Arrivals (QtI)	200	2000	7500	NA	7500	30000	4500	55000

Onion Prices & Arrivals in Major Mandis as on 26.Oct.2015

Mandi	S	Nashik	Lasalgaon	Pimpalgaon	Niphad	Pune	Indore	Delhi	Bangalore
Price (Rs/	Qtl)	3000-3500	2500-3500	3300-3800	NA	1500-4300	500-3200	1500-3800	2000-3800
Arrivals (	Qtl)	100	3000	7500	NA	9000	30000	3750	65000

(Source: AGRIWATCH)





# **Market Intelligence System**

## Daily Onion Report 28 Oct, 2015

Wholesale and Retail Prices in Major Markets:

Wholesale Prices									Retail Prices		
Prices in Rs/Quintal	27.Oct.2015#			26.Oct.2015#			Agmarknet 26 <sup>th</sup> Oct.2015*			Consumer Affairs 27 <sup>th</sup> Oct.	Consumer Affairs 27 <sup>th</sup> Oct.
Market	Min. Price	Max. Price	Modal Price	Min. Price	Max. Price	Modal Price	Min. Price	Max. Price	Modal Price	Modal Price	Modal Price
Delhi	2500	4000	3200	1500	3800	3000	2000	3250	2833	NR	NR
Lasalgaon	3000	4000	3500	2500	3500	3000	-	-	-	-	-
Pimpalgaon	3000	3800	3100	3300	3800	3200	2190	4112	3851	-	-
Pune	2000	4500	3250	1500	4300	2900	-	-	-	-	-
Mumbai	3000	4500	3750	2000	3500	2750	2800	3500	3100	3150	4600
Indore	500	3300	1900	500	3200	1850	750	3500	2500	4000	4400
Bangalore	2000	3800	2900	2000	3800	2900	1600	3200	2400	NR	3500
Ahmednagar	3500	4300	3900	3500	4300	3900	200	4325	3200	-	-
Solapur	500	3700	2100	1000	4000	2500	200	4000	1700	-	-

(Source: #Agriwatch, \*Agmarknet)

### **Onion Arrivals in Major Markets:**

Arrivals in Qtls	Ahmadabad	Pune	Mumbai	Delhi	Indore	Bangalore	Ahmednagar	Solapur
27th Oct *	7887	7500	10500	4500	30000	55000	12500	30000
26th Oct *	7850	9000	19500	3750	30000	65000	12500	45000
26th Oct #	7850	-	11650	2285	12225	141680	19820	37380

(Source: \*Agriwatch, # Agmarknet)

#### Disclaime

The information contained in this document has been compiled by Agriwatch from sources believed to be reliable, such as NHB, Agmarknet, etc. and directly from traders in mandis. However, users of this data are requested to use the information with due caution and crosscheck with other sources. This document is not, and should not be construed as an offer to sell or buy any commodities. This document may not be reproduced, distributed or published without the express consent of SFAC



