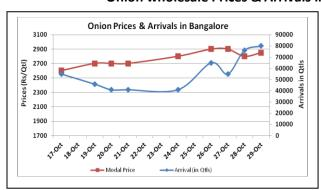
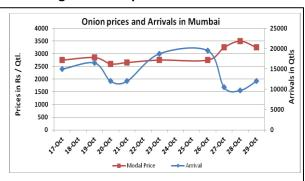
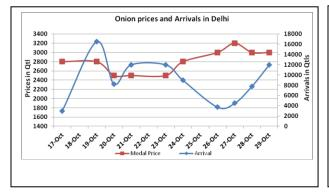
Onion Fundamentals:

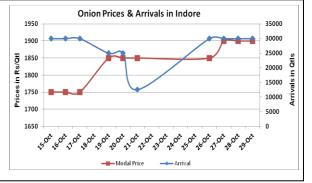
- In Delhi, modal onion prices are trading at Rs 2800/ quintal compared to last year prices of Rs 1790/ quintal during same time.
- In Delhi, fresh crop is arriving in market from Maharashtra, Rajasthan, Gujarat and Karnataka. Maximum prices are fetched by Maharashtra onion followed by Rajasthan onion.
- In Bangalore, crop is arriving in market from local region and crop area is higher than last year in Karnataka. Prices are trading at Rs 2860/ quintal compared to last year price of Rs 1980/ quintal during same time.
- In Maharashtra harvesting of kharif onion has started in Kolhapur, Ahmednagar and Nasik but peak harvest will be during month of November.

Onion wholesale Prices & Arrivals in Producing & Consumption Centers









(Source: AGRIWATCH)

Note: The above graph is made on data collected by Agriwatch through private sources because Agmarknet data are not consistent and lots of gaps in reporting.

Onion Prices & Arrivals in Major Mandis as on 29.Oct.2015

Mandis	Nashik	Lasalgaon	Pimpalgaon	impalgaon Niphad		Indore	Delhi	Bangalore
Price (Rs/Qtl)	3000-4000	2500-3500	2800-3400	NA	1800-4500	500-3300	2500-3500	2000-3700
Arrivals (Qtl)	300	2500	10000	NA	12000	30000	12000	80000

Onion Prices & Arrivals in Major Mandis as on 28.Oct.2015

Mandis	Nashik	Lasalgaon	Pimpalgaon	Niphad	Pune	Indore	Delhi	Bangalore
Price (Rs/C	tl) 3500-4000	2500-3500	2800-3500	NA	2000-4700	500-3300	2500-3800	2000-3600
Arrivals (Q	:I) 200	3000	10000	NA	7500	30000	7800	76000





Market Intelligence System

Daily Onion Report 30 Oct, 2015

(Source: AGRIWATCH)

Wholesale and Retail Prices in Major Markets:

Wholesale Prices									Retail Prices		
Prices in Rs/Quintal	29.Oct.2015#			28.Oct.2015#			Agmarknet 28 th Oct.2015*			Consumer Affairs 29 th Oct.	Consumer Affairs 29 th Oct.
Market	Min. Price	Max. Price	Modal Price	Min. Price	Max. Price	Modal Price	Min. Price	Max. Price	Modal Price	Modal Price	Modal Price
Delhi	2500	3500	3000	2500	3800	3000	2125	4000	3323	2813	5200
Lasalgaon	2500	3500	3000	2500	3500	3000	1500	3705	3400	-	-
Pimpalgaon	2800	3400	3200	2800	3500	3200	2381	3870	3680	-	-
Pune	1800	4500	3150	2000	4700	3350	-	-	-	-	-
Mumbai	2000	4500	3750	2000	5000	4000	3100	4300	3600	3700	4500
Indore	500	3300	1900	500	3300	1900	250	3000	2000	3600	4000
Bangalore	2000	3700	80000	2000	3600	2800	1600	3200	2400	NR	NR
Ahmednagar	3500	3800	3650	3500	4300	3900	-	-	-	-	-
Solapur	500	3500	2000	500	3500	2000	200	3900	1500	-	-

(Source: #Agriwatch, *Agmarknet)

Onion Arrivals in Major Markets:

Arrivals in Qtls	Ahmadabad	Pune	Mumbai	Delhi	Indore	Bangalore	Ahmednagar	Solapur
29th Oct *	8738	12000	12000	12000	30000	80000	20000	38000
28th Oct *	8707	7500	9750	7800	30000	76000	12500	40000
28th Oct #	8707	-	8010	5347	20650	133710	-	36520

(Source: *Agriwatch, # Agmarknet)

Disclaimer

The information contained in this document has been compiled by Agriwatch from sources believed to be reliable, such as NHB, Agmarknet, etc. and directly from traders in mandis. However, users of this data are requested to use the information with due caution and crosscheck with other sources. This document is not, and should not be construed as an offer to sell or buy any commodities. This document may not be reproduced, distributed or published without the express consent of SFAC



