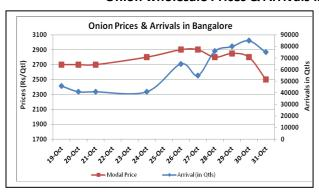
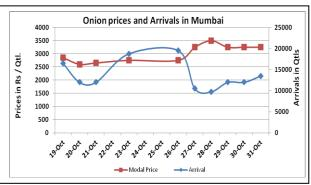
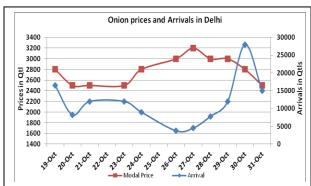
Onion Fundamentals:

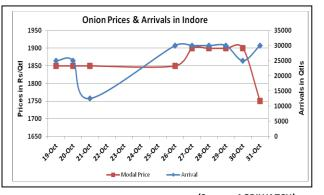
- Weak sentiment witnessed in Onion major domestic market on Saturday.
- In Delhi, modal onion prices are trading at Rs 2500/ quintal compared to last year prices of Rs 1800/ quintal during same time.
- In Delhi, fresh crop is arriving in market from Maharashtra, Rajasthan, Gujarat and Karnataka. Maximum prices are fetched by Maharashtra onion followed by Rajasthan onion.
- In Bangalore, crop is arriving in market from local region and crop area is higher than last year in Karnataka. Prices are trading at Rs 2860/ quintal compared to last year price of Rs 1980/ quintal during same time.
- In Maharashtra harvesting of kharif onion has started in Kolhapur, Ahmednagar and Nasik but peak harvest will be during month of November.

Onion wholesale Prices & Arrivals in Producing & Consumption Centers









(Source: AGRIWATCH)

Note: The above graph is made on data collected by Agriwatch through private sources because Agmarknet data are not consistent and lots of gaps in reporting.

Onion Prices & Arrivals in Major Mandis as on 31.Oct.2015

Mandis	Nashik	Lasalgaon	Pimpalgaon	Niphad	Pune	Indore	Delhi	Bangalore
Price (Rs/Qtl)	2500-3000	Closed	Closed	2500-3000	Closed	500-3000	1500-3000	2000-3000
Arrivals (Qtl)	300	Closed	Closed	1800	Closed	30000	15000	75000

Onion Prices & Arrivals in Major Mandis as on 30.Oct.2015

Mandis	Nashik	Lasalgaon	Pimpalgaon	Niphad	Pune	Indore	Delhi	Bangalore
Price (Rs/Qt	I) 3500-4000	2500-3500	2500-3400	NA	1500-4500	500-3300	2000-3200	2000-3600
Arrivals (Qt	400	2500	11250	NA	15000	25000	28000	85000

(Source: AGRIWATCH)





Market Intelligence System

Daily Onion Report 2nd Nov, 2015

Wholesale and Retail Prices in Major Markets:

Wholesale Prices									Retail Prices		
Prices in Rs/Quintal	31.Oct.2015#			30.Oct.2015#			Agmarknet 30 th Oct.2015*			Consumer Affairs 30 th	Consumer Affairs 30 th
					Т	1				Oct.	Oct.
Market	Min.	Max.	Modal	Min.	Max.	Modal	Min.	Max.	Modal	Modal	Modal Price
ivialKet	Price	Price	Price	Price	Price	Price	Price	Price	Price	Price	
Delhi	1500	3000	2500	2000	3200	2800	1875	3500	2841	2688	5200
Lasalgaon	Closed	Closed	Closed	2500	3500	3000	-	-	-	-	-
Pimpalgaon	Closed	Closed	Closed	2500	3400	3000	2100	3981	3601	-	-
Pune	Closed	Closed	Closed	1500	4500	3000	1000	4500	4300	-	-
Mumbai	2000	4500	3250	2000	4500	3250	2900	4000	3400	3700	4500
Indore	500	3000	1750	500	3300	1900	250	2750	1750	3600	4000
Bangalore	2000	3000	2500	2000	3600	2800	1400	3100	2250	3500	4000
Ahmednagar	2500	3200	2850	3500	3800	3650	-	-	-	-	-
Solapur	1000	3000	2000	500	3000	1750	100	3750	1400	-	-

(Source: #Agriwatch,*Agmarknet)

Onion Arrivals in Major Markets:

Arrivals in Qtls	Ahmadabad	Pune	Mumbai	Delhi	Indore	Bangalore	Ahmednagar	Solapur
31th Oct *	10006	Closed	13500	15000	30000	75000	12500	35000
30th Oct *	7895	15000	12000	28000	25000	85000	20000	30000
30th Oct #	7895	10450	13420	15121	16775	85080	-	32550

(Source: *Agriwatch, # Agmarknet)

Disclaime

The information contained in this document has been compiled by Agriwatch from sources believed to be reliable, such as NHB, Agmarknet, etc. and directly from traders in mandis. However, users of this data are requested to use the information with due caution and crosscheck with other sources. This document is not, and should not be construed as an offer to sell or buy any commodities. This document may not be reproduced, distributed or published without the express consent of SFAC



