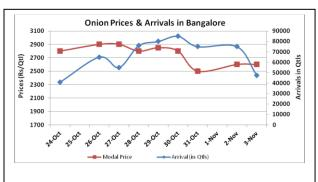
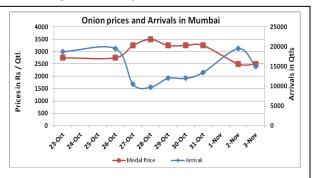
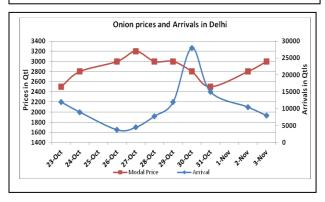
Onion Fundamentals:

- In Delhi, modal onion prices are trading at Rs 2800/ quintal compared to last year prices of Rs 1800/ quintal during same time.
- In Delhi, fresh crop is arriving in market from Maharashtra, Rajasthan, Gujarat and Karnataka. Maximum prices are fetched by Maharashtra onion followed by Rajasthan onion.
- In Lasalgaon, prices are trading at Rs 2350/ quintal compared to last year price of Rs 1700/ quintal during same time. Prices are expected to come down after Diwali with peak arrival of kharif crop in market.
- In Bangalore, crop is arriving in market from local region and crop area is higher than last year in Karnataka. Prices are trading at Rs 2860/ quintal compared to last year price of Rs 1980/ quintal during same time.

Onion wholesale Prices & Arrivals in Producing & Consumption Centers









(Source: AGRIWATCH)

Note: The above graph is made on data collected by Agriwatch through private sources because Agmarknet data are not consistent and lots of gaps in reporting.

Onion Prices & Arrivals in Major Mandis as on 03.Nov.2015

Mandis	Nashik	Lasalgaon	Pimpalgaon	Niphad	Pune	Indore	Delhi	Bangalore
Price (Rs/QtI)	2000-3000	2000-2700	2200-2800	NA	800-4200	500-2200	1500-3300	2000-3200
Arrivals (Qtl)	300	5000	18750	NA	12000	30000	7950	47500

Onion Prices & Arrivals in Major Mandis as on 02.Nov.2015

Mandis	Nashik	Lasalgaon	Pimpalgaon	Niphad	Pune	Indore	Delhi	Bangalore
Price (Rs/Qtl)	2000-2500	2000-2700	2200-2900	NA	700-4300	500-2500	1500-3000	2000-3200
Arrivals (Qtl)	300	4000	18750	NA	12000	27500	10500	75000

(Source: AGRIWATCH)





Market Intelligence System

Daily Onion Report 4 Nov, 2015

Wholesale and Retail Prices in Major Markets:

Wholesale Prices									Retail Prices		
Prices in Rs/Quintal	03.Nov.2015#			02.Nov.2015#			Agmarknet 2 nd Nov.2015*			Consumer Affairs 2 nd Nov.	Consumer Affairs 2 nd Nov.
Market	Min.	Max.	Modal	Min.	Max.	Modal	Min.	Max.	Modal	Modal	Modal Price
IVIAIREL	Price	Price	Price	Price	Price	Price	Price	Price	Price	Price	
Delhi	1500	3300	3000	1500	3000	2800	-	-	-	2218	5000
Lasalgaon	2000	2700	2350	2000	2700	2350	1500	2615	2200	-	-
Pimpalgaon	2200	2800	2500	2200	2900	2500	-	-	-	-	-
Pune	800	4200	2500	700	4300	2500	1000	4500	4300	-	-
Mumbai	2000	3000	2500	2000	3000	2500	2900	4000	3400	3450	4800
Indore	500	2200	1350	500	2500	1500	250	2000	1500	3300	3500
Bangalore	2000	3200	2600	2000	3200	2600	1400	3000	2200	3300	4000
Ahmednagar	2500	3200	2850	2500	3200	2850	-	-	-	-	-
Solapur	500	2500	1500	500	3200	1850	-	-	-	-	-

(Source: #Agriwatch,*Agmarknet)

Onion Arrivals in Major Markets:

Arrivals in Qtls	Ahmadabad	Pune	Mumbai	Delhi	Indore	Bangalore	Ahmednagar	Solapur
03th Nov *	8745	12000	15000	7950	30000	47500	12500	40000
02th Nov *	9877	12000	19500	10500	27500	75000	12500	32500
02th Nov #	NR	7730	13800	-	29500	75330	-	-

(Source: *Agriwatch, # Agmarknet)

Disclaime

The information contained in this document has been compiled by Agriwatch from sources believed to be reliable, such as NHB, Agmarknet, etc. and directly from traders in mandis. However, users of this data are requested to use the information with due caution and crosscheck with other sources. This document is not, and should not be construed as an offer to sell or buy any commodities. This document may not be reproduced, distributed or published without the express consent of SFAC



