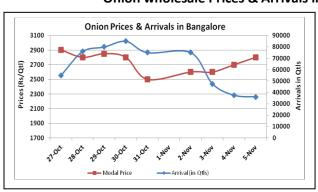
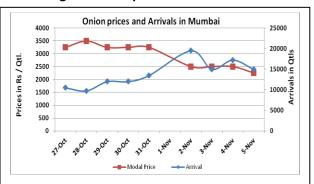
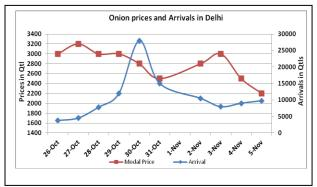
Onion Fundamentals:

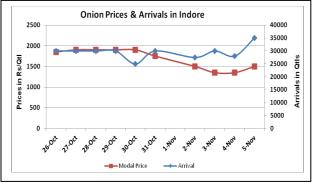
- In Delhi, modal onion prices are trading at Rs 2800/ quintal compared to last year prices of Rs 1800/ quintal during same time.
- In Delhi, fresh crop is arriving in market from Maharashtra, Rajasthan, Gujarat, A.P and Karnataka. Maximum prices are fetched by Maharashtra onion followed by Rajasthan onion.
- In Lasalgaon market modal prices are trading at Rs 2500/ quintal compared to last year prices of Rs 1700/ quintal. In coming weeks prices are expected to fall down and expected to trade between 2000-Rs 2300/ quintal because of peak arrival of kharif crop from producing regions.
- Across the country prices of onion has decreased due to higher kharif arrivals from producing regions and arrivals are expected to continue on higher side after Diwali festival.

Onion wholesale Prices & Arrivals in Producing & Consumption Centers









(Source: AGRIWATCH)

Note: The above graph is made on data collected by Agriwatch through private sources because Agmarknet data are not consistent and lots of gaps in reporting.

Onion Prices & Arrivals in Major Mandis as on 05.Nov.2015

Mandis	Nashik	Lasalgaon	Pimpalgaon	Niphad	Pune	Indore	Delhi	Bangalore
Price (Rs/Qtl)	2200-3000	2000-3000	2200-3000	NA	600-4300	500-2500	1500-2800	2000-3600
Arrivals (Qtl)	400	5000	27500	NA	9000	35000	9750	36000

Onion Prices & Arrivals in Major Mandis as on 04.Nov.2015

Mandis	Nashik	Lasalgaon	Pimpalgaon	Niphad	Pune	Indore	Delhi	Bangalore
Price (Rs/Qtl)	2000-3000	2000-2700	2200-3000	NA	700-4300	500-2200	1500-3000	2000-3400
Arrivals (Qtl)	700	5000	20000	NA	9000	28000	9000	37500

(Source: AGRIWATCH)





Market Intelligence System

Daily Onion Report 6 Nov, 2015

Wholesale and Retail Prices in Major Markets:

Wholesale Prices										Retail Prices	
Prices in Rs/Quintal	05.Nov.2015#			04.Nov.2015#			Agmarknet 4 th Nov.2015*			Consumer Affairs 5 th Nov.	Consumer Affairs 5 th Nov.
Market	Min.	Max.	Modal	Min.	Max.	Modal	Min.	Max.	Modal	Modal	Modal Price
Widiket	Price	Price	Price	Price	Price	Price	Price	Price	Price	Price	
Delhi	1500	2800	2200	1500	3000	2500	1250	3188	2625	2000	4900
Lasalgaon	2000	3000	2500	2000	2700	2350	-	-	-	-	-
Pimpalgaon	2200	3000	2500	2200	3000	2800	1300	3044	1901	-	-
Pune	600	4300	2450	700	4300	2500	800	4200	4000	-	-
Mumbai	1500	3000	2250	2000	3000	2500	2900	4000	3400	3450	4700
Indore	500	2500	1500	500	2200	1350	100	1875	1375	3300	3500
Bangalore	2000	3600	2800	2000	3400	2700	1400	3000	2200	3500	4000
Ahmednagar	2100	3300	2700	2500	3200	2850	-	-	-	-	-
Solapur	1000	3500	2250	500	2500	1500	200	3500	1300	-	-

(Source: #Agriwatch,*Agmarknet)

Onion Arrivals in Major Markets:

Arrivals in Qtls	Ahmadabad	Pune	Mumbai	Delhi	Indore	Bangalore	Ahmednagar	Solapur
05th Nov *	10178	9000	15000	9750	35000	36000	20000	40000
04th Nov *	12242	9000	17250	9000	28000	37500	12500	40000
04th Nov #	12242	7910	10400	7528	33950	36690	-	32250

(Source: *Agriwatch, # Agmarknet)

Disclaime

The information contained in this document has been compiled by Agriwatch from sources believed to be reliable, such as NHB, Agmarknet, etc. and directly from traders in mandis. However, users of this data are requested to use the information with due caution and crosscheck with other sources. This document is not, and should not be construed as an offer to sell or buy any commodities. This document may not be reproduced, distributed or published without the express consent of SFAC



