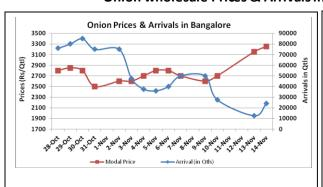
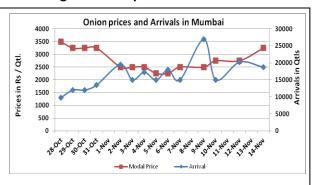
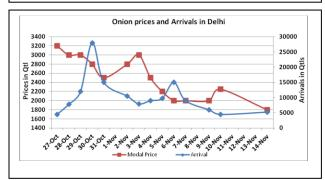
Onion Fundamentals:

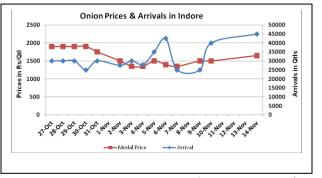
- Lasalgaon market is expected to open today after a long gap of one week due to festival time. It is expected that market may be in the range between Rs 2000-Rs 2300/ quintal.
- In Delhi, modal onion prices are trading at Rs 1800/ quintal compared to last year prices of Rs 1700/ quintal during same time.
- In Delhi, fresh crop is arriving in market from Maharashtra, Rajasthan, Gujarat, A.P and Karnataka. Maximum prices are fetched by Maharashtra onion followed by Rajasthan onion.
- Arrivals are expected to increase in coming days as farmers will harvest their crop full fledge as festival season is over.

Onion wholesale Prices & Arrivals in Producing & Consumption Centers









(Source: AGRIWATCH)

Note: The above graph is made on data collected by Agriwatch through private sources because Agmarknet data are not consistent and lots of gaps in reporting.

Onion Prices & Arrivals in Major Mandis as on 14. Nov. 2015

Man dis	Nashik	Lasalgaon	Pimpalgaon	Niphad	Pune	Indore	Delhi	Bangalore
Price (Rs/QtI)	Closed	Closed	Closed	Closed	Closed	1000-2300	1500-2500	2500-4000
Arrivals (Qtl)	Closed	Closed	Closed	Closed	Closed	45000	5250	24000

Onion Prices & Arrivals in Major Mandis as on 13.Nov.2015

Man dis	Nashik	Lasalgaon	Pimpalgaon	Niphad	Pune	Indore	Delhi	Bangalore
Price (Rs/QtI)	Closed	Closed	Closed	Closed	1000-5000	Closed	Closed	2500-3800
Arrivals (Qtl)	Closed	Closed	Closed	Closed	6000	Closed	Closed	12500

(Source: AGRIWATCH)





Market Intelligence System

Daily Onion Report 16 Nov, 2015

Wholesale and Retail Prices in Major Markets:

	Wholesale Prices								Retail Prices		
Prices in Rs/Quintal	14.Nov.2015#			13.Nov.2015#			Agmarknet 13 th Nov.2015*			Consumer Affairs 13 th Nov.	Consumer Affairs 13 th Nov.
Market	Min.	Max.	Modal	Min.	Max.	Modal	Min.	Max.	Modal	Modal	Modal Price
With No.	Price	Price	Price	Price	Price	Price	Price	Price	Price	Price	Modalifice
Delhi	1500	2500	1800	Closed	Closed	Closed	1000	3125	2330	2063	4300
Lasalgao n	Closed	Closed	Closed	Closed	Closed	Closed	-	-	-	-	-
Pimpalgaon	Closed	Closed	Closed	Closed	Closed	Closed	-	1	1	-	-
Pune	Closed	Closed	Closed	1000	5000	3000	-	-	-	•	1
Mumbai	3000	3500	3250	Closed	Closed	Closed	-	-	-	NR	3800
Indore	1000	2300	1650	Closed	Closed	Closed	-	-	-	2000	2500
Bangalore	2500	4000	3250	2500	3800	3150	1800	3600	2700	3300	3800
Ahmednagar	1000	3800	2400	Closed	Closed	Closed	-	-	-	-	-
Solapur	1000	4500	2750	500	4000	2250	-	-	-	-	-

(Source: #Agriwatch, *Agmarknet)

Onion Arrivals in Major Markets:

Arrivals in Qtls	Ahmadabad	Pune	Mumbai	Delhi	Indore	Bangalore	Ahmednagar	Solapur
14th Nov *	Closed	Closed	18750	5250	45000	24000	12500	30000
13th Nov *	Closed	6000	Closed	Closed	Closed	12500	Closed	Closed
13th Nov #	NR	NR	NR	4666	NR	13840	NR	NR

(Source: *Agriwatch, # Agmarknet)

Disclaime

The information contained in this document has been compiled by Agriwatch from sources believed to be reliable, such as NHB, Agmarknet, etc. and directly from traders in mandis. However, users of this data are requested to use the information with due caution and crosscheck with other sources. This document is not, and should not be construed as an offer to sell or buy any commodities. This document may not be reproduced, distributed or published without the express consent of SFAC



