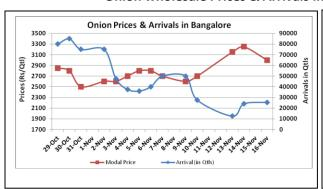
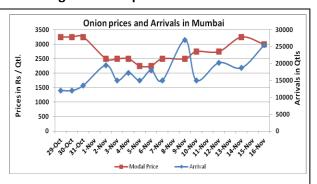
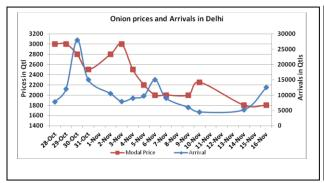
Onion Fundamentals:

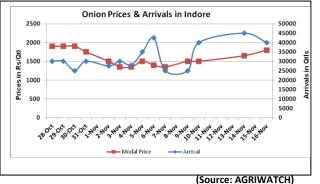
- In Lasalgaon market as expected prices have fallen down and trading near Rs 2200/ quintal compared
 to last week price of Rs 2350/ quintal. Arrivals have also increased and expected to continue with
 similar pace.
- In Delhi, modal onion prices are trading at Rs 1800/ quintal compared to last year prices of Rs 1700/ quintal during same time.
- In Delhi, arrivals have increased after a gap of one week and crop is mainly arriving in market from Rajasthan, Gujarat, Maharashtra, Karnataka and A.P.
- Arrivals are expected to increase in coming days as farmers will harvest their crop full fledge as festival season is over.

Onion wholesale Prices & Arrivals in Producing & Consumption Centers









Note: The above graph is made on data collected by Agriwatch through private sources because Agmarknet data are not consistent and lots of gaps in reporting.

Onion Prices & Arrivals in Major Mandis as on 16.Nov.2015

Mandis	Nashik	Lasalgaon	Pimpalgaon	Niphad	Pune	Indore	Delhi	Bangalore
Price (Rs/Qtl)	Closed	1900-2500	1000-2200	1600-2500	1500-5000	1000-2600	1700-2600	2000-4000
Arrivals (Qtl)	Closed	6000	17500	100	7500	40000	12500	25500

Onion Prices & Arrivals in Major Mandis as on 14.Nov.2015

Mandis	Nashik	Lasalgaon	Pimpalgaon	Niphad	Pune	Indore	Delhi	Bangalore
Price (Rs/Qtl)	Closed	Closed	Closed	Closed	Closed	1000-2300	1500-2500	2500-4000
Arrivals (Qtl)	Closed	Closed	Closed	Closed	Closed	45000	5250	24000

(Source: AGRIWATCH)

Wholesale and Retail Prices in Major Markets:





Market Intelligence System

Daily Onion Report 17 Nov, 2015

Wholesale Prices									Retail Prices		
Prices in Rs/Quintal	16.Nov.2015#			14.Nov.2015#			Agmarknet 14 th Nov.2015*			Consumer Affairs 16 th Nov.	Consumer Affairs 16 th Nov.
Market	Min. Price	Max. Price	Modal Price	Min. Price	Max. Price	Modal Price	Min. Price	Max. Price	Modal Price	Modal Price	Modal Price
Delhi	1700	2600	1800	1500	2500	1800	1000	3000	2270	2063	4300
Lasalgaon	1900	2500	2200	Closed	Closed	Closed	-	-	-	-	-
Pimpalgaon	1000	2200	1800	Closed	Closed	Closed	-	-	-	-	-
Pune	1500	5000	3250	Closed	Closed	Closed	-	-	-	-	-
Mumbai	2000	4000	3000	3000	3500	3250	-	-	-	3000	4000
Indore	1000	2600	1800	1000	2300	1650	-	-	-	2000	2200
Bangalore	2000	4000	3000	2500	4000	3250	-	-	-	4200	5000
Ahmednagar	1000	4500	2750	1000	3800	2400	-	-	-	-	-
Solapur	1000	4000	2500	1000	4500	2750	350	4700	2000	-	-

(Source: #Agriwatch,*Agmarknet)

Onion Arrivals in Major Markets:

Arrivals in Qtls	Arrivals in Qtls Ahmadabad		Mumbai	Delhi	Indore	Bangalore	Ahmednagar	Solapur
16th Nov *	NR	7500	25500	12500	40000	25500	15000	35000
14th Nov *	Closed	Closed	18750	5250	45000	24000	12500	30000
14th Nov #	6965	-	-	-	-	-	-	22630

(Source: *Agriwatch, # Agmarknet)

Disclaime

The information contained in this document has been compiled by Agriwatch from sources believed to be reliable, such as NHB, Agmarknet, etc. and directly from traders in mandis. However, users of this data are requested to use the information with due caution and crosscheck with other sources. This document is not, and should not be construed as an offer to sell or buy any commodities. This document may not be reproduced, distributed or published without the express consent of SFAC



