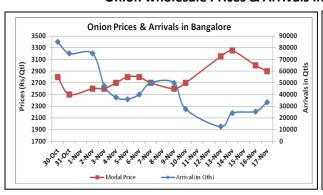
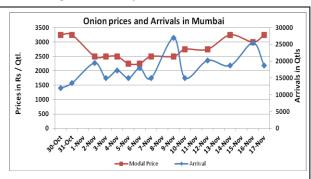
### **Onion Fundamentals:**

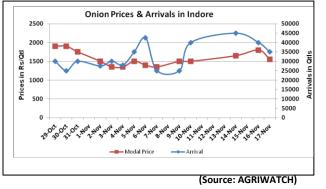
- In Lasalgaon market as expected prices have fallen down and trading near Rs 2200/ quintal compared to last week price of Rs 2350/ quintal. Arrivals have also increased and expected to continue with similar pace.
- In Delhi, modal onion prices are trading at Rs 2000/ quintal compared to last year prices of Rs 1550/ quintal during same time.
- In Delhi, arrivals have increased after a gap of one week and crop is mainly arriving in market from Rajasthan, Gujarat, Maharashtra, Karnataka and A.P.
- Arrivals are expected to increase in coming days as farmers will harvest their crop full fledge as festival season is over.

## Onion wholesale Prices & Arrivals in Producing & Consumption Centers









Note: The above graph is made on data collected by Agriwatch through private sources because Agmarknet data are not consistent and lots of gaps in reporting.

Onion Prices & Arrivals in Major Mandis as on 17. Nov. 2015

Mandis	Nashik	Lasalgaon	Pimpalgaon	Niphad	Pune	Indore	Delhi	Bangalore
Price (Rs/Qtl)	Closed	2000-2500	2200-2900	1182-2290	1000-5000	500-2600	2000-3000	2000-3800
Arrivals (Qtl)	Closed	6000	13750	140	9000	35000	10500	33500

### Onion Prices & Arrivals in Major Mandis as on 16.Nov.2015

Mandis	Nashik	Lasalgaon	Pimpalgaon	Niphad	Pune	Indore	Delhi	Bangalore
Price (Rs/Qtl)	Closed	1900-2500	1000-2200	1600-2500	1500-5000	1000-2600	1700-2600	2000-4000
Arrivals (Qtl)	Closed	6000	17500	100	7500	40000	12500	25500

(Source: AGRIWATCH)





# **Market Intelligence System**

# Daily Onion Report 18 Nov, 2015

Wholesale and Retail Prices in Major Markets:

Wholesale Prices									Retail Prices		
Prices in Rs/Quintal	17.Nov.2015#			16.Nov.2015#			Agmarknet 16 <sup>th</sup> Nov.2015*			Consumer Affairs 17 <sup>th</sup> Nov.	Consumer Affairs 17 <sup>th</sup> Nov.
Market	Min. Max. Moda		Modal	Min.	Max.	Modal	Min.	Max.	Modal	Modal	Modal Price
IVIGIRE	Price	Price	Price	Price	Price	Price	Price	Price	Price	Price	IVIOGAL FILCE
Delhi	2000	3000	2000	1700	2600	1800	1000	3125	2303	2063	4300
Lasalgaon	2000	2500	2250	1900	2500	2200	1700	2960	2600	-	-
Pimpalgaon	2200	2900	2300	1000	2200	1800	500	3193	1950	-	-
Pune	1000	5000	3000	1500	5000	3250	-	-	-	-	-
Mumbai	2500	4000	3250	2000	4000	3000	2100	3300	2600	2700	3200
Indore	500	2600	1550	1000	2600	1800	-	-	-	2000	2200
Bangalore	2000	3800	2900	2000	4000	3000	1800	3600	2700	4200	5000
Ahmednagar	1000	4500	2750	1000	4500	2750	-	-	-	-	-
Solapur	1000	3500	2250	1000	4000	2500	250	4500	1800	-	-

(Source: #Agriwatch,\*Agmarknet)

### **Onion Arrivals in Major Markets:**

Arrivals in Qtls	Ahmadabad	Pune Mumbai		Delhi	Indore	Bangalore	Ahmednagar	Solapur	
17th Nov *	8776	9000	18750	10500	35000	33500	15000	35000	
16th Nov *	NR	7500	25500	12500	40000	25500	15000	35000	
16th Nov #	7965	-	18700	3768	-	64860	-	34440	

(Source: \*Agriwatch, # Agmarknet)

#### Disclaime

The information contained in this document has been compiled by Agriwatch from sources believed to be reliable, such as NHB, Agmarknet, etc. and directly from traders in mandis. However, users of this data are requested to use the information with due caution and crosscheck with other sources. This document is not, and should not be construed as an offer to sell or buy any commodities. This document may not be reproduced, distributed or published without the express consent of SFAC



