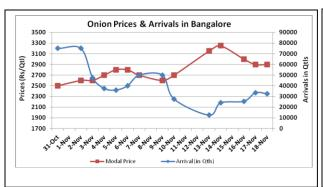
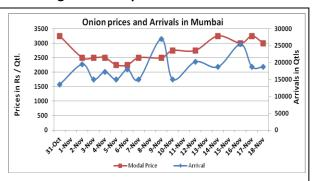
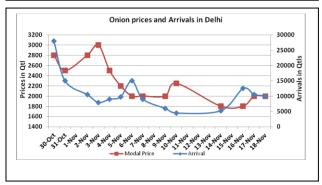
Onion Fundamentals:

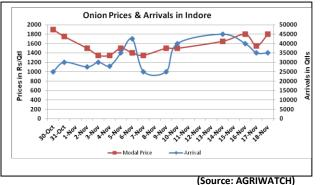
- In Lasalgaon market, prices are trading at Rs 2330/ quintal compared to last year price of Rs 1440/ quintal. Arrivals have also increased and expected to continue with similar pace.
- In Delhi, modal onion prices are trading at Rs 2000/ quintal compared to last year prices of Rs 1550/ quintal during same time.
- In Delhi, arrivals have increased after a gap of one week and crop is mainly arriving in market from Rajasthan, Gujarat, Maharashtra, Karnataka and A.P.
- Arrivals are expected to increase in coming days as farmers will harvest their crop full fledge as festival season is over.

Onion wholesale Prices & Arrivals in Producing & Consumption Centers









Note: The above graph is made on data collected by Agriwatch through private sources because Agmarknet data are not consistent and lots of gaps in reporting.

Onion Prices & Arrivals in Major Mandis as on 18. Nov. 2015

| Mandis | Nashik | Lasalgaon | Pimpalgaon | Niphad | Pune | Indore | Delhi | Bangalore |
|----------------|--------|-----------|------------|-----------|----------|----------|-----------|-----------|
| Price (Rs/Qtl) | Closed | 2000-2500 | 2400-3000 | 1200-2500 | 500-4500 | 500-2600 | 2200-2800 | 2000-3800 |
| Arrivals (Qtl) | Closed | 6400 | 15000 | 80 | 15000 | 35000 | 10000 | 32500 |

Onion Prices & Arrivals in Major Mandis as on 17.Nov.2015

| Mandis | Nashik | Lasalgaon | Pimpalgaon | Niphad | Pune | Indore | Delhi | Bangalore |
|----------------|--------|-----------|------------|-----------|-----------|----------|-----------|-----------|
| Price (Rs/Qtl) | Closed | 2000-2500 | 2200-2900 | 1182-2290 | 1000-5000 | 500-2600 | 2000-3000 | 2000-3800 |
| Arrivals (Qtl) | Closed | 6000 | 13750 | 140 | 9000 | 35000 | 10500 | 33500 |

(Source: AGRIWATCH)





Market Intelligence System

Daily Onion Report 19 Nov, 2015

Wholesale and Retail Prices in Major Markets:

| Wholesale Prices | | | | | | | | | | Retail Prices | |
|-------------------------|---------------|---------------|----------------|---------------|---------------|----------------|--------------------------------------|---------------|----------------|----------------------------------------------|----------------------------------------------|
| Prices in Rs/Quintal | 18.Nov.2015# | | | 17.Nov.2015# | | | Agmarknet 17 th Nov.2015* | | | Consumer Affairs 18 th Nov. | Consumer Affairs 18 th Nov. |
| Market | Min. Price | Max. Price | Modal Price | Min. Price | Max. Price | Modal Price | Min. Price | Max. Price | Modal Price | Modal Price | Modal Price |
| Delhi | 2200 | 2800 | 2000 | 2000 | 3000 | 2000 | 1125 | 2875 | 2226 | 2000 | 4300 |
| Lasalgaon | 2000 | 2500 | 2250 | 2000 | 2500 | 2250 | 1500 | 3100 | 2600 | NA | NA |
| Pimpalgaon | 2400 | 3000 | 2500 | 2200 | 2900 | 2300 | 700 | 3344 | 2001 | NA | NA |
| Pune | 500 | 4500 | 2500 | 1000 | 5000 | 3000 | 1500 | 5000 | 3800 | NA | NA |
| Mumbai | 2500 | 3500 | 3000 | 2500 | 4000 | 3250 | 2200 | 3400 | 2700 | 2800 | 3400 |
| Indore | - | - | - | 500 | 2600 | 1550 | 500 | 2500 | 1750 | 2000 | 2200 |
| Bangalore | 2000 | 3800 | 2900 | 2000 | 3800 | 2900 | 1800 | 3600 | 3100 | 4500 | 5000 |
| Ahmednagar | 1000 | 4500 | 2750 | 1000 | 4500 | 2750 | - | - | - | NA | NA |
| Solapur | 1000 | 3500 | 2250 | 1000 | 3500 | 2250 | 200 | 4000 | 1500 | NA | NA |

(Source: #Agriwatch,*Agmarknet)

Onion Arrivals in Major Markets:

| Arrivals in Qtls | Ahmadabad | Pune | Mumbai | Delhi | Indore | Bangalore | Ahmednagar | Solapur |
|------------------|-----------|-------|--------|-------|--------|-----------|------------|---------|
| 18th Nov * | 11393 | 15000 | 18750 | 10000 | - | 32500 | 15000 | 47000 |
| 17th Nov * | 8776 | 9000 | 18750 | 10500 | 35000 | 33500 | 15000 | 35000 |
| 17th Nov # | 8776 | 10520 | 11200 | 13935 | 31520 | 33600 | - | 36960 |

(Source: *Agriwatch, # Agmarknet)

Disclaime

The information contained in this document has been compiled by Agriwatch from sources believed to be reliable, such as NHB, Agmarknet, etc. and directly from traders in mandis. However, users of this data are requested to use the information with due caution and crosscheck with other sources. This document is not, and should not be construed as an offer to sell or buy any commodities. This document may not be reproduced, distributed or published without the express consent of SFAC



