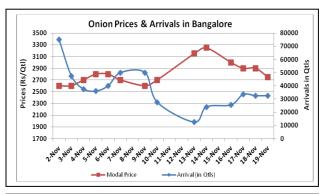
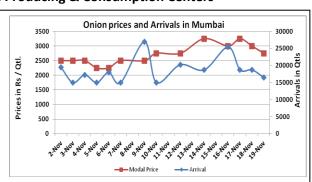
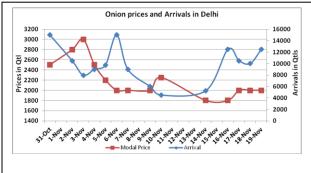
Onion Fundamentals:

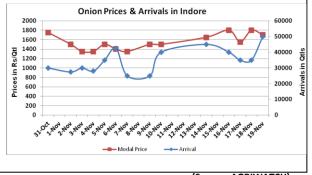
- In Lasalgaon market modal prices are trading at Rs 2230/ quintal compared to last week price of Rs 2230/ quintal. In coming weeks prices are expected to fall down further and expected to trade between 1800- Rs 2000/ quintal because of peak arrival of kharif crop from producing regions.
- In Delhi, fresh crop is arriving in market from Maharashtra, Rajasthan, Gujarat and M.P. Maximum prices are fetched by Maharashtra and M.P onion.
- Arrivals are expected to increase in coming days as farmers will harvest their crop full fledge as festival season is over.
- In Karnataka, Rabi sowing has started and targeted area is 20475 hectares. As on 16.11.2015 approximately 2750 hectares of area is sown compared to last year area of 4712 hectares during same time.

Onion wholesale Prices & Arrivals in Producing & Consumption Centers









(Source: AGRIWATCH)

Note: The above graph is made on data collected by Agriwatch through private sources because Agmarknet data are not consistent and lots of gaps in reporting.

Onion Prices & Arrivals in Major Mandis as on 19. Nov. 2015

| Mandis | Nashik | Lasalgaon | Pimpalgaon | Niphad | Pune | Indore | Delhi | Bangalore |
|----------------|--------|-----------|------------|-----------|----------|-----------|-----------|-----------|
| Price (Rs/Qtl) | Closed | 2000-2700 | 1800-2700 | 1000-1680 | 500-5000 | 1000-2400 | 1800-2500 | 2000-3500 |
| Arrivals (Qtl) | Closed | 7000 | 22500 | 240 | 15000 | 50000 | 12500 | 32500 |

Onion Prices & Arrivals in Major Mandis as on 18.Nov.2015

| Mandis | Nashik | Lasalgaon | Pimpalgaon | Niphad | Pune | Indore | Delhi | Bangalore |
|----------------|--------|-----------|------------|-----------|----------|----------|-----------|-----------|
| Price (Rs/Qtl) | Closed | 2000-2500 | 2400-3000 | 1200-2500 | 500-4500 | 500-2600 | 2200-2800 | 2000-3800 |
| Arrivals (Qtl) | Closed | 6400 | 15000 | 80 | 15000 | 35000 | 10000 | 32500 |

(Source: AGRIWATCH)





Market Intelligence System

Wholesale and Retail Prices in Major Markets:

| Wholesale Prices | | | | | | | | | | Retail Prices | |
|-------------------------|--------------|-------|-------|--------------|-------|-------|--------------------------------------|-------|-------|--|--|
| Prices in Rs/Quintal | 19.Nov.2015# | | | 18.Nov.2015# | | | Agmarknet 18 th Nov.2015* | | | Consumer Affairs 19 th Nov. | Consumer Affairs 19 th Nov. |
| | Min. | Max. | Modal | Min. | Max. | Modal | Min. | Max. | Modal | Modal | |
| Market | Price | Price | Price | Price | Price | Price | Price | Price | Price | Price | Modal Price |
| Delhi | 1800 | 2500 | 2000 | 2200 | 2800 | 2000 | 1125 | 2875 | 2226 | 1813 | 4300 |
| Lasalgaon | 2000 | 2700 | 2350 | 2000 | 2500 | 2250 | 1700 | 3002 | 2500 | - | - |
| Pimpalgaon | 1800 | 2700 | 2300 | 2400 | 3000 | 2500 | 700 | 3191 | 1911 | - | - |
| Pune | 500 | 5000 | 2750 | 500 | 4500 | 2500 | 1000 | 5000 | 4200 | - | - |
| Mumbai | 2000 | 3500 | 2750 | 2500 | 3500 | 3000 | 2100 | 3300 | 2600 | 2700 | 3400 |
| Indore | 1000 | 2400 | 1700 | - | - | - | 250 | 2250 | 1500 | 2000 | 2200 |
| Bangalore | 2000 | 3500 | 2750 | 2000 | 3800 | 2900 | 1800 | 3600 | 2700 | 4500 | 5200 |
| Ahmednagar | | | | 1000 | 4500 | 2750 | - | - | - | - | - |
| Solapur | 1000 | 3500 | 2250 | 1000 | 3500 | 2250 | 200 | 4075 | 1500 | - | - |

(Source: #Agriwatch,*Agmarknet)

Onion Arrivals in Major Markets:

| Arrivals in Qtls | Ahmadabad | Pune | Mumbai | Delhi | Indore | Bangalore | Ahmednagar | Solapur |
|------------------|-----------|-------|--------|-------|--------|-----------|------------|---------|
| 19th Nov * | 11529 | 15000 | 16500 | 12500 | 50000 | 32500 | 30000 | 37000 |
| 18th Nov * | 11393 | 15000 | 18750 | 10000 | - | 32500 | 15000 | 47000 |
| 18th Nov # | 11393 | 10090 | 9850 | 10896 | 39200 | 32910 | - | 39440 |

(Source: *Agriwatch, # Agmarknet)

Disclaimer

The information contained in this document has been compiled by Agriwatch from sources believed to be reliable, such as NHB, Agmarknet, etc. and directly from traders in mandis. However, users of this data are requested to use the information with due caution and crosscheck with other sources. This document is not, and should not be construed as an offer to sell or buy any commodities. This document may not be reproduced, distributed or published without the express consent of SFAC



