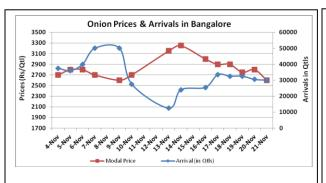
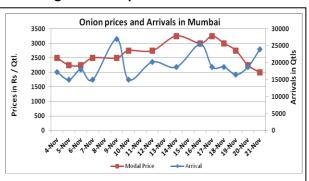
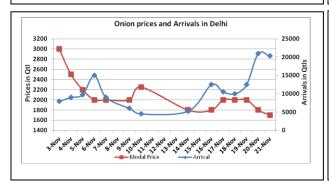
### **Onion Fundamentals:**

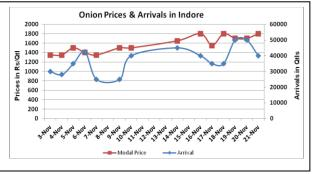
- In Lasalgaon market modal prices are trading at Rs 2270/ quintal compared to last week price of Rs 2380/ quintal. In coming weeks prices are expected to fall down further and expected to trade between 1800- Rs 2000/ quintal because of peak arrival of kharif crop from producing regions.
- In Delhi, fresh crop is arriving in market from Maharashtra, Rajasthan, Gujarat and M.P. Maximum prices are fetched by Maharashtra, M.P and Rajasthan premium quality onion between Rs 2200-Rs 2500/ quintal.
- Arrivals are expected to increase in coming days as farmers will harvest their crop full fledge as festival season is over.
- In Karnataka, Rabi sowing has started and targeted area is 20475 hectares. As on 16.11.2015 approximately 2750 hectares of area is sown compared to last year area of 4712 hectares during same time.

## Onion wholesale Prices & Arrivals in Producing & Consumption Centers









(Source: AGRIWATCH)

Note: The above graph is made on data collected by Agriwatch through private sources because Agmarknet data are not consistent and lots of gaps in reporting.

### Onion Prices & Arrivals in Major Mandis as on 21. Nov. 2015

Mandis	Nashik	Lasalgaon	Pimpalgaon	Niphad	Pune	Indore	Delhi	Bangalore
Price (Rs/Qtl)	1700-2000	Closed	Closed	780-1680	Closed	1000-2600	1500-2000	2000-3200
Arrivals (Qtl)	200	Closed	Closed	360	Closed	40000	20300	30000

### Onion Prices & Arrivals in Major Mandis as on 20.Nov.2015

Mandis	Nashik	Lasalgaon	Pimpalgaon	Niphad	Pune	Indore	Delhi	Bangalore
Price (Rs/Qtl)	1700-2200	2000-2600	1500-2900	Closed	500-5000	1000-2400	1500-2500	2000-3600
Arrivals (Qtl)	300	16000	22500	Closed	26250	50000	21000	30500





# **Market Intelligence System**

# Daily Onion Report 23 Nov, 2015

(Source: AGRIWATCH)

**Wholesale and Retail Prices in Major Markets:** 

Wholesale and recall thees in major markets.												
Wholesale Prices								Retail Prices				
Prices in Rs/Quintal	21.Nov.2015#			20.Nov.2015#			Agmarknet 20 <sup>th</sup> Nov.2015*			Consumer Affairs 20 <sup>th</sup> Nov.	Consumer Affairs 20 <sup>th</sup> Nov.	
Market	Min.	Max.	Modal	Min.	Max.	Modal	Min.	Max.	Modal	Modal	Madel Dries	
Market	Price	Price	Price	Price	Price	Price	Price	Price	Price	Price	Modal Price	
Delhi	1500	2000	1700	1500	2500	1800	750	2750	2000	1750	4300	
Lasalgaon	Closed	Closed	Closed	2000	2600	2300	1500	3200	1900	-	-	
Pimpalgaon	Closed	Closed	Closed	1500	2900	2400	500	2881	1901	-	-	
Pune	Closed	Closed	Closed	500	5000	2750	700	2500	2000	-	-	
Mumbai	1500	2500	2000	1500	3000	2250	2100	3300	2600	2800	3600	
Indore	Closed	Closed	Closed	NR	NR	NR	250	1875	1250	2000	2200	
Bangalore	2000	3200	2600	2000	3600	2800	1600	3200	2400	4500	5000	
Ahmednagar	1000	2500	1750	800	3000	1900	-	-	-	-	-	
Solapur	500	2000	1250	1000	2000	2000	200	3675	1400	-	-	

(Source: #Agriwatch,\*Agmarknet)

### **Onion Arrivals in Major Markets:**

Arrivals in Qtls	Ahmadabad	Pune	Mumbai	Delhi	Indore	Bangalore	Ahmednagar	Solapur
21th Nov *	10474	Closed	24000	20300	Closed	30000	35000	58000
20th Nov *	11335	26250	18750	21000	NR	30500	30000	35000
20th Nov #	11335	13270	11800	12785	29875	30830	-	2150

(Source: \*Agriwatch, # Agmarknet)

#### Disclaime

The information contained in this document has been compiled by Agriwatch from sources believed to be reliable, such as NHB, Agmarknet, etc. and directly from traders in mandis. However, users of this data are requested to use the information with due caution and crosscheck with other sources. This document is not, and should not be construed as an offer to sell or buy any commodities. This document may not be reproduced, distributed or published without the express consent of SFAC



