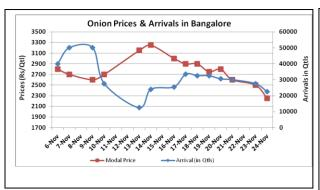
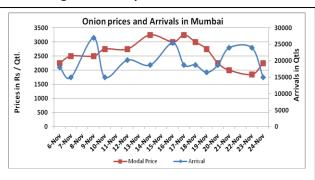
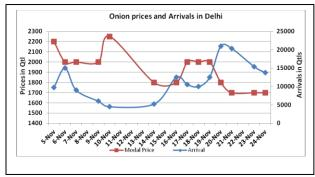
Onion Fundamentals:

- In Lasalgaon market modal prices are trading at Rs 2270/ quintal compared to last week price of Rs 2380/ quintal. In coming weeks prices are expected to fall down further and expected to trade between 1800- Rs 2000/ quintal because of peak arrival of kharif crop from producing regions.
- In Delhi, fresh crop is arriving in market from Maharashtra, Rajasthan, Gujarat and M.P. Maximum prices are fetched by Maharashtra, M.P and Rajasthan premium quality onion between Rs 2200-Rs 2500/ quintal.
- In Karnataka, Rabi sowing has started and targeted area is 20475 hectares. As on 16.11.2015 approximately 2750 hectares of area is sown compared to last year area of 4712 hectares during same time.
- Across the country, prices of onion are continuously coming down because of increase in arrival of kharif crop.

Onion wholesale Prices & Arrivals in Producing & Consumption Centers









(Source: AGRIWATCH)

Note: The above graph is made on data collected by Agriwatch through private sources because Agmarknet data are not consistent and lots of gaps in reporting.

Onion Prices & Arrivals in Major Mandis as on 24.Nov.2015

Mandis	Nashik	Lasalgaon	Pimpalgaon	Niphad	Pune	Indore	Delhi	Bangalore
Price (Rs/Qtl)	1700-2000	2000-2800	1500-2600	1200-2000	500-5000	1000-1800	1500-2000	1500-3000
Arrivals (Qtl)	250	16000	17500	400	9000	40000	13750	22500

Onion Prices & Arrivals in Major Mandis as on 23.Nov.2015

Mandis	Nashik	Lasalgaon	Pimpalgaon	Niphad	Pune	Indore	Delhi	Bangalore
Price (Rs/Qtl)	1700-2000	2000-2700	1500-2400	700-1800	300-4800	1000-2000	1500-2000	2000-3000
Arrivals (Qtl)	300	15000	31250	600	41250	50000	15400	27500

(Source: AGRIWATCH)





Market Intelligence System

Wholesale and Retail Prices in Major Markets:

Wholesale Prices									Retail Prices			
Prices in Rs/Quintal	24.Nov.2015#			23.Nov.2015#			Agmarknet 23 st Nov.2015*			Consumer Affairs 24 rd Nov.	Consumer Affairs 24 rd Nov.	
D.A. oul. o.t.	Min.	Max.	Modal	Min.	Max.	Modal	Min.	Max.	Modal	Modal		
Market	Price	Price	Price	Price	Price	Price	Price	Price	Price	Price	Modal Price	
Delhi	1500	2000	1700	1500	2000	1700	625	2375	1775	1500	4000	
Lasalgaon	2000	2800	2400	2000	2700	2350	1500	2920	1900	-	-	
Pimpalgaon	1500	2600	2300	1500	2400	2200	-	-	-	-	-	
Pune	500	5000	2750	300	4800	2550	800	2500	2200	-	-	
Mumbai	1500	3000	2250	1500	2200	1850	1800	2900	2300	2450	3800	
Indore	1000	1800	1400	1000	2000	1500	250	1750	1250	1750	2000	
Bangalore	1500	3000	2250	2000	3000	2500	1600	3000	2300	NR	NR	
Ahmednagar	1000	2500	1750	1000	2500	1750	-	-	-	-	-	
Solapur	500	3000	1750	500	3200	1850	100	3700	1300	-	-	

(Source: #Agriwatch,*Agmarknet)

Onion Arrivals in Major Markets:

Arrivals in Qtls	Ahmadabad	Pune	Mumbai	Delhi	Indore	Bangalore	Ahmednagar	Solapur
24rd Nov *	4775	9000	15000	13750	40000	22500	20000	25000
23st Nov *	8593	41250	24000	15400	50000	27500	20000	25000
23st Nov #	8593	8440	21500	4323	36125	27560	-	17700

(Source: *Agriwatch, # Agmarknet)

Disclaimer

The information contained in this document has been compiled by Agriwatch from sources believed to be reliable, such as NHB, Agmarknet, etc. and directly from traders in mandis. However, users of this data are requested to use the information with due caution and crosscheck with other sources. This document is not, and should not be construed as an offer to sell or buy any commodities. This document may not be reproduced, distributed or published without the express consent of SFAC



