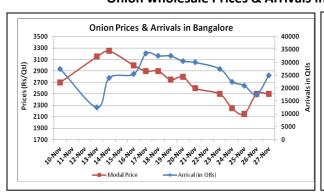
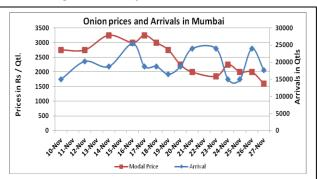
Onion Fundamentals:

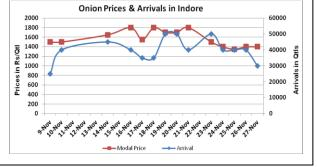
- Lower arrivals were reported in Maharashtra from last 3-4 days due to continuous rains which has affected the supply.
- In Lasalgaon market, prices are trading at Rs 2330/ quintal compared to last year price of Rs 1440/ quintal. Arrivals have also increased and expected to continue with similar pace.
- In Delhi, modal onion prices are trading at Rs 1800/ quintal compared to last year prices of Rs 1440/ quintal during same time.
- In Delhi, arrivals have increased after a gap of one week and crop is mainly arriving in market from Rajasthan, Gujarat, Maharashtra, Karnataka and A.P.

Onion wholesale Prices & Arrivals in Producing & Consumption Centers









(Source: AGRIWATCH)

Note: The above graph is made on data collected by Agriwatch through private sources because Agmarknet data are not consistent and lots of gaps in reporting.

Onion Prices & Arrivals in Major Mandis as on 27.Nov.2015

Mandis	Nashik	Lasalgaon	Pimpalgaon	Niphad	Pune	Indore	Delhi	Bangalore
Price (Rs/Qtl)	1500-2000	1200-1900	1500-2000	Closed	1500-2800	1000-1800	1200-1800	2000-3000
Arrivals (Qtl)	600	28000	32500	Closed	22500	30000	13300	25000

Onion Prices & Arrivals in Major Mandis as on 26.Nov.2015

Mandis	Nashik	Lasalgaon	Pimpalgaon	Niphad	Pune	Indore	Delhi	Bangalore
Price (Rs/Qtl)	1400-1900	1200-2000	1500-2300	900-2100	1500-2800	1000-1800	1500-2000	2000-3000
Arrivals (Qtl)	400	22000	30000	688	13500	40000	11500	17500

(Source: AGRIWATCH)

Wholesale and Retail Prices in Major Markets:





Market Intelligence System

Daily Onion Report 28 Nov, 2015

Wholesale Prices									Retail Prices		
Prices in Rs/Quintal	27.Nov.2015#			26.Nov.2015#			Agmarknet 26 th Nov.2015*			Consumer Affairs 27 th Nov.	Consumer Affairs 27 th Nov.
Market	Min. Price	Max. Price	Modal Price	Min. Price	Max. Price	Modal Price	Min. Price	Max. Price	Modal Price	Modal Price	Modal Price
Delhi	1200	1800	1600	1500	2000	1800	625	2250	1754	1438	3600
Lasalgaon	1200	1900	1550	1200	2000	1600	1400	2901	1850	-	-
Pimpalgaon	1500	2000	1900	1500	2300	1900	500	2405	1751	-	-
Pune	1500	2800	2150	1500	2800	2150	800	2700	2300	-	-
Mumbai	1000	2200	1600	1500	2500	2000	1700	2800	2200	2450	4000
Indore	1000	1800	1400	1000	1800	1400	250	2000	1375	1750	2000
Bangalore	2000	3000	2500	2000	3000	2500	1600	2800	2200	4400	5000
Ahmednagar	1000	2500	1750	1000	2500	1750	-	-	-	-	-
Solapur	700	2700	1700	500	3000	1750	200	3125	1250	-	-

(Source: #Agriwatch,*Agmarknet)

Onion Arrivals in Major Markets:

Arrivals in Qtls	ls in Qtls Ahmadabad		Mumbai	Delhi	Indore	Bangalore	Ahmednagar	Solapur	
27th Nov *	7892	22500	17700	13300	30000	25000	20000	35000	
26th Nov *	6587	13500	24000	11500	40000	17500	20000	35000	
25th Nov #	6587	11240	12450	10905	16075	18340	-	36770	

(Source: *Agriwatch, # Agmarknet)

Disclaime

The information contained in this document has been compiled by Agriwatch from sources believed to be reliable, such as NHB, Agmarknet, etc. and directly from traders in mandis. However, users of this data are requested to use the information with due caution and crosscheck with other sources. This document is not, and should not be construed as an offer to sell or buy any commodities. This document may not be reproduced, distributed or published without the express consent of SFAC



